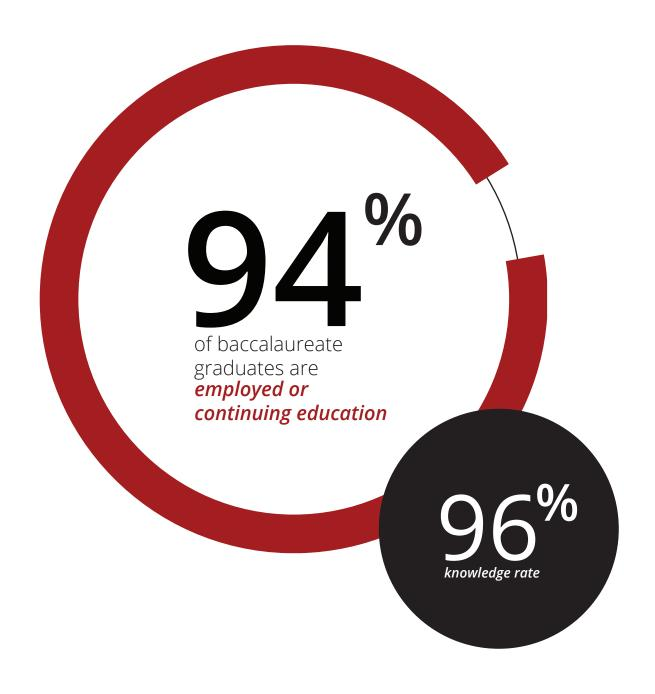
2018 - 2019

FIRST DESTINATION STUDY

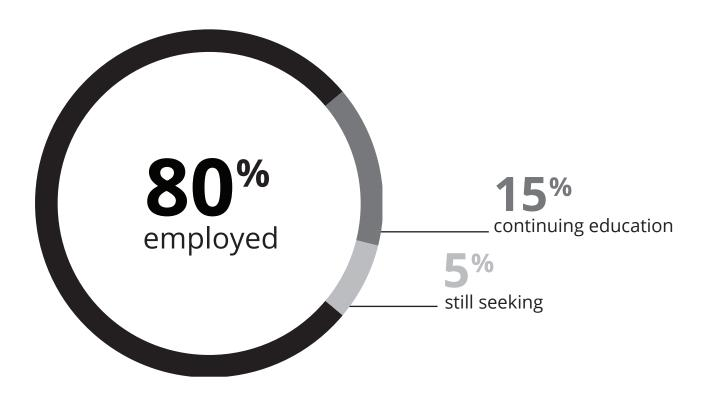




JEAN BERRY-Administrative Support KRYSTLE DORSEY-Assistant Director KIM DUNN-Assistant Director KEN HARDING-Director of Employer Testing LISA HINTHORN-Administrative Support DAWN KOELTZOW-Director, Springer Center for Internships DAVE KOKANDY-Assistant Director

DAVE KOKANDY-Assistant Director CARMEN KREMITZKI-Assistant Director TESS MARCORDES-Graduate Assistant KRISTINA MONTELONGO-Assistant Director
JANET PESEK-Administrative Support
SARAH PETERS-Administrative Support
BROOKE POLING-Graduate Assistant
KIRSTEN RINGEL-Administrative Support
DAVID SCHWARTZ-Associate Director,
Springer Center for Internships
RICK SMITH, PH.D.-Senior Director of Employer Services
ASHLEY TOTTEN-Administrative Support
KENDALL WELCH-Graphic Designer

2018 - 2019 BACCALAUREATE GRADUATES FIRST DESTINATION STUDY EXECUTIVE SUMMARY



baccalaureate graduates knowledge of 921

participated in experiential activities

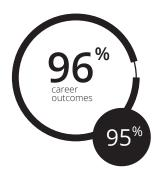
96% used the services of Smith Career Center

526 EMPLOYERS hired our '18 -'19 baccalaureate graduates

across 31 states



2018 - 2019 BACCALAUREATE GRADUATES



87% 9% 4%

The 2018-2019 recruiting year was a strong year for Foster College of Business graduates, with a career outcomes rate exceeding five- and ten-year average rates, and the 2017-2018 outcomes rate. Graduates reported accepting employment offers to work at 123 different organizations. Nine undergraduate majors reached a career outcomes rate of 100%. Organizations employing 2 or more graduates were: Baker Tilly Virchow Krause, LLP, C.H. Robinson, Caterpillar Inc., Deloitte, HNI | HON | Allsteel, Liberty Mutual Insurance, Mounce Automotive, Pekin Insurance, RSM, and Target Corporation.

\$29,120 - \$80,000 salary offers range **38%** salaries reported

FOSTER COLLEGE OF BUSINESS



82% 10% 8%

The 2018-2019 career outcomes rate of 92% for the Slane College of Communications & Fine Arts exceeded both five- and tenyear average rates and was up 7% from the previous year. 22 undergraduate majors reached a career outcomes rate of 100%. Data was gathered from 96% of the undergraduate class and collectively baccalaureate graduates are employed at 112 different organizations. Notable employers include: Blick Art Materials; Chicago Blackhawks; Entercom (formerly CBS Radio); Enterprise Rent-A-Car; Maui Jim, Inc.,; S.C. Johnson & Son, Inc.; and The Walt Disney Company.

\$15,720 - \$68,000 salary offers range 19% salaries reported SLANE
COLLEGE OF
COMMUNICATIONS
& FINE ARTS

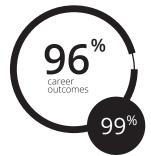


76% 19% 5%

207 students graduated from the College of Education and Health Sciences. Data was obtained from 197 of them. Of those who responded, 95% (187) are either employed or continuing education. Graduates are employed at 107 different organizations. Of the employed respondents, top employers include: Advocate Christ Medical Center, Barnes Jewish Hospital, Maui Jim Inc., Peoria Public School, OSF, Unity Point, and Walgreen's. Of the 37 graduates continuing their education, 25 are pursuing programs in Dietetics, Medical School, or Physical Therapy. Top schools attending include: Bradley University, Eastern Illinois University, Northwestern University Feinberg School of Medicine, and the University of Wisconsin-Green Bay.

\$24,000 - \$66,560 salary offers range 39% salaries reported

COLLEGE OF EDUCATION & HEALTH SCIENCES



89%

Data was gathered from 99% of the undergraduate class (200 graduates, 197 responded); 88% (179) are employed. Engineering graduates are employed at 109 different organizations in 19 states. Notable employers include Caterpillar Inc. (12), Deere & Company (9), as well as 4 each with CNH Industrial, Graycor, HNI | HON | AllSteel, Honda R&D, Illinois Department of Transportation, Milwaukee Tool, Precision Planting, and Strand Associates, Inc.

Graduate School was the destination of choice for 8% (15) of the

class -- up from 4% in 2017-18.

\$40,000 - \$109,000 salary offers range 60% salaries reported

8% 4%

CATERPILLAR COLLEGE OF ENGINEERING & TECHNOLOGY



65% 27% 7%

Of the 210 LAS graduates, 94% responded to the survey (up 1% from 2017-2018). Graduates continuing their education, 27% (up 1% from 2017-2018), will do so at 34 schools. Notable areas of study include Medical-related (15), Psychology-related (11), Law-related (7), Social Work (5), English (4), Business Related (2), Education Related (2), Mathematics (2), Chemistry related (1), and the Biological Sciences (1). Sixty-five percent of graduates (down 1% from 2017-2018) indicated they are employed. Many of the employed graduates plan to remain in Illinois (72%); while 28% are headed to other locations including 13 states, Puerto Rico, and 2 countries including China and Chile.

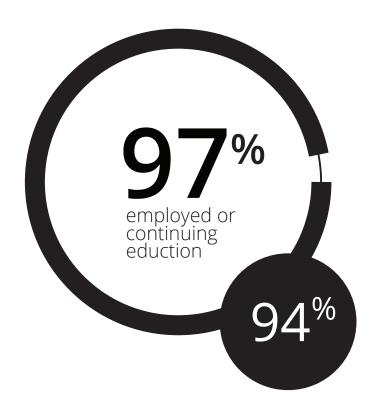
\$12,000 - \$96,000 salary offers range 19% salaries reported

COLLEGE OF LIBERAL ARTS & SCIENCES

- O Career Outcome Rate
- Knowledge Rate
- Employed
- Continuing Education
- Still Seeking

2018 - 2019

MASTERS & DOCTORAL GRADUATES



95% 2%3%

Graduates with data. Due to rounding, the % Career Outcomes does not always equal 100%

\$25,000 - \$100,000 salary offers range

GRADUATE SCHOOL

170 EMPLOYERS
hired our '18 - '19
masters & doctoral
graduates





• Knowledge Rate

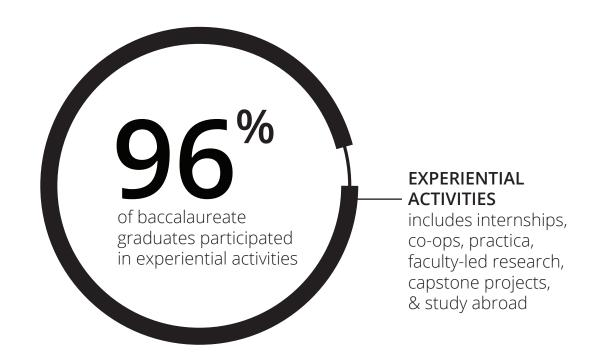
• Employed or Continuing Education

■ Employed

■ Continuing Education

■ Still Seeking

2018 - 2019 BACCALAUREATE GRADUATES **EXPERIENTIAL ACTIVITIES SUMMARY**



BY COLLEGE

experiential



COLLEGE OF EDUCATION &

HEALTH SCIENCES

TABLE OF CONTENTS

EXECUTIVE SUMMARY	2
BACCALAUREATE DEGREE CAREER OUTCOMES 2018-2019	3
BACCALAUREATE DEGREE CAREER OUTCOMES 2010-2019	4
BACCALAUREATE AVERAGE RATES BY COLLEGE	4
BACCALAUREATE CAREER OUTCOMES BY MAJOR	5
Business	5
Communications & Fine Arts	6
Education & Health Sciences	8
Engineering & Technology	9
Liberal Arts & Sciences	10
GRADUATE SCHOOL CAREER OUTCOMES 2018-2019	12
GRADUATE SCHOOL CAREER OUTCOMES 2010-2019	12
GRADUATE SCHOOL CAREER OUTCOMES BY MAJOR 2018-2019	13
SALARY OFFERS 2018-2019	15
Business	15
Communications & Fine Arts	16
Education & Health Sciences	18
Engineering & Technology	19
Liberal Arts & Sciences	20
Graduate School	22
EMPLOYMENT HIGHLIGHTS OF BACCALAUREATE GRADUATES	24
TOP EMPLOYERS OF 2018-2019	25
Baccalaureate Degree Recipients	25
Graduate Degree Recipients	25
TOP EMPLOYERS BY COLLEGE and GRADUATE SCHOOL	26
EMPLOYERS OF ALL BACCALAUREATE AND GRADUATE SCHOOL GRADUATES	28
REGISTERED INTERNSHIPS OF BACCALAUREATE GRADUATES	33
EMPLOYERS OF BACCALAUREATE GRADUATE REGISTERED INTERNS	33
REGISTERED INTERNSHIPS TOP EMPLOYERS BY COLLEGE	35
EMPLOYERS RECRUITING ON CAMPUS 2018-2019	36
COLLEGES AND UNIVERSITIES OF ALL GRADUATES CONTINUING EDUCATION	47

EXECUTIVE SUMMARY

Scope and Methodology

This report includes data about the August 2018, December 2018, and May 2019 Bradley University baccalaureate and graduate degree recipients. The study utilizes data from 96% of all baccalaureate degree recipients and 94% of all advanced degree recipients. Data was collected from students via graduation fair surveys, online surveys, telephone and email solicitations, alumni records, social media research, and input from faculty, staff, and employers. Data collection began in August 2018 and concluded in December 2019.

Career Outcomes and Knowledge Rate

The Bradley University career outcomes rate for the 2018-2019 baccalaureate graduating class is 94%. This is comparable to both our five (93%) and ten year (92%) and 1% higher than our 2017-2018 career outcomes rate of 93%. The career outcomes rate is calculated by dividing the number of students who are employed or continuing their education by the total number of students about whom we have information. We successfully contacted, surveyed, and/or researched 921 of our baccalaureate graduates which resulted in a 96% knowledge rate. The term "knowledge rate" defines the percentage of graduates for whom we have reasonable and verifiable information concerning the graduates' post-graduation career activities. Our knowledge rate is considerably higher than the national recommended minimum knowledge rate of 65%.

Experiential Activities and Registered Internships

The Bradley University experiential activities rate for the 2018-2019 baccalaureate graduating class is 97%. This was calculated by tracking students' participation in opportunities such as: internships, co-ops, practica, faculty-led research, capstone projects and study abroad. For experiential learning, registered internships play a significant part. Of the 961 graduates, 24% had a *registered* internship or practicum. Baccalaureate graduates conducted *registered* internships with 181 different employers. The focus on *registered* internships is a strategic initiative of the Smith Career Center. *Reported* internships were also conducted by baccalaureate graduates.

Employers

Baccalaureate degree graduates were employed with 526 different employers in 31 states and 6 countries. The diversity found within this group is a benefit for our students. Employers with a strong recruiting presence on campus include: Auto-Owners Insurance, Caterpillar Inc., COUNTRY Financial, Deere & Company, Enterprise Rent-A-Car Company, Fastenal, HNI | HON | Allsteel, Milwaukee Tool, OSF HealthCare System, Peace Corps, Produce Pro Software, RLI Corporation, State Farm Insurance, Strand Associates, Inc., Target Corporation, U.S. Marine Corps, and WCIC.

Smith Career Center

96% of baccalaureate graduates used the services of the Smith Career Center while attending Bradley University. In 2018-2019 we provided 45 workshops for ALL students and 139 presentations to classes or groups. 3,423 students utilized the services of the Smith Career Center. Smith Career Center staff provided 4,307 one-on-one appointments. We remained a top source of job leads for accepted positions when students utilized resources such as internships, job fairs, and Bradley netWORK.

Standards and Protocols

The terminology, standards, and protocols of the National Association of Colleges and Employers (NACE) are utilized throughout this study. NACE is the preeminent national organization focused on the employment of the college educated. In addition to these standards, the data collection, analysis and reporting of the Smith Career Center First Destination Study was internally audited in 2016.

Smith Career Center careers@bradley.edu (309) 677-2510

BACCALAUREATE DEGREE CAREER OUTCOMES 2018-2019

College	Graduates	# With Data	Knowledge Rate	Employed	Continuing Education	With Career Outcomes
Foster College of Business	184	175	95%	87%	9%	96%
Slane College of Communications & Fine Arts	160	154	96%	82%	10%	92%
College of Education & Health Sciences	207	197	95%	76%	19%	95%
Caterpillar College of Engineering & Technology	200	197	99%	88%	8%	96%
College of Liberal Arts & Sciences	210	198	94%	65%	27%	93%
ALL Baccalaureate Degrees	961	921	96%	80%	15%	94%

Graduates = total number of graduates in the college

With Data = the number of graduates about whom we have data

Knowledge Rate = the percentage of the graduates for whom we have career outcomes information

Employed = employed, military service, service organization, artistic pursuits, performing arts auditions, fellowship, or own venture

Continuing Education = enrolled in graduate programs, professional school, specialized training programs, teacher certification, or second Bachelor's degree **Career Outcomes** = the sum of % Employed and % Continuing Education

(Due to rounding, the % Career Outcomes does not always equal the sum of % Employed and % Continuing Education)

BACCALAUREATE DEGREE CAREER OUTCOMES 2010-2019

College	2009-10	2010-11	2011-12	2012-13	2013-14	2014-15	2015-16	2016-17	2017-18	2018-19
Foster College of Business	91%	94%	96%	95%	92%	92%	94%	92%	95%	96%
Slane College of Communications & Fine Arts	77%	81%	88%	88%	92%	90%	92%	84%	85%	92%
College of Education & Health Sciences	90%	93%	97%	90%	98%	95%	93%	93%	96%	95%
Caterpillar College of Engineering & Technology	94%	96%	98%	96%	95%	93%	93%	96%	97%	96%
College of Liberal Arts & Sciences	86%	91%	95%	91%	88%	88%	91%	92%	92%	93%
ALL Baccalaureate Degrees	88%	91%	95%	92%	93%	92%	93%	92%	93%	94%

BACCALAUREATE AVERAGE RATES BY COLLEGE

College	Five Year Average 2015-2019	Ten Year Average 2010-2019
Foster College of Business	94%	94%
Slane College of Communications & Fine Arts	89%	87%
College of Education & Health Sciences	94%	94%
Caterpillar College of Engineering & Technology	96%	96%
College of Liberal Arts & Sciences	91%	91%
ALL Baccalaureate Degrees	93%	92%

Foster College of Business	Graduates	# With Data	Knowledge Rate	Employed	Continuing Education	With Career Outcomes
Accounting	20	19	95%	74%	21%	95%
Accounting 3/2	23	22	96%	91%	5%	95%
Actuarial Science - Business	4	4	100%	75%	25%	100%
Business-Economics	2	2	100%	100%	0%	100%
Entrepreneurship	6	6	100%	100%	0%	100%
Finance	25	24	96%	88%	8%	96%
International Business	12	11	92%	70%	20%	90%
Management and Leadership	25	23	92%	82%	14%	95%
Management and Leadership Business Law	1	1	100%	100%	0%	100%
Management and Leadership Human Resource Management	7	7	100%	86%	14%	100%
Management and Leadership Legal Studies	2	2	100%	50%	50%	100%
Management Information Systems	7	7	100%	86%	14%	100%
Management Information Systems Cybersecurity	1	0	0%	0%	0%	0%
Marketing	19	18	95%	94%	0%	94%
Marketing Global Supply Chain Management	11	11	100%	100%	0%	100%
Marketing Professional Selling	7	6	86%	100%	0%	100%
Marketing Social Media Marketing	12	12	100%	92%	0%	92%
Total	184					

Slane College of Communications & Fine Arts	Graduates	# With Data	Knowledge Rate	Employed	Continuing Education	With Career Outcomes
Animation & Game Design	2	2	100%	100%	0%	100%
Art Education K-12	1	1	100%	0%	0%	0%
Art History	1	1	100%	100%	0%	100%
BFA in Studio Art Drawing	1	1	100%	100%	0%	100%
BFA in Studio Art Graphic Design	1	1	100%	100%	0%	100%
BFA in Studio Art Painting	1	1	100%	100%	0%	100%
BFA in Studio Art Photography	2	2	100%	100%	0%	100%
Communication Advertising	12	12	100%	92%	0%	92%
Communication Journalism	1	1	100%	100%	0%	100%
Communication Organizational Communication	11	10	91%	90%	10%	100%
Communication Public Relations	21	21	100%	86%	14%	100%
Communication Sports Communication	25	24	96%	83%	17%	100%
Communication Television Arts	17	16	94%	94%	0%	94%
General Studies Communication and Fine Arts	1	1	100%	100%	0%	100%
Interactive Media	5	5	100%	80%	0%	80%
Interactive Media Animation	11	11	100%	82%	0%	82%
Interactive Media Animation and Visual Effects	2	2	100%	100%	0%	100%
Interactive Media Game Design	6	5	83%	20%	0%	20%
Interactive Media Web and Application Design	1	1	100%	100%	0%	100%
Music	5	5	100%	80%	20%	100%
Music Business	7	7	100%	71%	29%	100%
Music Education Vocal	1	1	100%	100%	0%	100%
Music Performance Band/Orch Inst	2	2	100%	50%	50%	100%
Studio Art Ceramics	1	1	100%	0%	100%	100%
Studio Art Drawing	3	2	67%	50%	50%	100%
Studio Art Graphic Design	11	10	91%	80%	10%	90%

Slane College of Communications & Fine Arts	Graduates	# With Data	Knowledge Rate	Employed	Continuing Education	With Career Outcomes
Studio Art Painting	2	2	100%	50%	0%	50%
Studio Art Photography	1	1	100%	0%	0%	0%
Theatre Arts	2	2	100%	100%	0%	100%
Theatre Arts Performance	1	1	100%	100%	0%	100%
Theatre Arts Production	2	2	100%	100%	0%	100%
Total	160					

College of Education & Health Sciences	Graduates	# With Data	Knowledge Rate	Employed	Continuing Education	With Career Outcomes
Community Wellness	15	13	87%	54%	23%	77%
Early Childhood Education ESL Endorsement	11	10	91%	80%	10%	90%
Elementary Education ESL Endorsement	22	22	100%	91%	5%	95%
Family & Consumer Sciences	5	5	100%	80%	0%	80%
FCS Dietetics	11	11	100%	18%	82%	100%
FCS Hospitality Leadership	12	12	100%	92%	8%	100%
FCS Retail Merchandising	2	2	100%	100%	0%	100%
Health Science	37	37	100%	34%	63%	97%
Learning Behavior Specialist I ESL Endorsement	7	7	100%	100%	0%	100%
Learning Behavior Specialist I Special Education	1	1	100%	100%	0%	100%
Middle School Education English/Language Arts	1	1	100%	100%	0%	100%
Middle School Education Mathematics	1	1	100%	100%	0%	100%
Nursing	68	68	100%	97%	0%	97%
Nursing Accelerated	13	6	46%	100%	0%	100%
Nursing RN	1	1	100%	100%	0%	100%
Total	207					

Caterpillar College of Engineering & Technology	Graduates	# With Data	Knowledge Rate	Employed	Continuing Education	With Career Outcomes
Civil Engineering	41	39	95%	84%	8%	92%
Construction	22	22	100%	95%	5%	100%
Electrical Engineering	19	19	100%	95%	0%	95%
Electrical Engineering Computer Option	15	15	100%	73%	20%	93%
Industrial Engineering	19	19	100%	84%	5%	89%
Manufacturing Engineering	3	3	100%	100%	0%	100%
Manufacturing Engineering Lean Manufacturing	11	11	100%	100%	0%	100%
Manufacturing Engr Technology	6	5	83%	100%	0%	100%
Mechanical Engineering	54	54	100%	93%	6%	98%
Mechanical Engineering Bio-Medical Engineering	9	9	100%	67%	33%	100%
Mechanical Engineering Energy	1	1	100%	0%	100%	100%
Total	200					

College of Liberal Arts & Sciences	Graduates	# With Data	Knowledge Rate	Employed	Continuing Education	With Career Outcomes
Actuarial Science-Mathematics	3	3	100%	100%	0%	100%
Biochemistry	4	4	100%	75%	25%	100%
Biology	13	13	100%	33%	67%	100%
Biology Cell & Molecular-Preprofession	2	2	100%	0%	100%	100%
Biology Education (9-12)	1	1	100%	100%	0%	100%
Biomedical Science	1	1	100%	100%	0%	100%
BS/MS Chemistry 4/1	1	1	100%	0%	100%	100%
Chemistry	1	1	100%	0%	100%	100%
Chemistry Education (9-12)	1	1	100%	100%	0%	100%
Chemistry Preprofessional	4	4	100%	75%	25%	100%
Computer Information Systems	10	7	70%	100%	0%	100%
Computer Information Systems Computer Game Technology	4	4	100%	100%	0%	100%
Computer Science	12	10	83%	90%	0%	90%
Computer Science Computer Game Technology	7	7	100%	71%	0%	71%
Computer Science Data Science	1	1	100%	100%	0%	100%
Computer Science Mobile Computing	1	1	100%	100%	0%	100%
Computer Science Software/ Web & Comp Security	8	7	88%	100%	0%	100%
Criminal Justice Studies	6	6	100%	83%	0%	83%
Criminology	4	4	100%	50%	25%	75%
English	2	1	50%	100%	0%	100%
English Creative Writing	9	9	100%	44%	33%	78%
English Education (9-12)	7	7	100%	100%	0%	100%
English Professional Writing	2	2	100%	0%	100%	100%
Environmental Science Biology	2	2	100%	100%	0%	100%
Environmental Science Chemistry	1	1	100%	100%	0%	100%
Foreign Language Spanish	1	1	100%	100%	0%	100%

College of Liberal Arts & Sciences	Graduates	# With Data	Knowledge Rate	Employed	Continuing Education	With Career Outcomes
Hist/Social Studies Ed (9-12)	5	5	100%	60%	0%	60%
History	6	4	67%	75%	0%	75%
Interdisciplinary Major Prog	1	1	100%	100%	0%	100%
International Studies	4	4	100%	100%	0%	100%
LAS-Economics	4	4	100%	50%	50%	100%
Mathematics	4	4	100%	50%	50%	100%
Medical Laboratory Science	2	2	100%	100%	0%	100%
Philosophy	1	1	100%	100%	0%	100%
Physics	1	1	100%	100%	0%	100%
Political Science	13	10	77%	33%	44%	78%
Psychology	40	40	100%	43%	54%	97%
Religious Studies	1	1	100%	100%	0%	100%
Social Work	15	15	100%	67%	33%	100%
Sociology	3	3	100%	67%	0%	67%
World Languages & Cultures Spanish	2	2	100%	50%	50%	100%
Total	210					

GRADUATE SCHOOL CAREER OUTCOMES 2018-2019

	Graduates	# With Data	Knowledge Rate	Employed	Continuing Education	With Career Outcomes
Foster College of Business	46	44	96%	93%	0%	93%
Slane College of Communications & Fine Arts	6	4	67%	25%	75%	100%
College of Education & Health Sciences	142	132	93%	98%	1%	98%
Caterpillar College of Engineering & Technology	35	34	97%	100%	0%	100%
College of Liberal Arts & Sciences	23	22	96%	91%	0%	91%
Graduate School	252	236	94%	95%	2%	97%

GRADUATE SCHOOL CAREER OUTCOMES 2010-2019

	2009-10	2010-11	2011-12	2012-13	2013-14	2014-15	2015-16	2016-17	2017-18	2018-19
ALL Graduate Degrees	98%	92%	99%	95%	99%	99%	95%	98%	98%	97%

Graduates = total number of graduates in the college

With Data = the number of graduates about whom we have data

Knowledge Rate = the percentage of the graduates for whom we have career outcomes information

Employed = employed, military service, service organization, artistic pursuits, performing arts auditions, fellowship, or own venture

Continuing Education = enrolled in graduate programs, professional school, specialized training programs, teacher certification, or second Bachelor's degree **Career Outcomes** = the sum of % Employed and % Continuing Education

(Due to rounding, the % Career Outcomes does not always equal the sum of % Employed and % Continuing Education)

GRADUATE SCHOOL CAREER OUTCOMES BY MAJOR 2018-2019

Graduate School	Graduates	# With Data	Knowledge Rate	Employed	Continuing Education	With Career Outcomes
Accounting	3	3	100%	100%	0%	100%
Accounting 3/2	23	22	96%	91%	5%	95%
Biology	1	1	100%	100%	0%	100%
BS/MS Biology 4/1	1	1	100%	100%	0%	100%
BS/MS Chemistry 4/1	2	2	100%	50%	0%	50%
Business Administration	14	13	93%	100%	0%	100%
Business Administration Finance	3	3	100%	67%	0%	67%
Business Administration Management	3	3	100%	100%	0%	100%
Chemistry	1	1	100%	100%	0%	100%
Civil Engineering	11	11	100%	100%	0%	100%
Computer Information Systems	1	1	100%	100%	0%	100%
Computer Information Systems Intelligent Systems/Databases	1	1	100%	100%	0%	100%
Computer Information Systems Web Technologies & Systems	1	1	100%	100%	0%	100%
Computer Science	6	6	100%	100%	0%	100%
Computer Science Intelligent Systems/Databases	3	3	100%	67%	0%	67%
Computer Science Software Engineering	3	2	67%	100%	0%	100%
Computer Science Software/ Web & Comp Security	1	1	100%	100%	0%	100%
Computer Science Web Technologies & Systems	1	1	100%	100%	0%	100%
Counseling Clinical Mental Health	24	22	92%	100%	0%	100%
Counseling Professional School	13	12	92%	91%	0%	91%
Curriculum & Instruction	4	4	100%	100%	0%	100%
Doctor of Nursing Practice Family Nurse Practitioner	1	1	100%	100%	0%	100%
Doctor of Nursing Practice Leadership	6	6	100%	100%	0%	100%
Doctor of Physical Therapy	25	23	92%	96%	4%	100%
Electrical Engineering	3	3	100%	100%	0%	100%

GRADUATE SCHOOL CAREER OUTCOMES BY MAJOR 2018-2019

Graduate School	Graduates	# With Data	Knowledge Rate	Employed	Continuing Education	With Career Outcomes
English	1	1	100%	100%	0%	100%
Industrial Engineering	5	5	100%	100%	0%	100%
Leadership in Ed Admin	7	7	100%	100%	0%	100%
MA in Studio Art Ceramics	1	1	100%	0%	100%	100%
MA in Studio Art Painting	2	2	100%	0%	100%	100%
Manufacturing Engineering	6	5	83%	100%	0%	100%
Manufacturing Engineering Manufacturing Management	1	1	100%	100%	0%	100%
Mechanical Engineering	9	9	100%	100%	0%	100%
MFA in Studio Art Painting	2	1	50%	100%	0%	100%
MFA in Studio Art Printmaking	1	0	0%	0%	0%	0%
MS Nursing Administration	2	2	100%	100%	0%	100%
MSN Family Nurse Practitioner	45	41	91%	98%	0%	98%
Nonprofit Leadership	5	5	100%	100%	0%	100%
Nutrition and Wellness	10	9	90%	100%	0%	100%
Total	252					

Foster College of Business	# Employed	# Reporting Salary	% Reporting Salary	Low	High	Bradley Average	National Average
Accounting	20	4	20%	\$35,000	\$61,500	\$52,625	\$51,783
Accounting 3/2	23	7	30%	\$47,840	\$74,000	\$56,877	\$54,307
Actuarial Science - Business	4	2	50%	N/A	N/A	N/A	\$57,732
Business-Economics	2	1	50%	N/A	N/A	N/A	\$52,448
Entrepreneurship	6	1	17%	N/A	N/A	N/A	\$48,851
Finance	25	8	32%	\$29,120	\$70,000	\$48,955	\$55,138
International Business	12	2	17%	N/A	N/A	N/A	\$53,107
Management and Leadership	25	8	32%	\$34,500	\$80,000	\$53,283	\$52,149
Management and Leadership Business Law	1	0	0%	N/A	N/A	N/A	N/A
Management and Leadership Human Resource Management	7	3	43%	\$35,360	\$53,000	\$42,453	\$45,557
Management and Leadership Legal Studies	2	0	0%	N/A	N/A	N/A	N/A
Management Information Systems	7	2	29%	N/A	N/A	N/A	\$60,156
Management Information Systems Cybersecurity	1	0	0%	N/A	N/A	N/A	N/A
Marketing	19	6	32%	\$38,000	\$52,000	\$45,333	\$45,539
Marketing Global Supply Chain Management	11	4	36%	\$41,600	\$61,000	\$53,150	N/A
Marketing Professional Selling	7	3	43%	\$40,000	\$45,000	\$42,200	\$48,573
Marketing Social Media Marketing	12	5	42%	\$35,000	\$54,000	\$44,200	N/A
College	184	56	30%	\$29,120	\$80,000	\$49,966	N/A

Slane College of Communications & Fine Arts	# Employed	# Reporting Salary	% Reporting Salary	Low	High	Bradley Average	National Average
Animation & Game Design	2	1	50%	N/A	N/A	N/A	N/A
Art Education K-12	1	0	0%	N/A	N/A	N/A	\$41,076
Art History	1	0	0%	N/A	N/A	N/A	N/A
BFA in Studio Art Drawing	1	0	0%	N/A	N/A	N/A	\$35,369
BFA in Studio Art Graphic Design	1	1	100%	N/A	N/A	N/A	\$45,036
BFA in Studio Art Painting	1	0	0%	N/A	N/A	N/A	\$35,369
BFA in Studio Art Photography	2	0	0%	N/A	N/A	N/A	\$36,309
Communication Advertising	12	3	25%	\$30,000	\$50,000	\$40,533	\$39,916
Communication Journalism	1	0	0%	N/A	N/A	N/A	\$35,274
Communication Organizational Communication	11	4	36%	\$20,800	\$68,000	\$42,450	\$37,909
Communication Public Relations	21	6	29%	\$15,720	\$58,000	\$35,753	\$39,916
Communication Sports Communication	25	2	8%	N/A	N/A	N/A	N/A
Communication Television Arts	17	0	0%	N/A	N/A	N/A	\$42,574
General Studies Communication and Fine Arts	1	0	0%	N/A	N/A	N/A	\$39,775
Interactive Media	5	0	0%	N/A	N/A	N/A	N/A
Interactive Media Animation	11	0	0%	N/A	N/A	N/A	N/A
Interactive Media Animation and Visual Effects	2	0	0%	N/A	N/A	N/A	N/A
Interactive Media Game Design	6	0	0%	N/A	N/A	N/A	N/A
Interactive Media Web and Application Design	1	0	0%	N/A	N/A	N/A	N/A
Music	5	0	0%	N/A	N/A	N/A	\$36,468
Music Business	7	3	43%	\$21,600	\$40,000	\$28,853	\$33,830
Music Education Vocal	1	1	100%	N/A	N/A	N/A	\$41,076
Music Performance Band/Orch Inst	2	1	50%	N/A	N/A	N/A	\$36,468
Studio Art Ceramics	1	0	0%	N/A	N/A	N/A	\$35,369

Slane College of Communications & Fine Arts	# Employed	# Reporting Salary	% Reporting Salary	Low	High	Bradley Average	National Average
Studio Art Drawing	3	1	33%	N/A	N/A	N/A	\$35,369
Studio Art Graphic Design	11	0	0%	N/A	N/A	N/A	\$45,036
Studio Art Painting	2	0	0%	N/A	N/A	N/A	\$35,369
Studio Art Photography	1	0	0%	N/A	N/A	N/A	\$36,309
Theatre Arts	2	0	0%	N/A	N/A	N/A	\$29,739
Theatre Arts Performance	1	0	0%	N/A	N/A	N/A	\$29,739
Theatre Arts Production	2	1	50%	N/A	N/A	N/A	\$29,739
College	160	24	15%	\$15,720	\$68,000	\$36,659	N/A

College of Education & Health Sciences	# Employed	# Reporting Salary	% Reporting Salary	Low	High	Bradley Average	National Average
Community Wellness	15	2	13%	N/A	N/A	N/A	N/A
Early Childhood Education ESL Endorsement	11	2	18%	N/A	N/A	N/A	\$36,562
Elementary Education ESL Endorsement	22	6	27%	\$33,420	\$41,000	\$38,487	\$36,562
Family & Consumer Sciences	5	0	0%	N/A	N/A	N/A	\$33,235
FCS Dietetics	11	1	9%	N/A	N/A	N/A	\$33,887
FCS Hospitality Leadership	12	3	25%	\$24,000	\$30,000	\$26,667	\$39,784
FCS Retail Merchandising	2	2	100%	N/A	N/A	N/A	N/A
Health Science	37	4	11%	\$29,120	\$52,000	\$38,910	N/A
Learning Behavior Specialist I ESL Endorsement	7	2	29%	N/A	N/A	N/A	\$38,911
Learning Behavior Specialist I Special Education	1	0	0%	N/A	N/A	N/A	\$38,911
Middle School Education English/Language Arts	1	1	100%	N/A	N/A	N/A	\$36,562
Middle School Education Mathematics	1	0	0%	N/A	N/A	N/A	\$36,562
Nursing	68	33	49%	\$46,000	\$66,560	\$54,140	\$56,794
Nursing Accelerated	13	0	0%	N/A	N/A	N/A	\$56,794
Nursing RN	1	1	100%	N/A	N/A	N/A	\$56,794
College	207	57	28%	\$24,000	\$66,560	\$47,733	N/A

Caterpillar College of Engineering & Technology	# Employed	# Reporting Salary	% Reporting Salary	Low	High	Bradley Average	National Average
Civil Engineering	41	20	49%	\$42,000	\$70,000	\$57,283	\$57,965
Construction	22	10	45%	\$40,000	\$68,000	\$58,850	\$59,470
Electrical Engineering	19	15	79%	\$58,240	\$79,000	\$68,583	\$72,619
Electrical Engineering Computer Option	15	7	47%	\$60,000	\$109,000	\$75,210	\$76,881
Industrial Engineering	19	7	37%	\$50,000	\$73,500	\$63,848	\$64,680
Manufacturing Engineering	3	3	100%	\$55,000	\$60,000	\$56,667	\$55,000
Manufacturing Engineering Lean Manufacturing	11	5	45%	\$54,080	\$66,000	\$60,016	N/A
Manufacturing Engr Technology	6	1	17%	N/A	N/A	N/A	\$55,523
Mechanical Engineering	54	30	56%	\$47,000	\$85,000	\$65,435	\$64,829
Mechanical Engineering Bio-Medical Engineering	9	5	56%	\$44,000	\$75,000	\$58,277	\$59,015
Mechanical Engineering Energy	1	0	0%	N/A	N/A	N/A	N/A
College	200	103	52%	\$40,000	\$109,000	\$63,280	N/A

College of Liberal Arts & Sciences	# Employed	# Reporting Salary	% Reporting Salary	Low	High	Bradley Average	National Average
Actuarial Science-Mathematics	3	1	33%	N/A	N/A	N/A	\$57,732
Biochemistry	4	2	50%	N/A	N/A	N/A	\$39,131
Biology	13	2	15%	N/A	N/A	N/A	\$35,380
Biology Cell & Molecular-Preprofession	2	0	0%	N/A	N/A	N/A	\$38,133
Biology Education (9-12)	1	1	100%	N/A	N/A	N/A	\$41,076
Biomedical Science	1	0	0%	N/A	N/A	N/A	N/A
BS/MS Chemistry 4/1	1	0	0%	N/A	N/A	N/A	\$68,191
Chemistry	1	0	0%	N/A	N/A	N/A	\$42,403
Chemistry Education (9-12)	1	0	0%	N/A	N/A	N/A	\$41,076
Chemistry Preprofessional	4	1	25%	N/A	N/A	N/A	\$42,403
Computer Information Systems	10	2	20%	N/A	N/A	N/A	\$70,564
Computer Information Systems Computer Game Technology	4	1	25%	N/A	N/A	N/A	N/A
Computer Science	12	5	42%	\$31,200	\$96,000	\$67,040	\$77,564
Computer Science Computer Game Technology	7	3	43%	\$52,000	\$74,000	\$62,000	N/A
Computer Science Data Science	1	1	100%	N/A	N/A	N/A	N/A
Computer Science Mobile Computing	1	1	100%	N/A	N/A	N/A	N/A
Computer Science Software/ Web & Comp Security	8	3	38%	\$40,000	\$79,200	\$64,733	N/A
Criminal Justice Studies	6	0	0%	N/A	N/A	N/A	\$38,292
Criminology	4	0	0%	N/A	N/A	N/A	\$38,292
English	2	0	0%	N/A	N/A	N/A	\$36,296
English Creative Writing	9	1	11%	N/A	N/A	N/A	\$36,294
English Education (9-12)	7	4	57%	\$40,000	\$50,000	\$43,743	\$41,076
English Professional Writing	2	0	0%	N/A	N/A	N/A	\$36,294
Environmental Science Biology	2	1	50%	N/A	N/A	N/A	N/A

College of Liberal Arts & Sciences	# Employed	# Reporting Salary	% Reporting Salary	Low	High	Bradley Average	National Average
Environmental Science Chemistry	1	0	0%	N/A	N/A	N/A	N/A
Foreign Language Spanish	1	0	0%	N/A	N/A	N/A	\$40,851
Hist/Social Studies Ed (9-12)	5	1	20%	N/A	N/A	N/A	\$41,076
History	6	0	0%	N/A	N/A	N/A	\$39,866
Interdisciplinary Major Prog	1	0	0%	N/A	N/A	N/A	\$39,647
International Studies	4	1	25%	N/A	N/A	N/A	\$44,049
LAS-Economics	4	0	0%	N/A	N/A	N/A	\$56,423
Mathematics	4	1	25%	N/A	N/A	N/A	\$59,681
Medical Laboratory Science	2	0	0%	N/A	N/A	N/A	N/A
Philosophy	1	0	0%	N/A	N/A	N/A	\$43,858
Physics	1	0	0%	N/A	N/A	N/A	\$57,082
Political Science	13	1	8%	N/A	N/A	N/A	\$42,355
Psychology	40	2	5%	N/A	N/A	N/A	\$34,959
Religious Studies	1	0	0%	N/A	N/A	N/A	\$35,026
Social Work	15	4	27%	\$12,000	\$31,200	\$24,320	\$32,734
Sociology	3	1	33%	N/A	N/A	N/A	\$36,269
World Languages & Cultures Spanish	2	0	0%	N/A	N/A	N/A	\$40,851
College	210	40	19%	\$12,000	\$96,000	\$49,242	N/A

Graduate School	# Employed	# Reporting Salary	% Reporting Salary	Low	High	Bradley Average	National Average
Accounting	3	0	0%	N/A	N/A	N/A	\$54,307
Accounting 3/2	20	7	35%	\$47,840	\$74,000	\$56,877	\$54,307
Biology	1	0	0%	N/A	N/A	N/A	\$46,488
BS/MS Biology 4/1	1	1	100%	N/A	N/A	N/A	\$46,488
BS/MS Chemistry 4/1	1	0	0%	N/A	N/A	N/A	\$68,191
Business Administration	13	0	0%	N/A	N/A	N/A	\$74,949
Business Administration Finance	2	1	50%	N/A	N/A	N/A	\$64,481
Business Administration Management	3	0	0%	N/A	N/A	N/A	\$74,949
Chemistry	1	1	100%	N/A	N/A	N/A	\$68,191
Civil Engineering	11	2	18%	N/A	N/A	N/A	\$66,012
Computer Information Systems	1	1	100%	N/A	N/A	N/A	\$96,182
Computer Information Systems Intelligent Systems/Databases	1	0	0%	N/A	N/A	N/A	N/A
Computer Information Systems Web Technologies & Systems	1	0	0%	N/A	N/A	N/A	N/A
Computer Science	6	1	17%	N/A	N/A	N/A	\$96,852
Computer Science Intelligent Systems/Databases	2	0	0%	N/A	N/A	N/A	N/A
Computer Science Software Engineering	2	0	0%	N/A	N/A	N/A	\$99,805
Computer Science Software/ Web & Comp Security	1	0	0%	N/A	N/A	N/A	N/A
Computer Science Web Technologies & Systems	1	0	0%	N/A	N/A	N/A	N/A
Counseling Clinical Mental Health	21	4	19%	\$30,000	\$50,000	\$38,000	\$46,740
Counseling Professional School	10	2	20%	N/A	N/A	N/A	\$44,731
Curriculum & Instruction	4	2	50%	N/A	N/A	N/A	\$70,679
Doctor of Nursing Practice Family Nurse Practitioner	1	0	0%	N/A	N/A	N/A	\$98,454
Doctor of Nursing Practice Leadership	6	0	0%	N/A	N/A	N/A	N/A
Doctor of Physical Therapy	22	1	5%	N/A	N/A	N/A	N/A

Graduate School	# Employed	# Reporting Salary	% Reporting Salary	Low	High	Bradley Average	National Average
Electrical Engineering	3	0	0%	N/A	N/A	N/A	\$86,398
English	1	0	0%	N/A	N/A	N/A	\$43,119
Industrial Engineering	5	0	0%	N/A	N/A	N/A	\$75,314
Leadership in Ed Admin	7	0	0%	N/A	N/A	N/A	\$51,447
Manufacturing Engineering	5	0	0%	N/A	N/A	N/A	\$84,769
Manufacturing Engineering Manufacturing Management	1	0	0%	N/A	N/A	N/A	N/A
Mechanical Engineering	9	0	0%	N/A	N/A	N/A	\$79,659
MFA in Studio Art Painting	1	0	0%	N/A	N/A	N/A	\$36,130
MS Nursing Administration	2	0	0%	N/A	N/A	N/A	N/A
MSN Family Nurse Practitioner	40	0	0%	N/A	N/A	N/A	N/A
Nonprofit Leadership	5	3	60%	\$25,000	\$40,000	\$35,000	N/A
Nutrition and Wellness	9	0	0%	N/A	N/A	N/A	\$45,392
College	223	26	12%	\$25,000	\$100,000	\$53,627	N/A

EMPLOYMENT HIGHLIGHTS OF BACCALAUREATE GRADUATES

- 80% (715) of all baccalaureate graduates are documented as employed.
- 68% (485) of those employed are employed in Illinois.
- 4% (30) are employed in Missouri, 4% (28) are employed in Iowa, and 3% (18) are employed in
- 2% are employed in California (13), Ohio (11), and Texas (11).
- 223 graduates accepted employment in Chicago and the surrounding suburbs after graduation. This represents 31% of those reported as employed. Chicago and the surrounding suburbs are defined as all the cities in Cook, DuPage, Lake IL, Lake IN, and Will Counties.
- 196 graduates are employed in the Peoria area. This represents 27% of those reported as employed. The Peoria area is defined as all the cities in Marshall, Peoria, Stark, Tazewell, & Woodford Counties. Please note this represents a 4% increase in the Peoria area compared to 2017-2018.
- Baccalaureate graduates accepted employment with 526 different employers.
- Baccalaureate graduates are employed in 31 different states or territories (see below)
- Baccalaureate graduates are employed in 6 countries outside the U.S. (see below)

States Where Graduates Are Employed

(states in which 5 or more graduates are employed are bolded)

Alabama (1) Missouri (30) Arizona (2) Nebraska (3) California (13) New Mexico (1) Colorado (2) New York (1) District of Columbia (1) North Carolina (3) Florida (9) **Ohio** (11) Georgia (3) Oklahoma (2) Illinois (485) Pennsylvania (1) Indiana (10) Puerto Rico (1) Iowa (28) South Carolina (1) Kansas (3) Tennessee (1) Louisiana (2) **Texas** (11) Maryland (2) Virginia (3) Massachusetts (2) Washington (2) Michigan (5) Wisconsin (18) Minnesota (4)

Global Locations Where Graduates Are Employed

Chile

China

Italy

Kuwait

Canada

Taiwan

TOP EMPLOYERS OF 2018-2019*

Baccalaureate Degree Recipients

Advocate Lutheran General Hospital

Ameren

Baker Tilly Virchow Krause, LLP

Barnes-Jewish Hospital

Bradley University

Caterpillar Inc.

CNH Industrial

Deere & Company

EN Engineering, LLC

Enterprise Rent-A-Car

Epic Systems Corporation

Graycor

HNI | HON | Allsteel

Honda R&D Americas, Inc.

Illinois Department of Transportation (IDOT)

Liberty Mutual Insurance

Maui Jim, Inc.

Milwaukee Tool

OSF HealthCare System

OSF Saint Francis Medical Center

Pekin Insurance

Peoria Public Schools District 150

Precision Planting

Produce Pro Software

RSM

Strand Associates, Inc.

Target Corporation

UnityPoint Health

University of Iowa Hospitals and Clinics

Walgreens

Graduate Degree Recipients

Athletico

Baker Tilly Virchow Krause, LLP

Bradley University

Caterpillar Inc.

Children's Home Association of Illinois

OSF HealthCare System

Pekin Community High School District 303

Peoria Public Schools District 150

Taro Engineering LLC

UnityPoint Health

^{*}Includes organizations employing 3 or more 2018-2019 graduates.

TOP EMPLOYERS BY COLLEGE and GRADUATE SCHOOL

Foster College of

Business

Baccalaureate graduates are employed at 122 different organizations.

Organizations employing 2 or more students:

- Baker Tilly Virchow Krause, LLP
- C.H. Robinson
- Caterpillar Inc.
- Deloitte
- HNI | HON | Allsteel
- Liberty Mutual Insurance
- Mounce Automotive
- Pekin Insurance
- **RSM**
- **Target Corporation**

Slane College of

Communications & Fine Arts

Baccalaureate graduates are employed at 112 different organizations.

Organizations employing 2 or more students:

- Entercom (formerly CBS Radio)
- Enterprise Rent-A-Car
- Maui Jim, Inc.
- S.C. Johnson & Son, Inc.
- The Walt Disney Company

College of

Education & Health Sciences

Baccalaureate graduates are employed at 106 different organizations.

Organizations employing 2 or more students:

- Advocate Christ Medical Center
- Advocate Lutheran General Hospital
- Barnes-Jewish Hospital
- Maui Jim, Inc.
- Mercy Hospital
- Northwestern Memorial Hospital
- **OSF HealthCare System**
- **OSF Saint Francis Medical Center**
- Peoria Public Schools District 150
- Resurrection Medical Center
- UnityPoint Health
- University of Iowa Hospitals and Clinics
- Walgreens
- Washington Grade School District 52

Caterpillar College of

Engineering & Technology

Baccalaureate graduates are employed at 111 different organizations.

Organizations employing 2 or more students:

- 360 Yield Center
- Ameren
- Archer Daniels Midland Company (ADM)
- Caterpillar Inc.
- Christopher Glass & Aluminum
- **CNH** Industrial
- Cvient
- Deere & Company
- ElecSys, Division of DCX-CHOL
- EN Engineering, LLC
- F.E. Moran (The Moran Group)
- F.H. Paschen, S.N. Nielsen, Inc.
- Fehr Graham & Associates
- Gilbane Building Company
- Graycor
- HNI | HON | Allsteel
- Honda R&D Americas, Inc.
- Illinois Department of Transportation
- L&T Technology Services Limited
- Milwaukee Tool
- Northrop Grumman Corporation
- **Precision Planting**
- Sargent & Lundy LLC
- Strand Associates, Inc.
- United States Alliance Fire Protection, Inc.

College of

Liberal Arts & Sciences

Baccalaureate graduates are employed at 106 different organizations.

Organizations employing 2 or more students:

- **AGCO Corporation**
- Avionos
- **Bradley University**
- Caterpillar Inc.
- **Epic Systems Corporation**
- Manual Middle & High Schools
- **OSF Saint Francis Medical Center**
- Produce Pro Software
- WaterScience BioTech, Inc.

TOP EMPLOYERS BY COLLEGE and GRADUATE SCHOOL

Graduate School

Graduate School graduates are employed at 169 different organizations. Organizations employing 3 or more students:

- Athletico
- Baker Tilly Virchow Krause, LLP
- **Bradley University**
- Caterpillar Inc.
- Children's Home Association of Illinois
- **OSF** Healthcare
- Pekin Community High School District 303
- Peoria Public Schools District 150
- Taro Engineering LLC
- UnityPoint Health

360 Yield Center A&A Consultants, Inc.

Aaron Kendell Packaging Equipment

(AEK)
AbbVie Inc.
Accuity
Adler Pool

Adtalem Global Education (formerly

DeVry Education Group)
AdventHealth Shawnee Mission
Advocate Christ Medical Center
Advocate Good Samaritan Hospital
Advocate Lutheran General Hospital

AGCO Corporation

Airbus

Alan B Shepard High School

Alden Network Aldridge Electric, Inc. All Integrated Solutions Allison Transmission Allstate Insurance Company

ALSAC-St. Jude Children's Research

Hospital

Amazon Web Services Amazon.com, Inc.

Amdocs Ameren

American Building Services American Enterprise Institute American Hospital Association

(AHA)

American Railcar Industries, Inc.

AMITA Health

Ann & Robert H. Lurie Children's

Hospital of Chicago Answers in Genesis Apex Systems, Inc.

Appleton Area Health Services

AppleTree Academy
Apricot Lane Boutique
Apricot Technologies LLC
Archer Daniels Midland Company

(ADM)

Ardent's Midwest Counseling

Ariza Corporation Art to Remember ARV Systems

Ascension Medical Group Ascent Counseling

Ashley HomeStore

Astoria Community Unit District

Athletico

Aurora Health Care

Autism Academy for Education &

Development AutonomouStuff Avenir Publishing Inc.

Avionos

Baker Tilly Virchow Krause, LLP

Balboa City School Banfield Pet Hospital

Bank of America Merrill Lynch

Barcodes Inc. Bard Optical

Barnes-Jewish College Barnes-Jewish Hospital Bastian Solutions

Baylor Institute for Rehab

BCforward BCU Belcan, LLC

Belvidere Community Unit School

District 100 Bergamo Basket 2014

Best Human Capital and Advisory

Group BillionApps Blackburn College Blank Space Branding Blick Art Materials

BLKSoda

Bloomingdale School District 13

Boeing

Bolton & Menk Studios

BossTek

Bradley University Bright Horizons

Brookwood School District 167 Bunge Global Markets, Inc.

Bungie, Inc.

Burns & McDonnell C.H. Robinson Caesars Entertainment Camp Ramah Candlelight Digital

Capital One

Care and Share Food Bank Career Education Corporation Carle Foundation Hospital

Carleton Life Support Systems Inc. d/b/a Cobham Mission Systems

Div.

Caterpillar Inc. CEFCU

Celebrity Big Brother Celebrity Home Loans Center for Prevention of Abuse Center for Youth and Family

Solutions

Central School District 51

Champaign Asphalt Company LLC

Cherokee Nation

Chicago Blackhawks Hockey Team

Chicago Twenty Something Children's Home + Aid

Children's Home Association of

Illinois

Christopher Glass & Aluminum

Christopher House

CIBC Bank USA (previously The PrivateBank/PrivateBancorp Inc.)

Cincinnati Children's Hospital

Medical Center

Cincinnati Public Schools

Circle 8 Logistics City of Tampa City Year

Clarke Mosquito Control Products,

nc.

Clay County Public Health Center

Clayco, Inc.

CliftonLarsonAllen LLP Cloud Hub IT Solutions CloudData Technology LLC

CNH Industrial
COFCO International

College Mentoring Experience College Nannies + Sitters + Tutors

Collins Aerospace

Community Consolidated School

District 181

Community Consolidated School

District 59

Community Hospital Group & JFK

Medical

Community Medical Centers, Inc. Community Memorial Hospital Comprehensive Emergency Solutions

Concept Schools Connelly Electric Convenient Income Tax

Core & Main (formerly HD Supply

Waterworks)
CORE Construction
COUNTRY Financial

Crawford, Murphy & Tilly, Inc.

Creative Circle Cruises International CSE Software Inc.

Cunningham Children's Home CVS Cyient

DataSync Inc. DaVita Kidney Care Debt Pay Pro

Deep Silver Volition LLC Deere & Company DeFranco Plumbing Inc. Delaware North Companies

Sportservice Delek Dell Inc. Deloitte

Delta Air Lines, Inc.
Deublin Company
Dewberry Engineers Inc.
DHL Global Forwarding, North

America

Dierbergs Markets Disney College Program DISTek Integration, Inc. Diversified Search Services

DocuSign Dollar General Dorman Products

Douglas Shaw & Associates DRH Cambridge Homes Inc. Dunlap Community Unit School

District 323 Dunn Company

Dutch Basketball League

Dynamics Vibration Testing LLC East Peoria Elementary District 86 Eastern Oklahoma Medical Center

Easterseals Central Illinois

Edelman

Edward Hospital

Edwin Hancock Engineering Co

EJM Engineering, Inc. EL- SOL Academy

ElecSys, Division of DCX-CHOL Electro-Technic Products

Eli Lilly and Company Elmhurst Hospital

Emerson Automation Solutions

EN Engineering, LLC English Open Doors Program Entercom (formerly CBS Radio)

Enterprise Holdings Enterprise Rent-A-Car Epic Systems Corporation

Epic Systems Corporation ERC Insight

Escapetown Peoria
Espinosa Hardwood Floors

Evanston Community Consolidated

School District 65 Everest Transportation

Evolve Edits Evonik

Executive Construction Inc. Executive Travel Directors

Exicure EXOS

Express Employment Professionals Express Scripts Holding Company

EZlocal.com

F.E. Moran (The Moran Group) F.H. Paschen, S.N. Nielsen, Inc.

Family Core FanSided

FANUC America Corporation

Fastenal Company

Federal Deposit Insurance Corporation (FDIC) Federated Funeral Directors of

America

Federated Mutual Insurance

Company

Fehr Graham & Associates Ferguson Enterprises, LLC.

Fifth Third Bank Finish Line, Inc. Fitness America

Flavor

Flik Hospitality Group

Float

Founder's CPA

Founders Insurance Company Francis Physical Therapy Froedtert Memorial Lutheran

Hospital

Fusionlife Solutions

G2 Crowd

Gardner CCSD 72C

Gartner, Inc GBC aba Genentech, Inc. General Motors

Generations Healthcare Network Gilbane Building Company Global Technical Recruiters Gorenz & Associates Ltd. Granite City Food & Brewery Granite Construction Inc.

Gravcor

Grayslake Central Consolidated

School District 46 G's Creative Creations Guaranteed Rate H&M HACES

Half Hazard Press

Hallmark

Halo Branded Solutions

Hanley Flight & Zimmerman LLC

Harsha Outpatient LLC Harvard University Havas Chicago Havi Global Solutions HCL Technologies HCR ManorCare HealingSpace LLC

Heart of Illinois Special Recreation

Association

Heart of Illinois United Way Heartland Community Clinic Heartland Community College Hecker and Company Inc.

Hedwig Village Heinold Banwart, Ltd. Henry Schein, Inc. Heron Agency

Hillcrest Medical Center

Hispanic Association on Corporate

Responsibility Hitachi Vantara HNI | HON | Allsteel Honda of America Mfg., Inc. Honda R&D Americas, Inc.

HonorHealth

Houston Methodist Hospital

HP Inc.

HSHS St. John's Hospital Human Service Center Hutchison Engineering, Inc.

Hyster-Yale Group Hy-Vee, Inc. i3 Broadband

IBM

iCook After School Ignite Church

IHC Construction Companies, LLC

Illini Bluffs CUSD 327 Illini Golf Headquarters Illinois CancerCare, P.C. Illinois Department of Human

Services

Illinois Department of Revenue Illinois Department of Transportation

(IDOT)

Illinois Shakespeare Festival Illinois Valley Central Unit (IVC)

District 321
Illusion Industries

IMEG Corp

Immaculate Conception Grade

School

Imminent Incorporated

Impact

Incredible Technologies

Infinity Bol, LLC.

InnerWorkings INTEGRIS. LLC

Interactive Health

Iowa Methodist Medical Center

Iowa Mold Tooling Co., Inc.

Iowa Wild Ivy Rehab

J. C. Penney Company, Inc.

J.T. Fennell Co.

Jacobs Health Care Center James Hardie Building Products

JBT

JCFS Chicago

John Schroeder Early Childhood

Center

John's Service and Sales, Inc.

Johnson Controls

JointPro Physical Therapy Journey Mental Health Center

JP Morgan Chase & Co.

JSL Building Restoration Group Inc.

Jukin Media

Jump Trading Simulation and

Education Center

Jura Films North America

Kaneland Community Unit School

District 302

Kay and Associates, Inc.

Kenny Construction Company

Keplr Vision KGAN - TV Kidder Music

Kimley-Horn & Associates, Inc.

KinderCare Learning Centers KIPP Ascend Charter School

Kirkwood Collection, Inc.

Knife Experience Kohler Company

Komatsu America Corp., Peoria

Operations KPMG, LLP

L&T Technology Services Limited

Landmark Recreation Center

Learning Child Enrichment Center

Leica Biosystems

Leidos

Lettuce Entertain You Enterprises

Levi, Ray & Shoup, Inc.

Liberty Community Unit School

District 2

Liberty Mutual Insurance

Liga de Voleibol Superior Femenino

Lindstrom Clinic

Lockheed Martin Corporation

Lord Danger

Los Angeles Dodgers

Loyola University Medical Center

Lutheran Social Services of Illinois

LX MGMT

Macomb School District 185

Marion Manufacturing

Marketplace Selections

MathWorks

Maui Jim, Inc.

Mayo Clinic

Mayo Clinic Health System

McCarthy Building Companies, Inc.

McGuffin Creative Group, Inc.

Mechanical Inc.

MEEA (Midwest Energy Efficiency

Alliance)

Meeting Street Schools

Memorial Health System -

Springfield, IL

Mercy Clinic Primary Care

Mercy Health System

Mercy Hospital

Mercy Hospital Jefferson

Mercyhealth

Merit Health Medical Group

Meritus Health

METEC Resource Center

Methodist Hospital Systems

Methodist Medical Center Metro Infusion Center

Microsoft Corp.

MidAmerica National Bank

MidAmerican Energy Company

Midway Neurological Rehabilitation

Center

Midwest Central CUSD 191

Midwest Engineering Associates,

Inc.

Midwest Express Clinic

Millennium Trust Company

Milliman

Milwaukee Tool

MKTG

MMK Matsumoto

Monticello CUSD 25

Morgan / Harbour Construction, LLC

Morton Buildings, Inc.

Morton Community Unit School

District 709

Morton Industries, LLC

Motorola Solutions

Mounce Automotive

Mueller Company

MV Counseling, LLC

Myrtle Beach Pelicans

Navistar Inc. (International Truck &

Engine Corporation)

NBC2

Near North Health Service

Corporation

Nestle USA | Ferrara Candy

Company

New Horizons Computer Learning

Centers

New Hudson Facades

New York Life Insurance

Niles Nursing & Rehabilitation

Center

No Limit Agency

Nobel Learning Communities Inc.

North Central Behavioral Health

Systems

North Pekin- Marquette Heights

School Disctrict 102

North Shore School District 112

Northbay Maintenance, Inc.

Northeast Georgia Medical Center

Northern Illinois University

Northern Trust Corporation

Northrop Grumman Corporation

Northwestern Memorial Hospital

Northwestern Mutual

Northwestern Mutual - Waite

Financial Group

Norwegian Cruise Line Holdings

Ltd.

Not Reported

Oakley Signs & Graphics, Inc.

Office of Representative Daniel

Lipinski

Olmsted Medical Clinic

Olympia Chiropractic and Physical

Therapy

OMNI Youth Services

ONE Counseling & Wellness

Optimal Technologies OSF Galesburg Clinic

OSF HealthCare System

OSF Saint Anthony Medical Center

OSF Saint Francis Medical Center OSF Saint James - John W. Albrecht

Medical Center

OSF Saint Joseph Medical Center OSF Saint Mary Medical Center

O'Shea Builders

OSU Wexner Medical Center

Neurology OX Industries P&P Press, Inc.

P3 Premier Pitching & Performance

Pacific Ethanol, Inc.

Packaging Corporation of America

Packback Palos Health

Panda Express Restaurants

Papa John's Pizza Park School District 65 Parkway Construction Passavant Area Hospital

PCCEO

Pearl Companies

Pekin Community High School

District 303
Pekin Insurance
PenFed Credit Union
Peninsula Players Theatre
Peoria Area Convention & Visitors

Bureau

Peoria Chiefs Community Baseball

LLC Peoria Civic Center

Peoria County

Peoria Heights CUSD 325 Peoria Notre Dame High School

Peoria Production Shop

Peoria Public Schools District 150 Peoria Symphony Orchestra Petabytz Technologies Inc.

Pinewoods Camp

Plainfield Community Consolidated

School District 202

Pleasant Hill School District 69

Plote Construction Inc. Polo Custom Products Populus Group

Porsche Omaha

Positive Health Solutions Power Design Inc.

Precision Planting
Precision Products Inc.

Pricewaterhouse Coopers LLP (PwC) Prince William Behavioral Health Princeville Community Unit School

District 326

Principal Financial Group (The)

Produce Alliance
Produce Pro Software

Professional Therapy Services, Inc.

(PTS) Project Oz Pronto Delivery

Prosper Trading Academy PSAV Audio Visual Company

Pulse Medical

Putzmeister America, Inc.

QC Family Care

Quality Water Solutions Quebec City Fire Department Quest Charter Academy Randi Gray Counseling Rankin School District 98 Rawlings Sporting Goods

Red Classic ReMyHealth

Resurrection Medical Center

Reyes Group, Ltd. Rite-Hite Corporation Ritenour School District

RiverPlex Recreation and Wellness

Center

Rock Valley Physical Therapy Rockridge Jr. High School Rockwell Automation Romolo & Associates Rosecrance Health Network Royal Caribbean Cruises

RSM

Rush University Medical Center S&D Engineering and Construction Inc.

S.C. Johnson & Son, Inc.

Saalfeld Roofing and Construction

SAGE Dining Services Saint Luke's Health System Sargent & Lundy LLC

SayABC

Schramm Educational Center

Scientific Games ScribeAmerica

Seasons Hospice & Pallative Care

Seed2C

Senior Flexonics Servio Consulting, LLC Seyfarth & Shaw LLP Shelter House

Sheller House

Sherman Mechanical, Inc.

Shorashim Simantel Group Simformotion LLC Six Flags Magic Waters Snap-On Incorporated Social Sparkling Wine Sodexo

Solaia Luxury Salon & Spa Solberg Manufacturing

SOS Security SourceInfo Tech Southern Illinois Miners

SOWIC Southern Will County Cooperative for Special Education

SpotHero Inc. Springfield Clinic Sriven Systems, Inc.

SSM Health St. Joseph Hospital

St. Louis Blues

St. Louis Public Schools
St. Louis Sports Commission
St. Matthew Catholic School

St. Philomena School

Standard Machine & Manufacturing

STAR Physical Therapy Starbucks Coffee Company

State Construction State Farm Insurance

Steven D. Greim & Company, P.C.

Strand Associates, Inc. Suppo Financial, LLC Symphony of Joliet

TADA Cognitive Solutions

Target Corporation
Taro Engineering LLC
Tazwood Center for Wellness

TD Ameritrade Teach For America Tech USA, LLC TeeJet Technologies Telewaye, Inc.

Terex Terra Engineering, Ltd.

Texas Health Presbyterian Hospital -

Dallas

The Administration Music Publishing (M.P.), Inc.

The Balanced Bee

The Center for Youth & Family Solutions

The Computer Merchant, LTD.
The Fellowship of Catholic
University Students
The Hill Group

The Martin-Brower Company,

L.L.C.

The Middleby Corporation

The Moran Group
The Price Is Right LTD
The Walt Disney Company

Themis Bar Review

EMPLOYERS OF ALL Baccalaureate and Graduate School Graduates

Thomas Engineering Group, LLC

Ticketmaster

Total Access Urgent Care Total Quality Logistics Touchstone Research

TranSystems

TRC Companies, Inc.
Trewyn Therapeutic School
Tri-County Regional Planning

Commission Trillium Dell

Trisync Technologies

TTS Solutions
Tufts Medical Center
Two Rivers YMCA
U.S. Air Force
U.S. Army

U.S. Census Bureau

U.S. Customs and Border Protection (CBP)

U.S. Department of Defense U.S. Dept. of Agriculture NCAUR

U.S. Marines

UCHealth Plastic and Reconstructive

Surgery Union Squared

United Parcel Service (UPS) United States Alliance Fire Protection, Inc. (USA Fire

Protection, Inc.)
United States Automobile
Association (USAA)
United Way of Metro Chicago

UnitedHealth Group

Unity Healthcare, LLC

Unity Point Health- Proctor Hospital

UnityPoint Health UnivarSolutions University of Chicago

University of Chicago Medicine University of Illinois College of

Medicine at Peoria

University of Illinois--Urbana-

Champaign

University of Iowa Hospitals and

Clinics

University of Notre Dame Urban Indian Health USA Fire Protection

Valley View School District 365U

Vastek Group

Venice Regional Bayfront Health

Venue Chisca LLC Verizon Connect Vermeer Corporation Versa Press, Inc Vertex, Inc. Viacom

Victoria's Secret / PINK Villa Grove CUSD 302 Village of Franklin Park Visual Comfort Group

Volt Walgreens

Walmart Stores, Inc. Walsh Group (The) Ltd. Waltz Brothers Inc. Warby Parker Washington Grade School District 52 Washington University in St. Louis Washington University School of Medicine

Waste Connections Inc. WaterScience BioTech, Inc.

Watkins Wellness Webster Arts Gallery

WEEK-TV 25 News/ Heart of

Illinois ABC

Weidner Apartment Homes

WICS - TV

Wilke Window and Door Inc Willow Primary School Windows on Washington Winston Churchill School Woodway Internal Medicine

Woodway USA, Inc.
Writers Theatre
Wunderlich Malec
Xylo Consulting
Yash Solutions, LLC
YASH Technologies
Young Innovations, Inc.

Youth Advocate Programs, Inc.

YouthBuild USA, Inc.

Zele Cloud

REGISTERED INTERNSHIPS OF BACCALAUREATE GRADUATES

The Springer Center for Internships administers Bradley's centralized Cooperative Education and Internship Program and tracks students' participation in experiential activities, such as internships, coops, practica, faculty-led research, capstone projects, and study abroad.

In support of the Bradley University decision to require Experiential Learning for all students, the Smith Career Center and Springer Center for Internships are providing information on *registered* internships as opposed to both *registered* and *reported* internships as provided in the past.

Highlights include:

- 97% (929) of all baccalaureate graduates participated in an experiential activity.
- 24% (229) of all baccalaureate graduates had a registered internship or practicum.
- Baccalaureate graduates registered 368 internships.
- Baccalaureate graduates conducted registered internships with 212 different employers.

EMPLOYERS OF BACCALAUREATE GRADUATE REGISTERED INTERNS

1TwentyFour Adtalem Global Education Advocates for Access Agriscience/Industrial Waste Elimination

Alzheimer's Association, Central

Illinois Chapter Ameren Corporation ARAMARK

Archer Daniels Midland Company

Austin Equine Hospital Auto-Owners Insurance Avanti's Ristorantes

Baker Tilly Virchow Krause, LLP

Banana Republic Factory Black Valley Films Blackshor Services Blattner Energy, Inc. BorgWarner Inc. Bradley University Burlington Bees Byerly Aviation Cary Park District CASA of Peoria County Cast Technologies, Inc.

Catholic Diocese of Peoria

Caterpillar Inc.

Cedar Hills Sound Chestnut Health Systems Chicago Auto Show

Children's Home Association of

Illinois CIBC Bank USA

City of Peoria College Works Painting CORE Construction COUNTRY Financial Crawford Broadcasting Crawford, Murphy & Tilly, Inc.

CVS Pharmacy

Cyient

Deere & Company

Dell Inc.

DeVry Education Group

DRAKEphoto

Dunnet Bay Construction

Company

Easterseals Central Illinois Edwin Hancock Engineering Effect Management Group Elgin Veterinary Hospital

Enterprise Rent-A-Car Company

Ergoseal, Inc.

Espinosa Hardwood Floors Inc.

ESPN Radio - KESN

F.E. Moran Facets

Farnsworth Group Field Fastener

Fine Brothers Entertainment First United Methodist Church -

Peoria Float

Floor 84 Studio, LLC

Fly on the Wall Entertainment

Fox Sports Radio
Gardner Denver, Inc.
Gate House Media IL
Georgia O'Keefe Museum
Gergens Sleep of Illinois
Girl Scouts of Greater Chicago
and Northwest Indiana

Glass Solutions, Inc.

Granite City Food & Brewery Greater Peoria Economic Development Council

Greater Peoria Family YMCA

Greater Peoria LISC G's Creative Creations

Habitat for Humanity of Greater

Peoria Area Half Hazard Press

Handicapped Development Center Heart of Illinois United Way Heinold Banwart, Ltd. Hispanic Heritage Foundation

Hollywood Semester Honda R&D Americas, Inc. Hugh F. Toner Law Office

Hult Marketing I Do Events iHeart Media

Illinois Business Financial

Services

Illinois Department of Human

Services

Illinois Guardianship & Advocacy

Commission

Illinois Mutual Life Insurance

INTREN

Itasca Country Club

Jewel-Osco

Jewish United Fund of Metropolitan Chicago Jill Schmidt Public Relations John G. Shedd Aquarium Johnson Controls Inc.

Jukin Media

Jump Trading Simulation and **Education Center** Junction Ventures Management Kevin Lyman Group **Keystone Consolidated Industries** Kiewit Kohler Company KPMG, LLP Kress Corporation Krol Designs Kumon Math and Reading of Peoria

Lake County Division of Transportation

Leader Treks Youth Ministry Liberty Mutual Insurance LLI Architectural Lighting Lockport Township Park District Los Angeles Dodgers

Lotengo

Maritz Holdings Inc. Maui Jim, Inc.

McCarthy Building Companies, Inc.

McDaniels Marketing McGhee Entertainment

Menards, Inc.

Merrill Lynch & Co. Inc. Midwest Insurance

Midwestern Securities Trading

Co. LLC

Millennium Trust Company Milwaukee Electric Tool

Corporation Mounce Automotive Mueller Company

NASA, Kennedy Space Center NBC Universal Inc./The

Olympics

New Republic Pictures Northbay Maintenance Inc. Northwestern Mutual OSF HealthCare System **OSF Home Health**

OSF Saint Francis Medical Center Pacers Sports & Entertainment

Pause Café

Pekin Insurance

Peoria Academy of Science **Geology Section**

Peoria Area Chamber of

Commerce

Peoria Area Convention &

Visitors Bureau

Peoria Area World Affairs

Council

Peoria Civic Center Peoria County Highway

Department

Peoria Mustangs Ice Hockey

Team/BU Hockey

Peoria PlayHouse Children's

Museum

Peoria Riverfront Museum Peoria Rivermen Hockey Club

Peoria Zoo

Platform Media Group PMG Wealth Management Population Media Center Power Construction

Prairie State Legal Services, Inc. PricewaterhouseCoopers LLP Prospect Heights Police

Department

PSAV

Raymond L. Goodson, Jr., Inc. ReMax Professionals Select

ReMy Health

Renee E. McNutt, CPA PLLC Risk Consulting Partners, LLC

Rockwell Automation Ronald L Henderson, CPA

Roserock Films Round Hill Search Saint Louis University San Diego Zoo Global

Save the Children Action Network SC2 - Supply Chain Services &

Solutions

Scholarship Owl/Better Online

Ltd.

Southwest Airlines St. John Brebeuf Church St. Louis Jewish Community Center

St. Louis Jewish Light Starcom Worldwide

State Representative Ryan Spain State Senator Toi Hutchinson

Synergy Flight Center Tamarak Day Camp Tenth Judicial Circuit The Administration Music **Publishing**

The Bridge Teen Center

The Magic House The Price is Right The Sophisticate's Tea The Walt Disney Company

TranSystems

Turnkey Processing Solutions,

LLC

U.S. Attorney's Office U.S. National Archives

United Presbyterian Church of

UnityPoint Health - Methodist University of Illinois College of

Medicine

UTC Aerospace Systems

VenuWorks

Verizon Communications Vertigo Entertainment

ViaSat, Inc. Victoria's Secret

W.D. Boyce Council, Boy Scouts of America

Washington University

WCBU 89.9 WCIC

Western Specialty Contractors White House Black Market Will County Health Dept. WMBD/WYZZ TV - Nexstar

Broadcasting, Inc. Wolf, Tesar & Company, P.C.

WSI Bio-Tech Agiscience Wyndham Vacation Rentals Zeppelin Systems GmbH

zuChem, Inc.

REGISTERED INTERNSHIPS TOP EMPLOYERS BY COLLEGE

Foster College of

Business

Baccalaureate graduates interned at 53 different employers.

Employers with 2 or more registered interns:

- **ARAMARK**
- **Bradley University**
- Caterpillar Inc.
- Greater Peoria Economic Development Council
- Merrill Lynch & Co. Inc.
- Mounce Automotive
- OSF HealthCare System
- Peoria Area Convention & Visitors Bureau
- Peoria Area World Affairs Council
- Ronald L. Henderson, CPA
- Turnkey Processing Solutions, LLC

Slane College of

Communications & Fine Arts

Baccalaureate graduates interned at 68 different employers.

Employers with 2 or more registered interns:

- **Bradley University**
- Chicago Auto Show
- **COUNTRY** Financial
- Fox Sports Radio
- Greater Peoria Economic Development Council
- Greater Peoria LISC
- iHeart Media
- Los Angeles Dodgers
- NBC Universal Inc./The Olympics
- Peoria Riverfront Museum
- Platform Media Group
- Roserock Films
- State Representative Ryan Spain
- The Price is Right
- W.D. Boyce Council, Boy Scouts of America
- WCIC
- White House Black Market

College of

Education & Health Sciences

Baccalaureate graduates interned at 12 different employers.

Employers with 2 or more registered interns:

- **Bradley University**
- Peoria Area Chamber of Commerce

Caterpillar College of

Engineering & Technology

Baccalaureate graduates interned at 34 different employers.

Employers with 2 or more registered interns:

- Archer Daniels Midland Company
- BorgWarner Inc.
- **Bradley University**
- F.E. Moran
- Farnsworth Group
- Gardner Denver, Inc.
- Honda R&D Americas, Inc.
- Kohler Company
- Peoria County Highway Department

Liberal Arts & Sciences

Baccalaureate graduates interned at 31 different employers.

Employers with 2 or more registered interns:

- **Bradley University**
- Children's Home Association of Illinois
- Gergens Sleep of Illinois
- OSF HealthCare System
- SC2 Supply Chain Services & Solutions
- Washington University

Activity	Number of Employers
AJF = After Job Fair Interview	64
CE = Career Event	97
FJF = Fall Job & Internship Fair	203
IP = Industry Panel	8
IS = Information Session	10
NF = Nursing & Physical Therapy Career Fair	40
OCI = On Campus Interviews	19
PF = Part-Time Employment Expo	55
SJF = Spring Job & Internship Fair	165
Total Unduplicated	389

The following list includes employers who visited campus and participated in events.

Employer	Activity
360 Yield Center	FJF
Advanced Media Partners	FJF, SJF
Advanced Medical Transport of Central Illinois	SJF
Advanced Technology Services (ATS)	CE, FJF, SJF
Advocate Health Care	NF
Advocates for Access	FJF
Aerotek	CE, FJF, SJF
Alberici	AJF, CE, IS, FJF
Aldridge Electric, Inc.	AJF, FJF
All American Exterior Solutions	FJF, SJF
Allegion - LCN Closers	CE, FJF
Allendale Association	FJF, SJF
Alpha Media LLC	FJF, PF, SJF
ALSAC-St. Jude Children's Research Hospital	CE
AMC Theatres	CE
Amdocs	FJF
Ameren Corporation	CE, FJF
Ameritas Life Insurance Corporation	FJF, SJF
Aperion Care	NF
Apostolic Christian Skylines	PF
Aptitive	FJF
ARAMARK	FJF, PF
ARC Design Resources, Inc.	FJF, SJF
ArcBest	AJF, FJF,
Archer Daniels Midland Company (ADM)	CE, FJF, IP

 $AJF = After\ Job\ Fair\ Interview\ \bullet\ FJF = Fall\ Job\ Fair\ \bullet\ IS = Information\ Session\ \bullet\ NF = Nursing\ and\ Physical\ Therapy\ Job\ Fair\ OCI = On\ Campus\ Interview\ \bullet\ PF = Part-Time\ Employment\ Expo\ \bullet\ SJF = Spring\ Job\ Fair\ Property Fair\ Propert$

Employer	Activity
ARi (Automotive Robotics Inc.)	FJF, SJF
ART, Inc.	CE
Astec Mobile Screens, Inc.	AJF, FJF, SJF
Athletic & Therapeutic Institute (ATI Physical Therapy)	NF
Athletico	NF
Autism Services Group	CE
AutonomouStuff	SJF
Auto-Owners Insurance	CE, FJF, OCI, SJF
Avanti's Ristorantes	PF
Avionos	AJF, FJF
AXA Advisors, LLC	AJF,
Azer Clinic	NF
Baby Fold (The)	SJF
Baker Tilly Virchow Krause, LLP	CE, FJF, OCI
Banana Republic	PF
Barnhart Crane & Rigging Co.	FJF, SJF
Barton Malow Company	FJF
Bass Pro Shops	PF
Bastian Solutions	SJF
Baxter & Woodman Inc.	FJF
Belcan, LLC	CE, FJF, SJF
BenchMark Rehab Partners	NF
Berger Excavating Contractors, Inc.	FJF
Bi-County Special Education Cooperative	FJF
BJC HealthCare	NF
BKD, LLP	CE
Black & Veatch	CE
Blackshor Site Services, Inc.	AJF, PF
Blattner Energy, Inc.	AJF, FJF
BMM Logistics, Inc.	FJF, SJF
BMP Special Education Cooperative	NF
BossTek	AJF, CE, SJF
Boys & Girls Clubs of Greater Peoria, Inc.	SJF
Bradley University	AJF, PF
Brighton Collectibles	PF
Buckle	SJF
Builtech Services, LLC	FJF
Burwood Group, Inc.	CE
C.H. Robinson	CE, FJF
C.O.R.E. Fitness and Boxing Club	PF

Employer	Activity
California Department of Tax and Fee Administration	FJF
Camp of Champions USA	CE, SJF
Capgemini	SJF
Carle Foundation Hospital	NF
Carus Corporation	CE, FJF
Caterpillar Inc.	CE, FJF, IP, OCI, PF, SJF
CBS4 (WHBF-TV) - Nexstar Broadcasting Inc.	FJF
CDW	CE, SJF
CEFCU	FJF, SJF
Center for Prevention of Abuse	CE, SJF
Central States Media	CE
CGN Global	FJF
Chastain & Associates LLC	SJF
Chestnut Health Systems	FJF, NF, SJF
Chick-fil-A	AJF, PF
Children's Home Association of Illinois	FJF, SJF
Christopher Glass & Aluminum	FJF, SJF
Circle 8 Logistics	FJF, SJF
City of Elmhurst	CE
City of Peoria	CE, FJF, SJF
City Year	CE, IS
Clayco, Inc.	AJF, FJF
CliftonLarsonAllen LLP	AJF, FJF, IP
Clune Construction Co.	FJF, SJF
CNH Industrial	CE, FJF
Code Ninjas	AJF, PF
College Nannies + Sitters + Tutors	PF
Collins Aerospace	CE
Comfort Keepers	NF, PF
Common Place Family Learning Center	PF
Comprehensive Rehab, Inc.	NF
Concentric Integration	CE, FJF
Confluence Academies	SJF
CORE Construction	FJF
COUNTRY Financial	AJF, CE, FJF, OCI, SJF
Crawford, Murphy & Tilly, Inc.	FJF
Cummins Allison Corporation	FJF
Cutco/Vector Marketing Corporation	AJF, FJF, PF, SJF
CVS Health	PF
Cyient	CE, FJF, SJF

Employer	Activity
D.R. Horton Homes	AJF, FJF, SJF
David Vaughan Investments, Inc.	AJF, FJF
Dayton Freight Lines, Inc.	FJF, SJF
Decatur Memorial Hospital	NF
Deere & Company	AJF, CE, FJF
Deloitte	CE
Deublin Company	AJF, SJF
Dewberry Engineers Inc.	CE, FJF
DISTek Integration, Inc.	AJF, FJF
DJ4U Corp	PF
Dolton-Riverdale School District 148	SJF
Dot Foods, Inc.	AJF, FJF
Dunlap Community Unit School District 323	CE
DXC Technology	FJF, IS, OCI, SJF
Dynamic Manufacturing Inc.	FJF
Easterseals Central Illinois	NF
Eaton Corporation	FJF, SJF
Echo Global Logistics	FJF, SJF
EHS Solutions LLC	FJF
Eli Lilly and Company	AJF, CE, FJF
Emerald Performance Materials	FJF
EN Engineering, LLC	FJF, SJF
Enterprise Rent-A-Car Company	AJF, CE, FJF, OCI, SJF
Epic Systems Corporation	FJF
Eriksson Engineering Associate, Ltd.	FJF
Executive Construction Inc.	FJF
Express Employment Professionals	PF
F.E. Moran (The Moran Group)	SJF
F.H. Paschen, S.N. Nielsen, Inc.	FJF, SJF
Family Video	PF
Farmington Central CUSD 265	CE, SJF
Farnsworth Group, Inc.	CE
Fastenal Company	CE, FJF, PF, SJF
FCX Performance	SJF
FedEx Corporation	PF
Fehr-Graham & Associates	FJF, SJF
Ferguson Enterprises, LLC.	CE, FJF, IS, SJF
FHN	NF
First United Methodist Church - Peoria	PF
Float	CE, FJF, SJF

Employer	Activity
Fortress Bank (formerly First State Bank of Illinois)	AJF, FJF, PF
FOX Rehabilitation	NF
Gallagher Asphalt Corporation	AJF, FJF, SJF
Gardner Denver, Inc.	FJF, SJF
General Kinematics Corporation	FJF, SJF
George Allen Construction	FJF
Gilbane Building Company	FJF
Girls Light Our Way (GLOW)	CE
Glanbia Performance Nutrition	FJF
Glass Solutions, Inc.	AJF, FJF, SJF
Gone in 60 Escape Games	PF
Goodwill Industries of Central Illinois, Inc.	AJF, CE, FJF, SJF
Graycor Inc.	AJF, FJF, SJF
Greater Peoria Economic Development Council	CE
Greater Peoria Family YMCA	PF, SJF
Greenwood Project	IS, SJF
GROWMARK Inc.	CE, FJF
Habitat for Humanity of Greater Peoria Area	FJF
Hanley Flight & Zimmerman LLC	FJF, SJF
Hanson Professional Services, Inc.	FJF
Harmon, Inc.	FJF, OCI
HCL Technologies	AJF, FJF, SJF
Heart of Illinois United Way	CE
Heartland Bank & Trust Company	PF
Heddington Oaks- Peoria County	NF
Heinold Banwart, Ltd.	CE, FJF
Heritage Operations Group (formerly Heritage Enterprises)	NF
HNI HON Allsteel	AJF, CE, FJF, SJF
Honda R&D Americas, Inc.	AJF, FJF
Horizon Science Academy	SJF
Hospital Sisters Health System (HSHS)	CE, NF
hth companies	FJF
HUSCO International	AJF, FJF, SJF
Hy-Vee, Inc.	FJF
Illinois Central College	SJF
Illinois Constructors Corporation	AJF, FJF
Illinois Department of Children & Family Services (DCFS)	CE, FJF, SJF
Illinois Department of Corrections (IDOC)	CE
Illinois Department of Human Services Division of Mental Health	NF, SJF
Illinois Department of Juvenile Justice	SJF

 $AJF = After\ Job\ Fair\ Interview\ \bullet\ FJF = Fall\ Job\ Fair\ \bullet\ IS = Information\ Session\ \bullet\ NF = Nursing\ and\ Physical\ Therapy\ Job\ Fair\ OCI = On\ Campus\ Interview\ \bullet\ PF = Part-Time\ Employment\ Expo\ \bullet\ SJF = Spring\ Job\ Fair\ Job\ Fair\ Interview\ Int$

Employer	Activity
Illinois Department of Natural Resources	FJF, SJF
Illinois Department of Revenue	CE, FJF, SJF
Illinois Department of Transportation (IDOT)	CE, FJF, SJF
Illinois Guardianship & Advocacy Commission	CE
Illinois Math Academy	PF
Illinois Mutual Life Insurance	FJF, SJF
Illinois Valley Central Unit (IVC) District 321	SJF
IMEG Corp	CE, FJF, SJF
Independent Mechanical Industries, Inc.	FJF, SJF
INTEGRIS, LLC	CE
ISACorp/Illinois Student Assistance Commission	SJF
ITC, Inc.	CE, OCI
Ivy Rehab	NF
J.Crew Group, Inc.	PF
Jackson Hewitt Tax Service	PF
Jason's Deli	PF
Jay Goldberg Events & Entertainment	CE, SJF
Jewel-Osco	AJF, FJF, SJF
Jimmy John's	PF
JP Morgan Chase & Co.	CE
K.R. Miller Contractors, Inc.	SJF
Keith Engineering Design	CE
Kemp Manufacturing Company	CE
K-Five Construction	FJF, SJF
Kindred Healthcare, Inc.	NF
Kirby Risk Corporation	FJF, SJF
Knight E/A, Inc.	FJF
Kohler Company	AJF, FJF, SJF
Kumon Math & Reading Centers	AJF, PF
Kwikee, an SGSCO Company	SJF
LaSalle Network	CE
LendLease Corporation	FJF, IS
Leopardo Companies, Inc.	AJF, FJF
Levi, Ray & Shoup, Inc.	AJF, FJF, SJF
Liberty Mutual Insurance	FJF
Lincoln Prairie Behavioral Health Center	SJF
Lindsey Pollak, LLC.	CE
LSS-Lutheran Hillside Village	PF
Manhard Consulting, Ltd.	FJF
Marcfirst	FJF

Employer	Activity
Marco's Pizza	PF
Martin Engineering	CE
Maui Jim, Inc.	FJF, SJF
Maurer-Stutz, Inc.	SJF
McCarthy Building Companies, Inc.	AJF, FJF, SJF
McLean County Administrator's Office	NF
McLean County Unit School District 5	SJF
Memorial Health System - Springfield, IL	NF
Menards, Inc.	FJF
Mercedes Restaurants, Inc.	PF
Mexichem Specialty Resins, Inc.	AJF, CE, FJF, SJF
Michuda Construction, Inc.	FJF, SJF
Midwestern Securities Trading Company, LLC (mstc)	CE, FJF, SJF
Milwaukee Electric Tool Corporation	AJF, CE, FJF
Missouri Department of Transportation (MoDOT)	AJF, FJF, SJF
Modern Process Equipment Corporation	AJF, FJF, OCI
Modern Woodmen of America	SJF
Monarch Music Hall	IP
Morton Buildings, Inc.	FJF, SJF
Morton Industries, LLC	SJF
MPC Promotions (Caterpillar Merchandise Center)	PF
Mueller Company	SJF
Mythica Gaming	PF
Natural Fiber Welding	SJF
New Hudson Facades	FJF, SJF
Nexus - Indian Oaks Academy	SJF
Nexus - Onarga Academy	FJF
Northshore University HealthSystem	NF
Northwestern Mutual	CE, FJF, SJF
NPL Construction Co.	AJF, FJF
NTN Bearing Corporation	SJF
NTN-Bower Corporation	FJF
Nucor Buildings Group	FJF, SJF
Oberweis Dairy	PF
Office of the Comptroller of the Currency (OCC)	FJF
Omron Automation and Safety	SJF
OneMain Financial	FJF
OSF HealthCare System	CE, FJF, NF, PF, SJF
O'Shea Builders	FJF, SJF
Panduit	CE

Employer	Activity
Parker Hannifin Corporation	AJF, FJF
Pearl Companies	FJF, SJF
Pekin Insurance	CE, FJF, SJF
Peoria Area Chamber of Commerce	CE
Peoria Area World Affairs Council	PF
Peoria Civic Center	IP, PF
Peoria County Juvenile Detention Center	FJF, SJF
Peoria Ear, Nose & Throat Group	NF
Peoria Park District	СЕ
Peoria Public Schools District 150	AJF, CE, FJF, PF, SJF
Peoria Regional Office of Education Preschool For All	SJF
Peoria Riverfront Museum	PF, SJF
Petersen Health Care	PF
PetSmart Distribution Center	SJF
Pillar Management Solutions, Inc.	OCI
Pinnacle Actuarial Resources, Inc.	FJF
Plote Construction Inc.	FJF, SJF
PNC Financial Services Group, Inc.	CE
Porte Brown LLC	AJF, FJF
Pottstown Meat & Deli	PF
Power Construction	AJF, FJF
Precision Planting	AJF, CE, FJF
Princeville State Bank	PF
Priority PICC Solutions, LLC	NF
Produce Pro Software	CE, FJF, IP, OCI
Professional Therapy Services, Inc. (PTS)	NF
Progressive Insurance Corporation	CE, SJF
PT Solutions Physical Therapy	NF
Quest Charter Academy	SJF
Radio Flyer	AJF, FJF
Rafferty Construction, Inc.	AJF, FJF
Ram Tool Construction Supply Company	SJF
Renewal by Andersen	PF, SJF
ResCare, Inc.	NF
Richwoods High School	CE
Rite-Hite Corporation	FJF, OCI, SJF
RLI Corporation	CE, FJF, SJF
Rockwell Collins	OCI
Rohn Products, LLC	CE
RSM International Association	CE, FJF, SJF

Employer	Activity
RubinBrown, LLP	FJF
Running Central	PF
Saga Education	FJF
Sam's Club	FJF, SJF
Scot Forge	FJF
ScribeAmerica	NF, SJF
Shambaugh & Son, L.P.	FJF
Sherwin-Williams Company	FJF, SJF
Shive-Hattery, Inc.	SJF
Single Day T-Shirts	PF
Sloan	SJF
Sogeti	IP
Southern Illinois Healthcare	NF
Springfield Clinic	NF
Springfield Public School District 186	FJF
SSM Health Saint Louis University Hospital	NF
State Farm Insurance	AJF, CE, FJF, OCI, SJF
Stenstrom Companies	SJF
Stephen Ministries	FJF, SJF
Sterling Engineering	CE, FJF, SJF
Strand Associates, Inc.	CE, OCI
Structural Group	FJF, SJF
Swank Motion Pictures, Inc.	FJF, SJF
SWD Inc.	SJF
Swiss Precision Machining	FJF
Sylvan Learning Center	PF
Symptomatic Productions	IP
Target Corporation	AJF, CE, FJF, OCI, SJF
Technology Services Group	FJF, OCI
Tek Pak, Inc.	SJF
TEKsystems	CE
Terra Engineering, Ltd.	AJF, FJF
The Burke Group	FJF
The Center for Youth & Family Solutions	FJF
The GSI Group, Inc.	FJF, SJF
The Hill Group	FJF, SJF
The RoomPlace	SJF
The Salvation Army Eagle Crest Camp	SJF
Thomas Engineering Group, LLC	FJF, SJF
Titan International Inc	SJF

 $AJF = After\ Job\ Fair\ Interview\ \bullet\ FJF = Fall\ Job\ Fair\ \bullet\ IS = Information\ Session\ \bullet\ NF = Nursing\ and\ Physical\ Therapy\ Job\ Fair\ OCI = On\ Campus\ Interview\ \bullet\ PF = Part-Time\ Employment\ Expo\ \bullet\ SJF = Spring\ Job\ Fair\ Job\ Fair\ Interview\ Int$

Employer	Activity
TranSystems	FJF
TreeHouse Foods	FJF, SJF
Tribco Construction Services (of Ceco Concrete Construction)	AJF, FJF,
Turner Construction Company	AJF, CE, FJF, IS
U.S. Army/U.S. Army Reserves	CE, FJF
U.S. Census Bureau	SJF
U.S. Department of Veteran Affairs	FJF
U.S. Dept of Justice / Federal Bureau of Prisons FCI Pekin	IS, NF
U.S. Marine Corps	FJF, OCI, SJF
U.S. Navy	FJF, NF
U.S. Peace Corps	CE, FJF, IS
ULINE	AJF, FJF, SJF
Union Hospital, Inc.	NF
United Insulated Structures Corp.	AJF, FJF, SJF
United States Alliance Fire Protection, Inc. (USA Fire Protection, Inc.)	FJF
UnityPoint Health	FJF, NF
Univar	AJF, FJF
University of Iowa Hospitals and Clinics	NF
University of Wisconsin	IS
US Foods	CE
Vactor Manufacturing	SJF
VelocityEHS	CE
Volt Workforce Solutions	FJF, PF, SJF
Vonachen Services Inc.	PF
Vulcan Materials Company	AJF, FJF
W.D. Boyce Council, Boy Scouts of America	PF, SJF
Wahl Clipper	FJF
Walgreens	SJF
WaterScience BioTech, Inc.	CE, SJF
WBK Engineering, LLC	CE, FJF
WCIC	FJF, SJF
WEEK-TV 25 News/ Heart of Illinois ABC	FJF, SJF
Wells and Wells Construction, Inc.	SJF
Westermeyer Industries Inc.	AJF, SJF
Western Specialty Contractors	AJF, FJF
WestPoint Financial Group - MassMutual Midwest	SJF
Whiting-Turner Contracting Company	AJF, FJF
Wight & Company	FJF
Willett, Hofmann & Associates	OCI
William Charles Construction	FJF, SJF

Employer	Activity
WMBD/WYZZ TV - Nexstar Broadcasting, Inc.	SJF
WTVP - TV	SJF
YASH Technologies	FJF, SJF
Yetter Manufacturing Inc.	SJF

COLLEGES AND UNIVERSITIES OF ALL GRADUATES CONTINUING EDUCATION

Aurora University Ball State University

Bowling Green State University

Bradley University Campbell University

Chamberlain College of Nursing Chicago-Kent College of Law

Clemson University

Concordia University Chicago

DePaul University Des Moines University Eastern Illinois University Florida State University George Mason University Illinois Central College Illinois State University

Indiana University Robert H. McKinney School

of Law

Indiana University School of Medicine

Iowa State University John Marshall Law School Lindenwood University Loyola University Chicago Maryville University

Mayo Medical School Mercer University

Methodist College of Nursing

Midwestern University Missouri State University Mount Mary College

Neighborhood Playhouse School of the Theatre

North Carolina State University - Raleigh

North Central College Northern Illinois University Northwestern University

Northwestern University Feinberg School of

Medicine

Philadelphia College of Osteopathic Medicine

Quincy University

Rosalind Franklin University of Medicine and

Southern Illinois University - Carbondale

St. Ambrose University

St. Louis University

Texas A&M University - College Station

Texas Tech University

Trevecca Nazarene University

University of Arizona

University of Arkansas

University of California - Berkeley University of Central Florida University of Central Missouri

University of Chicago University of Dayton University of Denver

University of Illinois - Chicago

University of Illinois - Urbana Champaign University of Illinois College of Medicine at

Peoria

University of Iowa University of Kentucky University of La Verne

University of Michigan - Ann Arbor University of Nebraska - Lincoln University of Pennsylvania University of St. Thomas University of Tampa University of Texas - Austin

University of Wisconsin - Green Bay University of Wisconsin - Madison Washington University in St. Louis