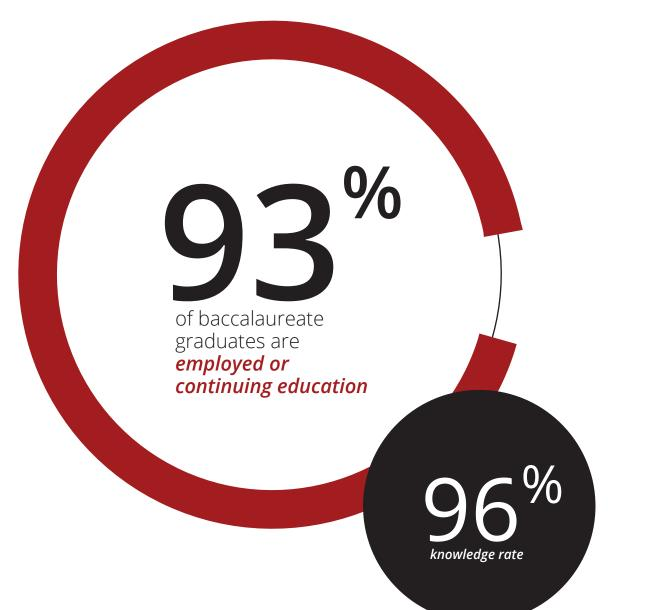
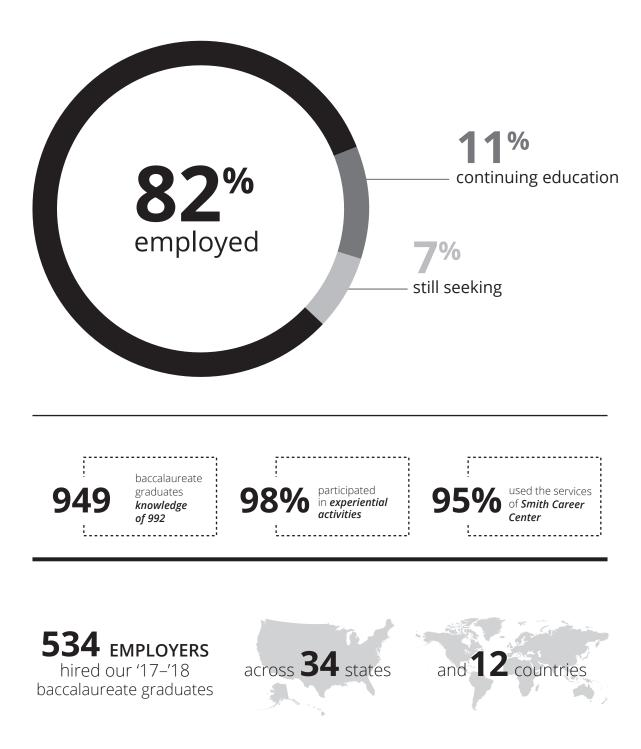
# 2017–2018 FIRST DESTINATION STUDY



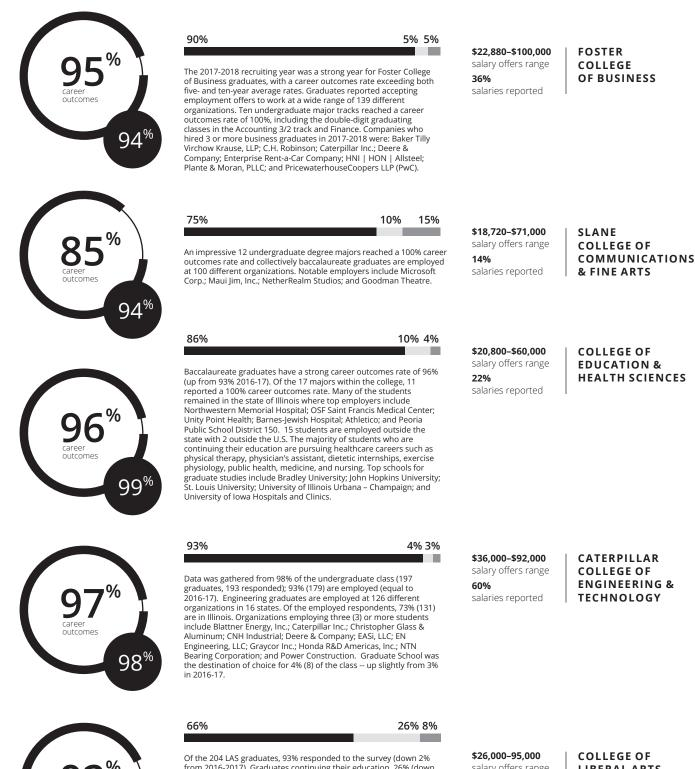


JOE BATTELLINE-Associate Director JUDY BROWN-Administrative Support KRYSTLE DORSEY-Assistant Director HANNAH GODSIL-Administrative Support LISA HINTHORN-Administrative Support DAVE KOKANDY-Assistant Director TESS MARCORDES-Graduate Assistant KRISTINA MONTELONGO-Assistant Director JANET PESEK-Administrative Support BROOKE POLING-Graduate Assistant KIRSTIN RINGEL-Administrative Support RICK SMITH, PH.D.-Senior Director of Employer Services JEAN BERRY-Administrative Support JESSICA DEPKE-Graduate Assistant KIM DUNN-Assistant Director KEN HARDING-Director of Employer Testing DAWN KOELTZOW-Director of the Springer Center for Internships CARMEN KREMITZKI-Assistant Director SANDRA MCREMOTT-Director of Employer Services DYLAN PASHKE-Graphic Designer SARAH PETERS-Administrative Support HANNAH RAMLO-Graduate Assistant DAVID SCHWARTZ-Associate Director, Springer Center for Internships

# 2017–2018 BACCALAUREATE GRADUATES FIRST DESTINATION STUDY EXECUTIVE SUMMARY



# 2017–2018 BACCALAUREATE GRADUATES



Of the 204 LAS graduates, 93% responded to the survey (down 2% from 2016-2017). Graduates continuing their education, 26% (down 3% from 2016-2017), will do so at 32 schools in 13 states, Puerto Rico, and Trinidad. Notable areas of study include Medical-related (12), Social Work (6), Law-related (4), Chemistry related (3), English (3), Psychology-related (2), Biological Sciences (2), and Library and Information Science (2). Sixty-six percent of graduates (66%, up 3% from 2016-2017) indicated they are employed. Many of the employed graduates plan to remain in Illinois, a rate of 68%; while 32% are headed to other locations including 13 states and 6 countries including Finland; China; Morocco; United Arab Emirates; Denmark; and the United Kingdom.

\$26,000-95,000salary offers range26%salaries reported

#### COLLEGE OF LIBERAL ARTS & SCIENCES

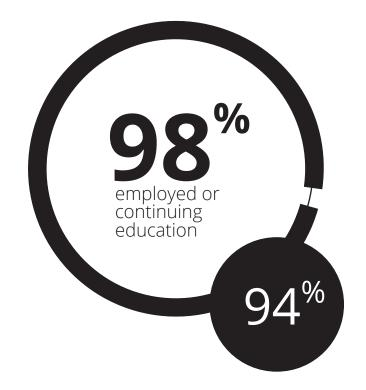
Knowledge Rate
 Employed

Continuing Education
 Still Seeking

93%

career outcomes

# 2017–2018 MASTERS & DOCTORAL GRADUATES

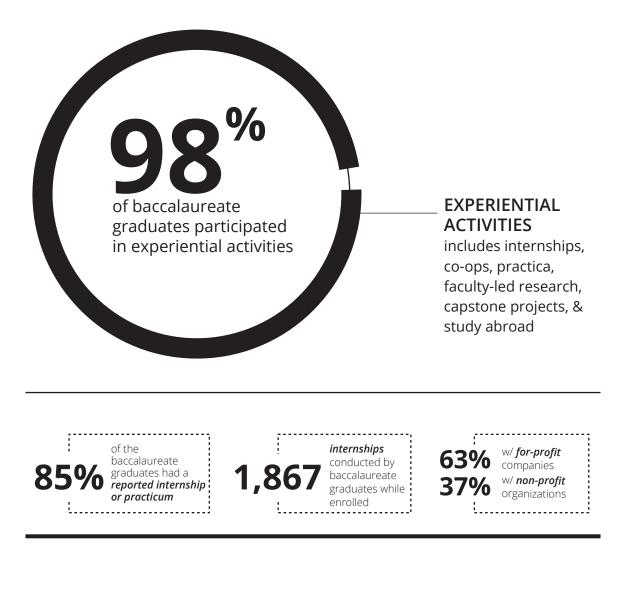


| 5% | 2% | 2% | <b>\$35,000-\$150,000</b><br>salary offers range<br><b>20%</b> salaries<br>reported | GRADUATE<br>SCHOOL |
|----|----|----|---|--------------------|
|----|----|----|---|--------------------|



Knowledge Rate
 Employed
 Continuing Education
 Still Seeking

# 2017–2018 BACCALAUREATE GRADUATES EXPERIENTIAL ACTIVITIES & INTERNSHIP SUMMARY

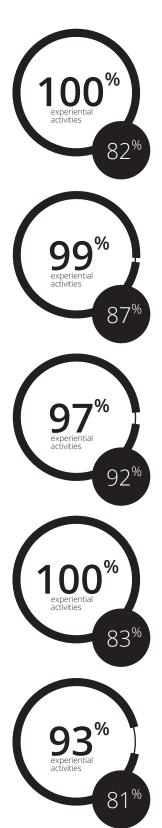


633 EMPLOYERS hosted our '17-'18

baccalaureate graduates as interns while enrolled



# 2017–2018 BACCALAUREATE GRADUATES EXPERIENTIAL ACTIVITIES & INTERNSHIPS



#### 93%

Graduates had a strong experiential activity rate of 100%. Every senior business student undertakes the Senior Capstone project. Experiential activities occur in a variety of courses, including: Co-op/Internship in Business, Business Practicum, Strategic Management, Senior Consulting Project, Independent Studies, Seminars, Marketing Research II, Experiential Learning in Professional Sales, Study Abroad, etc. Some of the top internship employers reported to the Smith Career Center include: Caterpillar Inc., Northwestern Mutual, Enterprise Rent-A-Car Company, Ronald L. Henderson, CPA, American Pest Control Inc., PricewaterhouseCoopers LLP, CliftonLarsonAllen LLP, and Fastenal Company.

#### 60%

Graduates had a strong experiential activity rate of 99%. Students participated in courses such as: Co-op/Internship in CFA, Hollywood Internship, PR Case Studies, Advertising Campaigns, Theatre Practicum, Interactive Media Practicum, Animation Capstone, BFA Seminars, Forensics, Study Abroad, etc. Some of the top internship employers reported to the Smith Career Center include: Caterpillar Inc., Chicago Auto Show, F84 Games/Floor 84 Studio, Jump Trading Simulation and Education Center, Maui Jim, Inc., NBC Universal Inc./The Olympics, Peoria Area Chamber of Commerce, W.D. Boyce Council, Boy Scouts of America, and WEEK-TV 25 News/ Heart of Illinois ABC.

#### 71%

Graduates had a strong experiential activity rate of 97%. Students participated in courses such as: Co-op/Internship in EHS, Nursing Externships, Novice/Student Teaching, Hospitality Practicum, Retail Merchandising Practicum, Study Abroad, Practicum in Nutrition and Dietetics, etc. The various Practicum placements were coordinated by the departments. Some of the top internship employers reported to the Smith Career Center include: Everyday Discoveries Preschool & Daycare, Global Medical Training, Heart of Illinois Special Recreation Association, Learfield/Bradley Sports Properties, MDA Summer Camp, OSF Saint Francis Medical Center, ScribeAmerica, and UnityPoint Health – Methodist.

#### 100%

Graduates had a strong experiential activity rate of 100%. Students participated in courses such as: Senior Capstone Projects, Design Projects, Engineering Co-op, Engineering Internships, Study Abroad, etc. Senior projects are industry supported real problems for which the student teams provide engineering solutions. Students also conducted co-ops and internships. Some of the top internship employers reported to the Smith Career Center include: Belcan Corporation, Caterpillar Inc., Cyient, Gardner Denver, Inc., Illinois Department of Transportation, Kohler Company, Power Construction, SC2 - Supply Chain Services & Solutions, and Volt Workforce Solutions.

#### 67%

Graduates had a strong experiential activity rate of 93%. Students participated in courses such as: Co-op/Internship in LAS, Supervised Research, Community Service Practicum, Social Work Practicum, Washington Center, Professional Practicum in Computer Science, Department of State Internship, Capstone Projects, Study Abroad, etc. Practicum placements were coordinated by faculty members in various departments. Some of the top internship employers reported to the Smith Career Center include: Archer Daniels Midland, Caterpillar Inc., CVS, Facet Technologies, Global Medical Training, Midwest Orthopedic Center, OSF HealthCare System, OSF Saint Francis Medical Center, PhysAssist Scribes, Inc., and ScribeAmerica.

#### FOSTER COLLEGE OF BUSINESS

7%

40%

29%

33%

#### SLANE COLLEGE OF COMMUNICATIONS & FINE ARTS

#### COLLEGE OF EDUCATION & HEALTH SCIENCES

#### CATERPILLAR COLLEGE OF ENGINEERING & TECHNOLOGY

#### COLLEGE OF LIBERAL ARTS & SCIENCES

O Experiential activities rate

- Reported Internship/Practicum
- Paid Internship

 Unpaid Internship
 \*Paid vs Unpaid hourly wage data are only collected on registered interns only

# TABLE OF CONTENTS

| Executive Summary  |
|--|
| Baccalaureate Degree Career Outcomes 2017-2018                                   |
| Baccalaureate Degree Career Outcomes 2008-2018                                   |
| Baccalaureate Average Rates By College4  |
| Baccalaureate Career Outcomes By Major   |
| Business   |
| Communications & Fine Arts   |
| Education & Health Sciences7   |
| Engineering & Technology   |
| Liberal Arts & Sciences  |
| Graduate School Career Outcomes 2017-201811                                      |
| Graduate School Career Outcomes 2008-201811                                      |
| Graduate School Career Outcomes By Major 2017-2018                               |
| Salary Offers 2017-201814  |
| Business14   |
| Communications & Fine Arts   |
| Education & Health Sciences16  |
| Engineering & Technology17   |
| Liberal Arts & Sciences  |
| Graduate School  |
| Employment Highlights Of Baccalaureate Graduates                                 |
| Top Employers Of 2017-2018   |
| Baccalaureate Degree Recipients  |
| Graduate Degree Recipients   |
| Top Employers By College And Graduate School                                     |
| Employers Of All Baccalaureate And Graduate School Graduates                     |
| Experiential Activities Highlights Of Baccalaureate Graduates                    |
| Top Intern Employers Of All Baccalaureate And Graduate School Graduates          |
| Reported Internships Top Employers By College And Graduate School                |
| Reported Internship Employers Of All Baccalaureate And Graduate School Graduates |
| Employers Recruiting On Campus 2017-2018   |
| Colleges And Universities Of All Graduates Continuing Education                  |

### **EXECUTIVE SUMMARY**

#### **Scope and Methodology**

This report includes data about the August 2017, December 2017, and May 2018 Bradley University baccalaureate and graduate degree recipients. The study utilizes data from 96% of all baccalaureate degree recipients and 94% of all advanced degree recipients. Data was collected from students via graduation fair surveys, online surveys, telephone and email solicitations, alumni records, social media research, and input from faculty, staff, and employers. Data collection began in August 2017 and concluded in December 2018.

#### **Career Outcomes and Knowledge Rate**

The Bradley University career outcomes rate for the 2017-2018 baccalaureate graduating class is 93%. This is comparable to both our five (93%) and ten year (92%) and 1% higher than our 2016-2017 career outcomes rate of 92%. The career outcomes rate is calculated by dividing the number of students who are employed or continuing their education by the total number of students about whom we have information. We successfully contacted, surveyed, and/or researched 949 of our baccalaureate graduates which resulted in a 96% knowledge rate. The term "knowledge rate" defines the percentage of graduates for whom we have reasonable and verifiable information concerning the graduates' post-graduation career activities. Our knowledge rate is considerably higher than the national recommended minimum knowledge rate of 65%.

#### **Experiential Activities**

The Bradley University experiential activities rate for the 2017-2018 baccalaureate graduating class is 98%. This was calculated by tracking students' participation in opportunities such as: internships, co-ops, practica, faculty-led research, capstone projects and study abroad. For experiential learning, internships play a significant part. Of the 992 graduates, 85% had a career-related experience, such as an internship or practicum. Baccalaureate graduates interned with 633 different employers in 24 states and 11 countries.

#### Employers

Baccalaureate degree graduates were employed with 534 different employers in 34 states and 12 countries. The diversity found within this group is a benefit for our students. Employers with a strong recruiting presence on campus include: Caterpillar Inc., COUNTRY Financial, Deere & Company, Enterprise Rent-A-Car Company, Fastenal, HNI | HON | Allsteel, Hy-Vee Inc., OSF HealthCare System, Produce Pro Software, RLI Corporation, State Farm Insurance, Target Corporation, Turner Construction, U,S, Marine Corps, and WCIC.

#### **Smith Career Center**

95% of baccalaureate graduates used the services of the Smith Career Center while attending Bradley University. In 2017-2018 we provided 61 workshops for ALL students and 74 presentations to classes or groups. Career Advisors met one-on-one with 2,221 students (unique) for a total of 4,441 appointments. The Smith Career Center remained a top source of job leads for accepted positions when students utilized resources such as internships, job fairs, and Bradley netWORK.

#### **Standards and Protocols**

The terminology, standards, and protocols of the National Association of Colleges and Employers (NACE) are utilized throughout this study. NACE is the preeminent national organization focused on the employment of the college educated. In addition to these standards, the data collection, analysis and reporting of the Smith Career Center First Destination Study was internally audited in 2016.

Smith Career Center careers@bradley.edu (309) 677-2510

| College   | Graduates | # With Data | Knowledge<br>Rate | Employed | Continuing<br>Education | With Career<br>Outcomes |
|---|-----------|-------------|-------------------|----------|-------------------------|-------------------------|
| Foster College of Business                      | 217       | 205         | 94%               | 90%      | 5%                      | 95%                     |
| Slane College of Communications & Fine Arts     | 169       | 159         | 94%               | 75%      | 10%                     | 85%                     |
| College of Education & Health Sciences          | 205       | 202         | 99%               | 86%      | 10%                     | 96%                     |
| Caterpillar College of Engineering & Technology | 197       | 193         | 98%               | 93%      | 4%                      | 97%                     |
| College of Liberal Arts & Sciences              | 204       | 190         | 93%               | 66%      | 26%                     | 92%                     |
| ALL Baccalaureate Degrees                       | 992       | 949         | 96%               | 82%      | 11%                     | 93%                     |

### **BACCALAUREATE DEGREE CAREER OUTCOMES 2017-2018**

**Graduates** = total number of graduates in the college

With Data = the number of graduates about whom we have data

**Knowledge Rate** = the percentage of the graduates for whom we have career outcomes information

**Employed** = employed, military service, service organization, artistic pursuits, fellowship, or own venture

Continuing Education = enrolled in graduate programs, professional school, specialized training programs, teacher certification, or second Bachelor's degree

**Career Outcomes** = the sum of % Employed and % Continuing Education

(Due to rounding, the % Career Outcomes does not always equal the sum of % Employed and % Continuing Education)

| College   | 2008-09 | 2009-10 | 2010-11 | 2011-12 | 2012-13 | 2013-14 | 2014-15 | 2015-16 | 2016-17 | 2017-18 |
|---|---------|---------|---------|---------|---------|---------|---------|---------|---------|---------|
| Foster College of Business                      | 86%     | 91%     | 94%     | 96%     | 95%     | 92%     | 92%     | 94%     | 92%     | 95%     |
| Slane College of Communications & Fine Arts     | 78%     | 77%     | 81%     | 88%     | 88%     | 92%     | 90%     | 92%     | 84%     | 85%     |
| College of Education & Health Sciences          | 96%     | 90%     | 93%     | 97%     | 90%     | 98%     | 95%     | 93%     | 93%     | 96%     |
| Caterpillar College of Engineering & Technology | 82%     | 94%     | 96%     | 98%     | 96%     | 95%     | 93%     | 93%     | 96%     | 97%     |
| College of Liberal Arts & Sciences              | 86%     | 86%     | 91%     | 95%     | 91%     | 88%     | 88%     | 91%     | 92%     | 92%     |
| ALL Baccalaureate Degrees                       | 87%     | 88%     | 91%     | 95%     | 92%     | 93%     | 92%     | 93%     | 92%     | 93%     |

### BACCALAUREATE DEGREE CAREER OUTCOMES 2008-2018

## BACCALAUREATE AVERAGE RATES BY COLLEGE

| College   | Five Year Average<br>2014-2018 | Ten Year Average<br>2009-2018 |
|---|--------------------------------|-------------------------------|
| Foster College of Business                      | 93%                            | 93%                           |
| Slane College of Communications & Fine Arts     | 89%                            | 86%                           |
| College of Education & Health Sciences          | 95%                            | 94%                           |
| Caterpillar College of Engineering & Technology | 95%                            | 94%                           |
| College of Liberal Arts & Sciences              | 90%                            | 90%                           |
| ALL Baccalaureate Degrees                       | 93%                            | 92%                           |

| Foster College of Business                            | Graduates | # With Data | Knowledge<br>Rate | Employed | Continuing<br>Education | With Career<br>Outcomes |
|---|-----------|-------------|-------------------|----------|-------------------------|-------------------------|
| Accounting  | 31        | 29          | 94%               | 78%      | 15%                     | 93%                     |
| Accounting 3/2  | 32        | 29          | 91%               | 100%     | 0%                      | 100%                    |
| Actuarial Science - Business                          | 4         | 4           | 100%              | 75%      | 0%                      | 75%                     |
| Business - Economics                                  | 6         | 6           | 100%              | 83%      | 17%                     | 100%                    |
| Entrepreneurship                                      | 2         | 2           | 100%              | 100%     | 0%                      | 100%                    |
| Finance   | 28        | 24          | 86%               | 92%      | 8%                      | 100%                    |
| International Business                                | 8         | 8           | 100%              | 100%     | 0%                      | 100%                    |
| Management & Administration Human Resource Management | 1         | 1           | 100%              | 100%     | 0%                      | 100%                    |
| Management and Leadership                             | 29        | 28          | 97%               | 93%      | 0%                      | 93%                     |
| Management and Leadership Business Law                | 1         | 1           | 100%              | 100%     | 0%                      | 100%                    |
| Management and Leadership Human Resource Management   | 12        | 12          | 100%              | 92%      | 0%                      | 92%                     |
| Management and Leadership Legal Studies               | 3         | 3           | 100%              | 67%      | 33%                     | 100%                    |
| Management Information Systems                        | 14        | 14          | 100%              | 93%      | 0%                      | 93%                     |
| Marketing   | 23        | 21          | 91%               | 81%      | 5%                      | 86%                     |
| Marketing Global Supply Chain Management              | 7         | 7           | 100%              | 86%      | 0%                      | 86%                     |
| Marketing Professional Selling                        | 9         | 9           | 100%              | 89%      | 11%                     | 100%                    |
| Marketing Social Media Marketing                      | 6         | 6           | 100%              | 100%     | 0%                      | 100%                    |
| Quantitative Finance 3/2                              | 1         | 1           | 100%              | 100%     | 0%                      | 100%                    |
| Total   | 217       |             |                   |          |                         |                         |

| Slane College of Communications & Fine Arts    | Graduates | # With Data | Knowledge<br>Rate | Employed | Continuing<br>Education | With Career<br>Outcomes |
|--|-----------|-------------|-------------------|----------|-------------------------|-------------------------|
| Art Education K-12                             | 2         | 2           | 100%              | 100%     | 0%                      | 100%                    |
| Art History                                    | 1         | 1           | 100%              | 0%       | 0%                      | 0%                      |
| BFA in Studio Art Drawing                      | 1         | 1           | 100%              | 100%     | 0%                      | 100%                    |
| BFA in Studio Art Painting                     | 2         | 1           | 50%               | 100%     | 0%                      | 100%                    |
| Communication Advertising                      | 12        | 11          | 92%               | 90%      | 10%                     | 100%                    |
| Communication Journalism                       | 5         | 5           | 100%              | 80%      | 20%                     | 100%                    |
| Communication Organizational Communication     | 15        | 14          | 93%               | 71%      | 21%                     | 93%                     |
| Communication Public Relations                 | 27        | 27          | 100%              | 73%      | 15%                     | 88%                     |
| Communication Sports Communication             | 23        | 23          | 100%              | 86%      | 9%                      | 95%                     |
| Communication Television Arts                  | 14        | 12          | 86%               | 67%      | 0%                      | 67%                     |
| Interactive Media                              | 6         | 5           | 83%               | 40%      | 20%                     | 60%                     |
| Interactive Media Animation                    | 2         | 2           | 100%              | 50%      | 0%                      | 50%                     |
| Interactive Media Animation and Visual Effects | 9         | 9           | 100%              | 63%      | 0%                      | 63%                     |
| Interactive Media Game Design                  | 15        | 14          | 93%               | 79%      | 0%                      | 79%                     |
| Interactive Media Web and Application Design   | 1         | 1           | 100%              | 100%     | 0%                      | 100%                    |
| Music  | 3         | 3           | 100%              | 67%      | 0%                      | 67%                     |
| Music & Entertainment Industry                 | 1         | 1           | 100%              | 0%       | 100%                    | 100%                    |
| Music Business                                 | 4         | 4           | 100%              | 100%     | 0%                      | 100%                    |
| Music Education Instrumental                   | 1         | 0           | 0%                | 0%       | 0%                      | 0%                      |
| Music Education Vocal                          | 1         | 1           | 100%              | 100%     | 0%                      | 100%                    |
| Music Performance Band/Orch Inst               | 2         | 2           | 100%              | 0%       | 100%                    | 100%                    |
| Studio Art Drawing                             | 2         | 2           | 100%              | 50%      | 0%                      | 50%                     |
| Studio Art Graphic Design                      | 14        | 13          | 93%               | 85%      | 0%                      | 85%                     |
| Theatre Arts Performance                       | 5         | 4           | 80%               | 100%     | 0%                      | 100%                    |
| Theatre Arts Production                        | 1         | 1           | 100%              | 100%     | 0%                      | 100%                    |
| Total  | 169       |             |                   |          |                         |                         |

| College of Education & Health Sciences           | Graduates | # With Data | Knowledge<br>Rate | Employed | Continuing<br>Education | With Career<br>Outcomes |
|--|-----------|-------------|-------------------|----------|-------------------------|-------------------------|
| Community Wellness                               | 7         | 7           | 100%              | 86%      | 0%                      | 86%                     |
| Early Childhood Education ESL Endorsement        | 9         | 9           | 100%              | 100%     | 0%                      | 100%                    |
| Elementary Education ESL Endorsement             | 25        | 25          | 100%              | 96%      | 0%                      | 96%                     |
| Elementary Education Fine Arts                   | 1         | 1           | 100%              | 100%     | 0%                      | 100%                    |
| Family & Consumer Sciences                       | 5         | 5           | 100%              | 80%      | 0%                      | 80%                     |
| Family & Consumer Sciences Secondary Ed          | 1         | 1           | 100%              | 100%     | 0%                      | 100%                    |
| FCS Dietetics                                    | 8         | 8           | 100%              | 13%      | 88%                     | 100%                    |
| FCS Hospitality Leadership                       | 11        | 11          | 100%              | 100%     | 0%                      | 100%                    |
| FCS Retail Merchandising                         | 5         | 5           | 100%              | 100%     | 0%                      | 100%                    |
| Health Science                                   | 35        | 34          | 97%               | 55%      | 42%                     | 97%                     |
| Learning Behavior Specialist I ESL Endorsement   | 1         | 1           | 100%              | 100%     | 0%                      | 100%                    |
| Learning Behavior Specialist I Special Education | 1         | 1           | 100%              | 100%     | 0%                      | 100%                    |
| Middle School Education English/Language Arts    | 1         | 1           | 100%              | 100%     | 0%                      | 100%                    |
| Middle School Education Mathematics              | 4         | 4           | 100%              | 100%     | 0%                      | 100%                    |
| Middle School Education Science                  | 2         | 2           | 100%              | 100%     | 0%                      | 100%                    |
| Nursing  | 78        | 77          | 99%               | 95%      | 0%                      | 95%                     |
| Nursing Accelerated                              | 11        | 10          | 91%               | 100%     | 0%                      | 100%                    |
| Total  | 205       |             |                   |          |                         |                         |

| Caterpillar College of Engineering & Technology | Graduates | # With Data | Knowledge<br>Rate | Employed | Continuing<br>Education | With Career<br>Outcomes |
|---|-----------|-------------|-------------------|----------|-------------------------|-------------------------|
| Civil Engineering                               | 41        | 38          | 93%               | 82%      | 11%                     | 92%                     |
| Construction                                    | 23        | 23          | 100%              | 100%     | 0%                      | 100%                    |
| Electrical Engineering                          | 25        | 25          | 100%              | 92%      | 4%                      | 96%                     |
| Electrical Engineering Computer Option          | 6         | 5           | 83%               | 100%     | 0%                      | 100%                    |
| Industrial Engineering                          | 13        | 13          | 100%              | 100%     | 0%                      | 100%                    |
| Manufacturing Engineering                       | 4         | 4           | 100%              | 100%     | 0%                      | 100%                    |
| Manufacturing Engineering Lean Manufacturing    | 9         | 9           | 100%              | 100%     | 0%                      | 100%                    |
| Manufacturing Engr Technology                   | 7         | 7           | 100%              | 100%     | 0%                      | 100%                    |
| Mechanical Engineering                          | 62        | 62          | 100%              | 94%      | 5%                      | 98%                     |
| Mechanical Engineering Bio-Medical Engineering  | 4         | 4           | 100%              | 75%      | 0%                      | 75%                     |
| Mechanical Engineering Energy                   | 3         | 3           | 100%              | 100%     | 0%                      | 100%                    |
| Total   | 197       |             |                   |          |                         |                         |

| College of Liberal Arts & Sciences                         | Graduates | # With Data | Knowledge<br>Rate | Employed | Continuing<br>Education | With Career<br>Outcomes |
|--|-----------|-------------|-------------------|----------|-------------------------|-------------------------|
| Actuarial Science - Mathematics                            | 2         | 2           | 100%              | 100%     | 0%                      | 100%                    |
| Biochemistry   | 3         | 2           | 67%               | 0%       | 50%                     | 50%                     |
| Biology  | 15        | 14          | 93%               | 71%      | 29%                     | 100%                    |
| Biology Cell & Molecular - Preprofession                   | 2         | 2           | 100%              | 0%       | 100%                    | 100%                    |
| BS/MS Biochemistry 4/1                                     | 2         | 2           | 100%              | 0%       | 100%                    | 100%                    |
| BS/MS Chemistry 4/1  | 3         | 3           | 100%              | 0%       | 100%                    | 100%                    |
| Chemistry  | 3         | 3           | 100%              | 67%      | 33%                     | 100%                    |
| Chemistry Business   | 1         | 1           | 100%              | 0%       | 100%                    | 100%                    |
| Chemistry Preprofessional                                  | 4         | 4           | 100%              | 25%      | 75%                     | 100%                    |
| Computer Information Systems                               | 6         | 6           | 100%              | 100%     | 0%                      | 100%                    |
| Computer Information Systems Software, Web & Comp Security | 6         | 6           | 100%              | 67%      | 0%                      | 67%                     |
| Computer Science   | 13        | 9           | 69%               | 89%      | 0%                      | 89%                     |
| Computer Science Computer Game Technology                  | 3         | 3           | 100%              | 67%      | 0%                      | 67%                     |
| Computer Science Mobile Computing                          | 2         | 2           | 100%              | 100%     | 0%                      | 100%                    |
| Computer Science Software/Web & Comp Security              | 4         | 2           | 50%               | 100%     | 0%                      | 100%                    |
| Criminal Justice Studies                                   | 9         | 8           | 89%               | 75%      | 25%                     | 100%                    |
| English  | 9         | 9           | 100%              | 86%      | 14%                     | 100%                    |
| English Creative Writing                                   | 11        | 11          | 100%              | 67%      | 33%                     | 100%                    |
| English Education (9-12)                                   | 4         | 4           | 100%              | 75%      | 0%                      | 75%                     |
| English Professional Writing                               | 1         | 1           | 100%              | 100%     | 0%                      | 100%                    |
| Environmental Science Biology                              | 1         | 1           | 100%              | 100%     | 0%                      | 100%                    |
| Foreign Language French                                    | 1         | 1           | 100%              | 100%     | 0%                      | 100%                    |
| Foreign Language Spanish                                   | 1         | 1           | 100%              | 100%     | 0%                      | 100%                    |
| Hist/Social Studies Ed (9-12)                              | 3         | 3           | 100%              | 67%      | 0%                      | 67%                     |
| History  | 7         | 7           | 100%              | 57%      | 14%                     | 71%                     |
| International Studies                                      | 7         | 7           | 100%              | 86%      | 14%                     | 100%                    |

| College of Liberal Arts & Sciences | Graduates | # With Data | Knowledge<br>Rate | Employed | Continuing<br>Education | With Career<br>Outcomes |
|------------------------------------|-----------|-------------|-------------------|----------|-------------------------|-------------------------|
| LAS-Economics                      | 1         | 1           | 100%              | 100%     | 0%                      | 100%                    |
| Mathematics                        | 2         | 2           | 100%              | 100%     | 0%                      | 100%                    |
| Mathematics Education (9-12)       | 1         | 1           | 100%              | 100%     | 0%                      | 100%                    |
| Medical Laboratory Science         | 3         | 3           | 100%              | 100%     | 0%                      | 100%                    |
| Philosophy                         | 1         | 0           | 0%                | 0%       | 0%                      | 0%                      |
| Physics                            | 1         | 1           | 100%              | 0%       | 0%                      | 0%                      |
| Political Science                  | 14        | 12          | 86%               | 67%      | 33%                     | 100%                    |
| Psychology                         | 39        | 38          | 97%               | 57%      | 35%                     | 92%                     |
| Social Work                        | 11        | 11          | 100%              | 45%      | 45%                     | 91%                     |
| Sociology                          | 7         | 6           | 86%               | 75%      | 0%                      | 75%                     |
| World Languages & Culture Spanish  | 1         | 1           | 100%              | 100%     | 0%                      | 100%                    |
| Total                              | 204       |             |                   |          |                         |                         |

|   | Graduates | # With Data | Knowledge Rate | Employed | Continuing<br>Education | With Career<br>Outcomes |
|---|-----------|-------------|----------------|----------|-------------------------|-------------------------|
| Foster College of Business                      | 75        | 70          | 93%            | 100%     | 0%                      | 100%                    |
| Slane College of Communications & Fine Arts     | 4         | 3           | 75%            | 33%      | 67%                     | 100%                    |
| College of Education & Health Sciences          | 48        | 46          | 96%            | 93%      | 2%                      | 96%                     |
| Caterpillar College of Engineering & Technology | 112       | 106         | 95%            | 95%      | 2%                      | 97%                     |
| College of Liberal Arts & Sciences              | 61        | 58          | 95%            | 95%      | 2%                      | 97%                     |
| Graduate School                                 | 300       | 283         | 94%            | 95%      | 2%                      | 98%                     |

#### **GRADUATE SCHOOL CAREER OUTCOMES 2017-2018**

#### **GRADUATE SCHOOL CAREER OUTCOMES 2008-2018**

|                      | 2008-09 | 2009-10 | 2010-11 | 2011-12 | 2012-13 | 2013-14 | 2014-15 | 2015-16 | 2016-17 | 2017-18 |
|----------------------|---------|---------|---------|---------|---------|---------|---------|---------|---------|---------|
| ALL Graduate Degrees | 98%     | 98%     | 92%     | 99%     | 95%     | 99%     | 99%     | 95%     | 98%     | 98%     |

Graduates = total number of graduates in the college

With Data = the number of graduates about whom we have data

**Knowledge Rate** = the percentage of the graduates for whom we have career outcomes information

Employed = employed, military service, service organization, artistic pursuits, fellowship, or own venture

**Continuing Education** = enrolled in graduate programs, professional school, specialized training programs, teacher certification, or second Bachelor's degree

Career Outcomes = the sum of % Employed and % Continuing Education

(Due to rounding, the % Career Outcomes does not always equal the sum of % Employed and % Continuing Education)

## **GRADUATE SCHOOL CAREER OUTCOMES BY MAJOR 2017-2018**

| Graduate School                                   | Graduates | # With Data | Knowledge<br>Rate | Employed | Continuing<br>Education | With Career<br>Outcomes |
|---|-----------|-------------|-------------------|----------|-------------------------|-------------------------|
| Accounting  | 1         | 1           | 100%              | 100%     | 0%                      | 100%                    |
| Accounting 3/2                                    | 32        | 29          | 91%               | 100%     | 0%                      | 100%                    |
| Biology   | 3         | 1           | 33%               | 100%     | 0%                      | 100%                    |
| BS/MS Biology 4/1                                 | 1         | 1           | 100%              | 0%       | 100%                    | 100%                    |
| Business Administration                           | 9         | 8           | 89%               | 100%     | 0%                      | 100%                    |
| Business Administration Executive Track           | 14        | 14          | 100%              | 100%     | 0%                      | 100%                    |
| Business Administration Finance                   | 6         | 6           | 100%              | 100%     | 0%                      | 100%                    |
| Business Administration Management                | 11        | 10          | 91%               | 100%     | 0%                      | 100%                    |
| Business Administration Marketing                 | 2         | 2           | 100%              | 100%     | 0%                      | 100%                    |
| Chemistry   | 3         | 3           | 100%              | 100%     | 0%                      | 100%                    |
| Civil Engineering                                 | 33        | 31          | 94%               | 90%      | 3%                      | 94%                     |
| Computer Information Systems                      | 6         | 6           | 100%              | 83%      | 0%                      | 83%                     |
| Computer Information Systems Computing Management | 2         | 2           | 100%              | 100%     | 0%                      | 100%                    |
| Computer Science                                  | 13        | 13          | 100%              | 100%     | 0%                      | 100%                    |
| Computer Science Intelligent Systems/Databases    | 10        | 10          | 100%              | 100%     | 0%                      | 100%                    |
| Computer Science Software Engineering             | 8         | 8           | 100%              | 100%     | 0%                      | 100%                    |
| Computer Science Web Technologies & Systems       | 5         | 5           | 100%              | 100%     | 0%                      | 100%                    |
| Counseling Clinical Mental Health                 | 4         | 4           | 100%              | 75%      | 0%                      | 75%                     |
| Counseling Professional School                    | 3         | 2           | 67%               | 100%     | 0%                      | 100%                    |
| Curriculum & Instruction                          | 7         | 7           | 100%              | 71%      | 14%                     | 86%                     |
| Doctor of Physical Therapy                        | 23        | 23          | 100%              | 100%     | 0%                      | 100%                    |
| Electrical Engineering                            | 20        | 19          | 95%               | 95%      | 0%                      | 95%                     |
| English   | 10        | 9           | 90%               | 89%      | 0%                      | 89%                     |
| Industrial Engineering                            | 7         | 7           | 100%              | 100%     | 0%                      | 100%                    |
| Leadership in Ed Admin                            | 1         | 1           | 100%              | 100%     | 0%                      | 100%                    |

| Graduate School               | Graduates | # With Data | Knowledge<br>Rate | Employed | Continuing<br>Education | With Career<br>Outcomes |
|-------------------------------|-----------|-------------|-------------------|----------|-------------------------|-------------------------|
| MA in Studio Art Painting     | 1         | 1           | 100%              | 0%       | 100%                    | 100%                    |
| MA Studio Art Printmaking     | 1         | 1           | 100%              | 0%       | 100%                    | 100%                    |
| MA Studio Art Sculpture       | 1         | 0           | 0%                | 0%       | 0%                      | 0%                      |
| Manufacturing Engineering     | 11        | 9           | 82%               | 100%     | 0%                      | 100%                    |
| Mechanical Engineering        | 41        | 40          | 98%               | 98%      | 3%                      | 100%                    |
| MFA in Studio Art Sculpture   | 1         | 1           | 100%              | 100%     | 0%                      | 100%                    |
| MS Nursing Administration     | 2         | 2           | 100%              | 100%     | 0%                      | 100%                    |
| MS Nursing Education          | 1         | 1           | 100%              | 100%     | 0%                      | 100%                    |
| Nonprofit Leadership          | 6         | 6           | 100%              | 100%     | 0%                      | 100%                    |
| RN/MSN Nursing Administration | 1         | 0           | 0%                | 0%       | 0%                      | 0%                      |
| Total                         | 300       |             |                   |          |                         |                         |

## GRADUATE SCHOOL CAREER OUTCOMES BY MAJOR 2017-2018

| Foster College of Business                            | # Employed | # Reporting<br>Salary | % Reporting<br>Salary | Low      | High      | Bradley<br>Average | National<br>Average |
|---|------------|-----------------------|-----------------------|----------|-----------|--------------------|---------------------|
| Accounting  | 21         | 9                     | 43%                   | \$29,120 | \$62,472  | \$51,270           | \$52,810            |
| Accounting 3/2  | 29         | 14                    | 48%                   | \$52,000 | \$75,972  | \$58,984           | \$53,517            |
| Actuarial Science - Business                          | 3          | 1                     | 33%                   | N/A      | N/A       | N/A                | \$57,424            |
| Business - Economics                                  | 5          | 1                     | 20%                   | N/A      | N/A       | N/A                | \$53,402            |
| Entrepreneurship                                      | 2          | 1                     | 50%                   | N/A      | N/A       | N/A                | \$51,304            |
| Finance   | 22         | 5                     | 23%                   | \$45,000 | \$62,500  | \$55,517           | \$55,811            |
| International Business                                | 8          | 0                     | 0%                    | N/A      | N/A       | N/A                | \$59,490            |
| Management & Administration Human Resource Management | 1          | 0                     | 0%                    | N/A      | N/A       | N/A                | \$42,904            |
| Management and Leadership                             | 25         | 11                    | 44%                   | \$24,000 | \$80,000  | \$44,909           | \$51,208            |
| Management and Leadership Business Law                | 1          | 0                     | 0%                    | N/A      | N/A       | N/A                | N/A                 |
| Management and Leadership Human Resource Management   | 11         | 2                     | 18%                   | N/A      | N/A       | N/A                | \$42,904            |
| Management and Leadership Legal Studies               | 2          | 0                     | 0%                    | N/A      | N/A       | N/A                | N/A                 |
| Management Information Systems                        | 13         | 3                     | 23%                   | \$40,000 | \$100,000 | \$63,333           | \$58,628            |
| Marketing   | 17         | 9                     | 53%                   | \$31,200 | \$66,000  | \$44,578           | \$46,160            |
| Marketing Global Supply Chain Management              | 6          | 3                     | 50%                   | \$36,000 | \$62,000  | \$46,000           | N/A                 |
| Marketing Professional Selling                        | 8          | 5                     | 63%                   | \$38,480 | \$63,500  | \$46,896           | \$49,374            |
| Marketing Social Media Marketing                      | 6          | 2                     | 33%                   | N/A      | N/A       | N/A                | \$48,550            |
| Quantitative Finance 3/2                              | 1          | 0                     | 0%                    | N/A      | N/A       | N/A                | \$62,546            |
| College   | 181        | 66                    | 36%                   | \$22,880 | \$100,000 | \$50,430           | N/A                 |

| Slane College of Communications & Fine Arts    | # Employed | # Reporting<br>Salary | % Reporting<br>Salary | Low      | High     | Bradley<br>Average | National<br>Average |
|--|------------|-----------------------|-----------------------|----------|----------|--------------------|---------------------|
| Art Education K-12                             | 2          | 0                     | 0%                    | N/A      | N/A      | N/A                | \$37,462            |
| BFA in Studio Art Drawing                      | 1          | 0                     | 0%                    | N/A      | N/A      | N/A                | \$35,331            |
| BFA in Studio Art Painting                     | 1          | 0                     | 0%                    | N/A      | N/A      | N/A                | \$35,331            |
| Communication Advertising                      | 9          | 1                     | 11%                   | N/A      | N/A      | N/A                | \$37,326            |
| Communication Journalism                       | 4          | 0                     | 0%                    | N/A      | N/A      | N/A                | \$33,782            |
| Communication Organizational Communication     | 10         | 2                     | 20%                   | N/A      | N/A      | N/A                | N/A                 |
| Communication Public Relations                 | 19         | 6                     | 32%                   | \$22,050 | \$50,000 | \$38,199           | \$37,326            |
| Communication Sports Communication             | 19         | 3                     | 16%                   | \$38,000 | \$48,000 | \$43,833           | N/A                 |
| Communication Television Arts                  | 8          | 1                     | 13%                   | N/A      | N/A      | N/A                | \$35,916            |
| Interactive Media                              | 2          | 0                     | 0%                    | N/A      | N/A      | N/A                | N/A                 |
| Interactive Media Animation                    | 1          | 0                     | 0%                    | N/A      | N/A      | N/A                | N/A                 |
| Interactive Media Animation and Visual Effects | 5          | 0                     | 0%                    | N/A      | N/A      | N/A                | N/A                 |
| Interactive Media Game Design                  | 11         | 1                     | 9%                    | N/A      | N/A      | N/A                | N/A                 |
| Interactive Media Web and Application Design   | 1          | 1                     | 100%                  | N/A      | N/A      | N/A                | N/A                 |
| Music  | 2          | 0                     | 0%                    | N/A      | N/A      | N/A                | \$37,391            |
| Music Business                                 | 4          | 0                     | 0%                    | N/A      | N/A      | N/A                | \$31,386            |
| Music Education Vocal                          | 1          | 0                     | 0%                    | N/A      | N/A      | N/A                | N/A                 |
| Studio Art Drawing                             | 1          | 1                     | 100%                  | N/A      | N/A      | N/A                | \$35,331            |
| Studio Art Graphic Design                      | 11         | 0                     | 0%                    | N/A      | N/A      | N/A                | \$40,498            |
| Theatre Arts Performance                       | 2          | 0                     | 0%                    | N/A      | N/A      | N/A                | \$26,877            |
| Theatre Arts Production                        | 1          | 0                     | 0%                    | N/A      | N/A      | N/A                | \$26,877            |
| College  | 115        | 16                    | 14%                   | \$18,720 | \$71,000 | \$40,758           | N/A                 |

| College of Education & Health Sciences           | # Employed | # Reporting<br>Salary | % Reporting<br>Salary | Low      | High     | Bradley<br>Average | National<br>Average |
|--|------------|-----------------------|-----------------------|----------|----------|--------------------|---------------------|
| Community Wellness                               | 6          | 1                     | 17%                   | N/A      | N/A      | N/A                | N/A                 |
| Early Childhood Education ESL Endorsement        | 9          | 0                     | 0%                    | N/A      | N/A      | N/A                | \$37,094            |
| Elementary Education ESL Endorsement             | 24         | 3                     | 13%                   | \$23,000 | \$30,000 | \$26,000           | \$37,094            |
| Elementary Education Fine Arts                   | 1          | 0                     | 0%                    | N/A      | N/A      | N/A                | \$37,094            |
| Family & Consumer Sciences                       | 4          | 0                     | 0%                    | N/A      | N/A      | N/A                | \$39,163            |
| Family & Consumer Sciences Secondary Ed          | 1          | 0                     | 0%                    | N/A      | N/A      | N/A                | \$37,094            |
| FCS Dietetics                                    | 1          | 0                     | 0%                    | N/A      | N/A      | N/A                | \$31,692            |
| FCS Hospitality Leadership                       | 11         | 1                     | 9%                    | N/A      | N/A      | N/A                | \$35,366            |
| FCS Retail Merchandising                         | 5          | 1                     | 20%                   | N/A      | N/A      | N/A                | N/A                 |
| Health Science                                   | 17         | 4                     | 24%                   | \$20,800 | \$50,000 | \$42,200           | N/A                 |
| Learning Behavior Specialist I ESL Endorsement   | 1          | 0                     | 0%                    | N/A      | N/A      | N/A                | \$41,321            |
| Learning Behavior Specialist I Special Education | 1          | 0                     | 0%                    | N/A      | N/A      | N/A                | \$41,321            |
| Middle School Education English/Language Arts    | 1          | 0                     | 0%                    | N/A      | N/A      | N/A                | \$37,094            |
| Middle School Education Mathematics              | 4          | 2                     | 50%                   | N/A      | N/A      | N/A                | \$37,094            |
| Middle School Education Science                  | 2          | 0                     | 0%                    | N/A      | N/A      | N/A                | \$37,094            |
| Nursing  | 72         | 24                    | 33%                   | \$40,000 | \$60,000 | \$50,930           | \$55,137            |
| Nursing Accelerated                              | 10         | 2                     | 20%                   | N/A      | N/A      | N/A                | \$55,137            |
| College  | 170        | 38                    | 22%                   | \$20,800 | \$60,000 | \$45,847           | N/A                 |

| Caterpillar College of Engineering & Technology | # Employed | # Reporting<br>Salary | % Reporting<br>Salary | Low      | High     | Bradley<br>Average | National<br>Average |
|---|------------|-----------------------|-----------------------|----------|----------|--------------------|---------------------|
| Civil Engineering                               | 31         | 19                    | 61%                   | \$41,600 | \$64,200 | \$56,116           | \$55,933            |
| Construction                                    | 23         | 16                    | 70%                   | \$42,500 | \$70,000 | \$60,048           | \$58,274            |
| Electrical Engineering                          | 23         | 17                    | 74%                   | \$50,000 | \$92,000 | \$64,969           | \$72,637            |
| Electrical Engineering Computer Option          | 5          | 3                     | 60%                   | \$67,000 | \$75,360 | \$72,120           | \$69,824            |
| Industrial Engineering                          | 13         | 9                     | 69%                   | \$47,500 | \$68,680 | \$60,313           | \$60,687            |
| Manufacturing Engineering                       | 4          | 2                     | 50%                   | N/A      | N/A      | N/A                | \$59,655            |
| Manufacturing Engineering Lean Manufacturing    | 9          | 1                     | 11%                   | N/A      | N/A      | N/A                | N/A                 |
| Manufacturing Engr Technology                   | 7          | 2                     | 29%                   | N/A      | N/A      | N/A                | N/A                 |
| Mechanical Engineering                          | 58         | 36                    | 62%                   | \$36,000 | \$85,000 | \$63,454           | \$63,630            |
| Mechanical Engineering Bio-Medical Engineering  | 3          | 0                     | 0%                    | N/A      | N/A      | N/A                | \$59,618            |
| Mechanical Engineering Energy                   | 3          | 2                     | 67%                   | N/A      | N/A      | N/A                | N/A                 |
| College   | 179        | 107                   | 60%                   | \$36,000 | \$92,000 | \$61,677           | N/A                 |

| College of Liberal Arts & Sciences                         | # Employed | # Reporting<br>Salary | % Reporting<br>Salary | Low      | High     | Bradley<br>Average | National<br>Average |
|--|------------|-----------------------|-----------------------|----------|----------|--------------------|---------------------|
| Actuarial Science - Mathematics                            | 2          | 1                     | 50%                   | N/A      | N/A      | N/A                | \$57,424            |
| Biology  | 10         | 1                     | 10%                   | N/A      | N/A      | N/A                | \$32,795            |
| Chemistry  | 2          | 0                     | 0%                    | N/A      | N/A      | N/A                | \$38,703            |
| Chemistry Preprofessional                                  | 1          | 0                     | 0%                    | N/A      | N/A      | N/A                | N/A                 |
| Computer Information Systems                               | 6          | 2                     | 33%                   | N/A      | N/A      | N/A                | \$63,683            |
| Computer Information Systems Software, Web & Comp Security | 4          | 4                     | 100%                  | \$42,000 | \$65,500 | \$58,125           | N/A                 |
| Computer Science   | 8          | 2                     | 25%                   | N/A      | N/A      | N/A                | \$79,077            |
| Computer Science Computer Game Technology                  | 2          | 0                     | 0%                    | N/A      | N/A      | N/A                | N/A                 |
| Computer Science Mobile Computing                          | 2          | 1                     | 50%                   | N/A      | N/A      | N/A                | N/A                 |
| Computer Science Software/Web & Comp Security              | 2          | 1                     | 50%                   | N/A      | N/A      | N/A                | N/A                 |
| Criminal Justice Studies                                   | 6          | 0                     | 0%                    | N/A      | N/A      | N/A                | \$39,252            |
| English  | 6          | 1                     | 17%                   | N/A      | N/A      | N/A                | \$34,715            |
| English Creative Writing                                   | 6          | 2                     | 33%                   | N/A      | N/A      | N/A                | \$41,144            |
| English Education (9-12)                                   | 3          | 1                     | 33%                   | N/A      | N/A      | N/A                | \$37,094            |
| English Professional Writing                               | 1          | 0                     | 0%                    | N/A      | NA       | N/A                | \$41,144            |
| Environmental Science Biology                              | 1          | 0                     | 0%                    | N/A      | N/A      | N/A                | N/A                 |
| Foreign Language French                                    | 1          | 0                     | 0%                    | N/A      | N/A      | N/A                | \$37,156            |
| Foreign Language Spanish                                   | 1          | 0                     | 0%                    | N/A      | N/A      | N/A                | \$37,156            |
| Hist/Social Studies Ed (9-12)                              | 2          | 1                     | 50%                   | N/A      | N/A      | N/A                | \$37,094            |
| History  | 4          | 2                     | 50%                   | N/A      | N/A      | N/A                | \$34,597            |
| International Studies                                      | 6          | 1                     | 17%                   | N/A      | N/A      | N/A                | \$38,627            |
| LAS-Economics  | 1          | 0                     | 0%                    | N/A      | N/A      | N/A                | \$53,402            |
| Mathematics  | 2          | 1                     | 50%                   | N/A      | N/A      | N/A                | \$62,555            |
| Mathematics Education (9-12)                               | 1          | 0                     | 0%                    | N/A      | N/A      | N/A                | \$37,094            |

| College of Liberal Arts & Sciences | # Employed | # Reporting<br>Salary | % Reporting<br>Salary | Low      | High     | Bradley<br>Average | National<br>Average |
|------------------------------------|------------|-----------------------|-----------------------|----------|----------|--------------------|---------------------|
| Medical Laboratory Science         | 3          | 0                     | 0%                    | N/A      | N/A      | N/A                | \$50,051            |
| Political Science                  | 8          | 1                     | 13%                   | N/A      | N/A      | N/A                | \$41,722            |
| Psychology                         | 21         | 5                     | 24%                   | \$32,000 | \$50,000 | \$36,996           | \$35,786            |
| Social Work                        | 5          | 2                     | 40%                   | N/A      | N/A      | N/A                | \$31,221            |
| Sociology                          | 3          | 2                     | 67%                   | N/A      | N/A      | N/A                | \$38,196            |
| World Languages & Culture Spanish  | 1          | 0                     | 0%                    | N/A      | N/A      | N/A                | \$37,156            |
| College                            | 121        | 31                    | 26%                   | \$26,000 | \$95,000 | \$48,183           | N/A                 |

| Graduate School                                   | # Employed | # Reporting<br>Salary | % Reporting<br>Salary | Low      | High      | Bradley<br>Average | National<br>Average |
|---|------------|-----------------------|-----------------------|----------|-----------|--------------------|---------------------|
| Accounting  | 1          | 0                     | 0%                    | N/A      | N/A       | N/A                | \$53,517            |
| Accounting 3/2                                    | 29         | 14                    | 48%                   | \$52,000 | \$75,972  | \$58,984           | \$53,517            |
| Biology   | 1          | 0                     | 0%                    | N/A      | N/A       | N/A                | \$52,435            |
| Business Administration                           | 8          | 4                     | 50%                   | \$42,000 | \$150,000 | \$74,500           | \$78,351            |
| Business Administration Executive Track           | 14         | 0                     | 0%                    | N/A      | N/A       | N/A                | N/A                 |
| Business Administration Finance                   | 5          | 3                     | 60%                   | \$42,000 | \$90,000  | \$66,667           | \$62,456            |
| Business Administration Management                | 10         | 2                     | 20%                   | N/A      | N/A       | N/A                | \$78,351            |
| Business Administration Marketing                 | 2          | 0                     | 0%                    | N/A      | N/A       | N/A                | \$55,091            |
| Chemistry   | 3          | 2                     | 67%                   | N/A      | N/A       | N/A                | \$52,821            |
| Civil Engineering                                 | 28         | 3                     | 11%                   | \$38,000 | \$62,400  | \$47,800           | \$62,167            |
| Computer Information Systems                      | 5          | 0                     | 0%                    | N/A      | N/A       | N/A                | \$73,316            |
| Computer Information Systems Computing Management | 2          | 0                     | 0%                    | N/A      | N/A       | N/A                | N/A                 |
| Computer Science                                  | 13         | 3                     | 23%                   | \$60,000 | \$108,000 | \$81,000           | \$91,151            |
| Computer Science Intelligent Systems/Databases    | 10         | 0                     | 0%                    | N/A      | N/A       | N/A                | N/A                 |
| Computer Science Software Engineering             | 8          | 1                     | 13%                   | N/A      | N/A       | N/A                | \$107,309           |
| Computer Science Web Technologies & Systems       | 5          | 0                     | 0%                    | N/A      | N/A       | N/A                | \$73,316            |
| Counseling Clinical Mental Health                 | 3          | 1                     | 33%                   | N/A      | N/A       | N/A                | \$45,654            |
| Counseling Professional School                    | 2          | 1                     | 50%                   | N/A      | N/A       | N/A                | \$45,178            |
| Curriculum & Instruction                          | 5          | 2                     | 40%                   | N/A      | N/A       | N/A                | \$44,186            |
| Doctor of Physical Therapy                        | 22         | 6                     | 27%                   | \$37,000 | \$68,000  | \$55,912           | \$70,053            |
| Electrical Engineering                            | 18         | 1                     | 6%                    | N/A      | N/A       | N/A                | \$100,689           |
| English   | 8          | 3                     | 38%                   | \$35,000 | \$55,000  | \$43,333           | \$46,179            |
| Industrial Engineering                            | 7          | 3                     | 43%                   | \$37,440 | \$70,000  | \$57,480           | N/A                 |
| Leadership in Ed Admin                            | 1          | 0                     | 0%                    | N/A      | N/A       | N/A                | \$51,001            |

| Graduate School             | # Employed | # Reporting<br>Salary | % Reporting<br>Salary | Low      | High      | Bradley<br>Average | National<br>Average |
|-----------------------------|------------|-----------------------|-----------------------|----------|-----------|--------------------|---------------------|
| Manufacturing Engineering   | 9          | 0                     | 0%                    | N/A      | N/A       | N/A                | N/A                 |
| Mechanical Engineering      | 39         | 4                     | 10%                   | \$50,000 | \$93,600  | \$67,650           | \$78,589            |
| MFA in Studio Art Sculpture | 1          | 0                     | 0%                    | N/A      | N/A       | N/A                | \$42,433            |
| MS Nursing Administration   | 2          | 0                     | 0%                    | N/A      | N/A       | N/A                | \$96,572            |
| MS Nursing Education        | 1          | 0                     | 0%                    | N/A      | N/A       | N/A                | N/A                 |
| Nonprofit Leadership        | 6          | 1                     | 17%                   | N/A      | N/A       | N/A                | N/A                 |
| College                     | 268        | 54                    | 20%                   | \$35,000 | \$150,000 | \$58,764           | N/A                 |

#### **EMPLOYMENT HIGHLIGHTS OF BACCALAUREATE GRADUATES**

- 82% (766) of all baccalaureate graduates are documented as employed.
- 70% (539) of those employed are employed in Illinois.
- 5% (39) are employed in Missouri, 4% (28) are employed in Iowa, and 3% (22) are employed in Wisconsin.
- 253 graduates accepted employment in Chicago and the surrounding suburbs after graduation. This represents 33% of those reported as employed. Chicago and the surrounding suburbs are defined as all the cities in Cook, DuPage, Lake IL, Lake IN, and Will Counties.
- 178 graduates are employed in the Peoria area. This represents 23% of those reported as employed. The Peoria area is defined as all the cities in Marshall, Peoria, Stark, Tazewell, & Woodford Counties. Please note this represents a 5% decrease in the Peoria area compared to 2016-2017.
- Baccalaureate graduates accepted employment with 534 different employers.
- Baccalaureate graduates are employed in 34 different states (see below)
- Baccalaureate graduates are employed in 12 countries outside the U.S. (see below)

#### **States Where Graduates Are Employed**

(states in which 5 or more graduates are employed are bolded)

| Arizona (2)              | Minnesota (12)     |
|--------------------------|--------------------|
| California (9)           | Missouri (39)      |
| Colorado (6)             | Montana (1)        |
| District of Columbia (2) | North Carolina (6) |
| Delaware (1)             | North Dakota (1)   |
| Florida (5)              | New York (3)       |
| Georgia (4)              | <b>Ohio</b> (7)    |
| Hawaii (1)               | Oklahoma (1)       |
| Iowa (28)                | Oregon (2)         |
| Illinois (539)           | South Carolina (2) |
| Indiana (10)             | Tennessee (3)      |
| Kansas (2)               | Texas (14)         |
| Kentucky (1)             | Utah (1)           |
| Massachusetts (2)        | Virginia (2)       |
| Maryland (1)             | Washington (1)     |
| Maine (1)                | Wisconsin (22)     |
| Michigan (4)             | West Virginia (1)  |

#### **Global Locations Where Graduates Are Employed**

| China   | Mexico               |
|---------|----------------------|
| Denmark | Mongolia             |
| Egypt   | Morocco              |
| Finland | Uganda               |
| Guyana  | United Arab Emirates |
| Kuwait  | United Kingdom       |

#### TOP EMPLOYERS OF 2017-2018\*

#### **Baccalaureate Degree Recipients**

Advocate Lutheran General Hospital Aerotek AFN, LLC Athletico Baker Tilly Virchow Krause, LLP Barnes-Jewish Hospital Blattner Energy, Inc. **Bradley University** C.H. Robinson Caterpillar Inc. Christopher Glass & Aluminum **CNH** Industrial Deere & Company EASi, LLC EN Engineering, LLC Enterprise Rent-A-Car Company Epic Ferguson Enterprises Inc. Graycor Inc. HNI | HON | Allsteel Honda R&D Americas. Inc. Jump Trading Simulation and Education Center Maui Jim, Inc. Northwestern Memorial Hospital NTN Bearing Corporation **OSF** HealthCare System **OSF Saint Francis Medical Center** Peoria Public Schools District 150 Plante & Moran, PLLC Power Construction PricewaterhouseCoopers LLP (PwC) Produce Pro Software **Target Corporation** The Walt Disney Company U.S. Peace Corps United Parcel Service (UPS) UnityPoint Health

#### **Graduate Degree Recipients**

Athletico Baker Tilly Virchow Krause, LLP Bradley University Caterpillar Inc. Deere & Company OSF Saint Francis Medical Center Pekin Community High School District 303 Plante & Moran, PLLC PricewaterhouseCoopers LLP (PwC) Quadyster TechSwitch United Computer Solutions Vastek Inc.

\*Includes organizations employing 3 or more 2017-2018 graduates.

#### TOP EMPLOYERS BY COLLEGE and GRADUATE SCHOOL

# Foster College of **Business**

Baccalaureate graduates are employed at 139 different organizations.

Organizations employing 3 or more students:

- Baker Tilly Virchow Krause, LLP
- C.H. Robinson
- Caterpillar Inc.
- Deere & Company
- Enterprise Rent-A-Car Company
- HNI | HON | Allsteel
- Plante & Moran, PLLC
- PricewaterhouseCoopers LLP (PwC)

# Slane College of **Communications & Fine Arts**

Baccalaureate graduates are employed at 100 different organizations.

Organizations employing 2 or more students:

- Caterpillar Inc.
- Ferguson Enterprises Inc.
- Maui Jim, Inc.
- Risk and Strategic Management, Corp.
- WEEK-TV 25 News / Heart of Illinois ABC

#### College of

#### **Education & Health Sciences**

Baccalaureate graduates are employed at 118 different organizations.

Organizations employing 3 or more students:

- Advocate Lutheran General Hospital
- Athletico
- Barnes-Jewish Hospital
- Northwestern Memorial Hospital
- OSF Saint Francis Medical Center
- Peoria Public Schools District 150
- UnityPoint Health

#### Caterpillar College of Engineering & Technology

Baccalaureate graduates are employed at 126 different organizations.

Organizations employing 3 or more students:

- Blattner Energy, Inc.
- Caterpillar Inc.
- Christopher Glass & Aluminum
- CNH Industrial
- Deere & Company
- EASi, LLC
- EN Engineering, LLC
- Graycor Inc.
- Honda R&D Americas, Inc.
- NTN Bearing Corporation
- Power Construction

#### College of Liberal Arts & Sciences

Baccalaureate graduates are employed at 99 different organizations.

Organizations employing 2 or more students:

- Bradley University
- Caterpillar Inc.
- Children's Home Association of Illinois
- City of Peoria
- Jump Trading Simulation and Education Center
- Produce Pro Software
- Target Corporation
- Teach For America

## TOP EMPLOYERS BY COLLEGE and GRADUATE SCHOOL

#### **Graduate School**

Graduate School graduates are employed at 202 different organizations. Organizations employing 3 or more students:

- Athletico
- Baker Tilly Virchow Krause, LLP
- Bradley University
- Caterpillar Inc.
- Deere & Company
- OSF Saint Francis Medical Center
- Pekin Community High School District 303
- Plante & Moran, PLLC
- PricewaterhouseCoopers LLP (PwC)
- Quadyster
- TechSwitch
- United Computer Solutions
- Vastek Inc.

A&A Consultants, Inc. AAM - Insurance Investment Management ABF Freight System, Inc. Accenture ACCO Brands Accompong Engineering Group LLC AcculightUSA Solutions, LLC Accurate Group, Inc. Ace Precision Machining Corporation Acuity Insurance Adecco Advance Pallet Inc. Advanced Technology Services (ATS) Adventist Health System Advocate BroMenn Medical Center Advocate Christ Medical Center Advocate Lutheran General Hospital AECOM Aerotek AFN, LLC Age of Learning Aldridge Electric, Inc. Alexian Brothers Medical Center All About Eyes Allegion - LCN Closers Allendale Association Ally Grow Technologies Alpha Media LLC Always Giving Back Foundation Amdocs AME Engineering Ameren Corporation American Freedom Insurance Company American Marketing & Publishing LLC American Pest Control Inc. American Red Cross AMITA Health Anixter International Inc. Anova Culinary Antero Resources Aon Corporation Applied Behavioral Consulting Applied Marketing Science Applied Systems, Inc. Apricot Technologies LLC Aptiv Aquent IT Solutions Aramark

ARC Design Resources, Inc. Archer Daniels Midland Company (ADM) Arctic Snow and Ice Products Area Recycling, Inc. ARi (Automotive Robotics Inc.) Aritzia Arlington International Race Armory Group LLC Astec Mobile Screens Athletico Atwood Heights School District 125 Aurora St. Luke's Hospital AutonomouStuff Avava Communication AXA Advisors, LLC Axiscades, Inc. **AZTech Technologies LLC** Baker Tilly Virchow Krause, LLP Bankers Life and Casualty Barnes & Noble **Barnes-Jewish Hospital** Bartonville Grade School District 66 BCD M&E Beach Park Community Consolidated School District 3 Bean Studios Beaumont Hospital **Belcan** Corporation Bella Boutique Best Buy Beyondsoft Consulting Inc **Big Tent Events BigShots Golf Bisco Industries BJC** Healthcare BKD. LLP **Blank Space Branding** Blattner Energy, Inc. Bloomingdale School District 13 BMW Manufacturing Co., LLC Boone Community School District BorgWarner Inc. Boutique Bites, LLC Bradley University Bradley University: Turner Center For Entrepreneurship BreakThrough Physical Therapy BrightEdge Buie & Company Bump Boxes Business Technology Partners, LLP

By Your Side - Autism Therapy Services **C&S** Companies C.H. Robinson Calypso Soft Inc. **Carle Foundation Hospital** Carolina Orthopedics and Sports Medicine Cary Community Consolidated School District 26 CASA of Peoria County Casa Vida y Esperanza Caterpillar Inc. Catholic Diocese of Peoria **CBS** Television Distribution CDW CEFCU Center for Independence through Conductive Education Cereality Break Cerebri AI Cerner Corporation CGN Global Champaign Urbana Public Health Department Chestnut Health Systems Chicago Wolves Hockey Children's Home Association of Illinois Christopher Glass & Aluminum Cincinnati Children's Hospital Medical Center **CITGO Petroleum Corporation** City of Elmhurst City of Madison Police Department City of Peoria City Year Clayco, Inc. Clearstream Media CliftonLarsonAllen LLP Climate Corporation (The) Cloud Big Data Technologies Clover Technologies Group **CNH** Industrial COCA - Center of Creative Arts Collabera Inc. Colorado Rockies Baseball Club **Columbus Vegetable Oils** Columbus Zoo and Aquarium **Comfort Keepers** Community Unit School District 200 Comprehensive Prosthetics & Orthotics

Concept Engineering Services, LLC Connect Search LLC Convergent Consulting Inc. Convoko Cooling Guard Mechanical Corporation **Cortland Capital Market Services** LLC **COUNTRY** Financial County of Peoria Coyote Logistics Crate & Barrel Crawford, Murphy & Tilly, Inc. Cru International CSL Behring Cullinan Properties, Ltd. Cumberland University Cummins Inc. CVS Cybernetic Entertainment Cvient Daarul 'Uloom Danish Institute of Study Abroad Dash Radio Dash Technologies Inc. **Databased Solutions** Dayton Children's Hospital Decatur Memorial Hospital Deere & Company Delphi Technologies Delta Air Lines, Inc. Denken Solutions Inc. **Des Plaines Park District** Designtek Engineering and Surveying, Inc. Detroit Engineered Products, Inc. Deublin Company Diligent Solutions Inc. DISTek Integration, Inc. Dixon Hughes Goodman, LLP Dot Foods. Inc. Douglas Irwin & Co. Dresser-Rand Group DS Bridge Corp Dunlap Community Unit School District 323 Dynamic Manufacturing Inc. Eagle Electronics, LLC EASi, LLC East Maine School District 63 Easter Seals Central Illinois Echo Global Logistics **Edward Hospital** Edward Jones

Edwin Hancock Engineering Company Effingham Community Schools Unit 40 EHS Solutions LLC Electro-Motive Diesel, Inc. Elmhurst Hospital Elmwood C.U.S.D. 322 EN Engineering, LLC Encore Event Technologies Enduvo Energy Union - European Commission Engineering Enterprises, Inc. Engineering Plus, Inc. English Language Institute/China (ELIC) Enovity Inc. Enterprise Rent-A-Car Company Environmental Control Solutions. Inc. Epic Epitec Inc. Epsilon Espy Services, Inc. **Evans Production Engineering** Evola Pediatric Therapy **Excel Dental Solutions** Exit Reality Expressive LIghting Family Health Partnership Clinic FamilvCore Farmer's Independent Research of Seed Technology, Northern Corn Belt Farnsworth Group Federated Insurance Fehr-Graham & Associates Ferguson Enterprises Inc. Fidelity Investments First American Bank First American Title First Bank of Highland Park First Hospitality Group, Inc. **Fishman Public Relations** Flint Hills Resources Fluet Huber + Hoang Fluxtex Solutions Inc. Follett Corporation Foodmix Marketing Communications Founder's CPA Fox Valley Park District Franchise Elevator PR Froedtert Health Fullerton Engineering Consultants

Gates Corporation **GE** Healthcare General Dynamics General Kinematics Corporation General Machinery and Manufacturing Company Germantown Hills School District 69 GlobeMed **Golden Arrow Productions** Golden Triangle News Gone in 60 Escape Games **Gonzalez** Companies Goodman Theatre Gorenz & Associates Ltd. Grant Thornton, LLP Gravcor Inc. Great River Health Systems Grinnell Mutual Groupon.com Guardian Angel Home Care Gunderson Health System H&A Property Holdings Halo Branded Solutions Hampton Inn & Suites Hampton, Lenzini and Renwick Hanson Professional Services, Inc. Harbor Freight Tools Harmon, Inc. Harvest Restaurant HBK Engineering HCL Technologies Hearth & Home Technologies (HNI Corp) Heinold Banwart, Ltd. Helena Brewers Hertz Corporation (The) Hewlett-Packard Co. HGS (Hinduja Global Solutions) High Road School of Bloomington Hilton Chicago Oak Brook Hills Resort & Conference Center HNI | HON | Allsteel Holy Family Parish School Honda R&D Americas, Inc. Hope Childrens Hospital Horrocks Engineers HSHS St. John's Hospital HydroPower Ltd. Hyundai Rotem Company Hy-Vee, Inc. iBrain Technologies IIT Serv Illinois Bone & Joint Institute Illinois Department of Transportation (IDOT)

Illinois School District U-46 Illinois Valley Community College IMG College Impact Networking, LLC InContext Solutions Insight Intelli Integra Technologies INTEGRIS, LLC Intellectt Inc. Intellihot Green Technologies Iroquois Memorial Hospital ISACorp/Illinois Student Assistance Commission ITW **IV** Container J.B. Hunt Transport, Inc. Jacob & Hefner Associates, Inc. Jacobs Field Services North America. Inc. Jasculca Terman Strategic Communications JCC Chicago JP Morgan Chase & Co. JR Clancy Jump Trading Simulation and **Education Center** K9 Sys Inc. Kailua Print Shop Kairos Technologies Inc. Kenig, Lindgren, O'Hara, Aboona, Inc. Kerber, Eck & Braeckel LLP Keshet Ketterman Rowland and Westlund KHP Home and Developers Kindred Healthcare King City Wireless KMA Property Management Services, Inc Kohler Company Komatsu America Corp., Peoria Operations KPMG, LLP K-Tek Resourcing LLC **KTP** Basket Kuwait Ministry of Public Works **KYMCO USA** L&T Technology Services Limited Lake Forest Bank & Trust Lakeshore Beverage Lambs Farm Latitude 36 Lauterbach & Amen, LLP Le Cheile Capital Leander Construction, Inc.

Lena-Winslow Community Unit School District 202 LendLease Corporation Leopardo Companies, Inc. Liberty Mutual Insurance Life Time Fitness, Inc. Lincoln Prairie Behavioral Health Center Lindenwood University Lipschultz, Levin, & Gray, LLC Live Nation, Hollywood Casino Amphitheater Lockheed Martin Corporation Lockport Township High School District 205 Lorhan Corporation, Inc. Lowe's Loyola University Health System M3 Group Mackie Consultants MacNeal Hospital Major League Baseball Manufacturing Maintenance Solutions. Inc. MARC USA Marcum LLP Maritz MassMutual Midwest Maui Jim. Inc. MAXIMUS Mayo Clinic MB Financial Bank, N.A. McCarthy Building Companies, Inc. McGill Associates, P.A. McHenry School District 15 McLean County Orthopedics McLean County Unit School District 5 McMaster-Carr Supply Company Medical Diagnostic Laboratories, LLC Meijer Memorial Medical Center Menold Construction, Inc. Mercedes-Benz and Sprinter of Orland Park Mercyhealth Merrill Lynch & Co. Inc. Metamora Township High School District 122 Methodist Dallas Medical Center Mexichem Specialty Resins, Inc. Michael Page Michuda Construction, Inc. Micro Products Company

Microsoft Corp. MidAmerican Energy Company Mid-States Technical Staffing Midwest Engineering Associates, Inc. Midwest Insurance Brokerage Service, Inc. Midwest Orthopaedic Institute Millennium Professional Services MilliporeSigma Mills Chevrolet Minnesota Department of Transportation Minor Construction of Petersburg MoCannTrade Modern Process Equipment Corporation Modine Manufacturing Company Monsanto Mooseheart Child City & School, Inc. Morton Buildings, Inc. Morton Community Unit School District 709 Morton Industries, LLC Motorola Solutions My3Tech Inc. Nan McKay and Associates, Inc. Naperville Community Unit School District 203 National High School Institute at Northwestern University Natural Fiber Welding Navegate Navistar Inc. Navomi Cloud Solutions NBCUniversal Neoga Community Unit School District 3 NetherRealm Studios Neuco. Inc. New World Van Lines Nexant Inc. Nexus - Indian Oaks Academy Nielsen North Pekin Police Department Northern Trust Corporation Northrop Grumman Corporation NorthShore University HealthSystem Northwest Community Hospital Northwestern Medicine Northwestern Memorial Hospital Northwestern Mutual NPL Construction Co. NTN Bearing Corporation

NTT Data Services Oak Grove School District 68 Oak Ridge National Laboratory Oakland Wolves ODM Tool & Manufacturing Co., Inc. OEC Group Office of the Comptroller of the Currency (OCC) **Ogunquit** Playhouse Oil-Dri Corporation of America Olcott Plastics Omni Build Optum, a UnitedHealth Group Company Orange Crush, LLC Orchard Software OSF Children's Hospital of Illinois OSF HealthCare Heart of Mary Medical Center OSF HealthCare System **OSF Saint Anthony Medical Center OSF Saint Francis Medical Center** OSF St. Joseph Medical Center Otis Elevator Company **OX** Industries Pacific Capital Resource Group Palos Heights School District 128 Panduit Paradox Park Ridge Park Disctrict PDC Laboratories. Inc. Peddinghaus Corporation Pegatron Pekin Community High School District 303 Pekin Insurance Peoria Area Chamber of Commerce Peoria Chiefs Baseball Club Peoria Civic Center Peoria Public Schools District 150 Peoria Rivermen PepsiCo Personal Mobility Inc. PhysAssist Scribes, Inc. Pi Square Technologies Pilot Financial Pinco Construction Group Plante & Moran, PLLC Pleasant Hill School District 69 Pleasant Valley School District 62 Populus Group Power Construction Power Solutions International, Inc. Prairie Crossing Charter School

Prairie State Legal Services, Inc. Precision Planting Preferred Family Healthcare PricewaterhouseCoopers LLP (PwC) Prinova Group Produce Pro Software Professional Therapy Services, Inc. (PTS) PT Solutions Physical Therapy Ouadyster Quanta Utility Engineering Services Queen Bee Schools, District 16 Quest Diagnostic Lab R.V. Evans Company R1 RCM Inc. R2C Group Radio Flyer **Radise International Ravinia Festival Association** Reading Corps Real Prayers, LLC **Rebounders Gymnastics** RedCard Systems Regis Corporation - SmartStyle Relativity **Renowned Building Solutions** Reology Holdings Corp. **Reputation Institute** Riddell Risk and Strategic Management, Corp. **RLI** Corporation **Rockwell Collins** Roeslein & Associates, Inc. Rolls-Royce North America RubinBrown Rugby Broadcasters Inc. Running Central Rush University Medical Center Russell Construction **Russo Power Equipment** Sage Hospitality Sage IT Inc. Salesforce Sam Leman Chrysler Jeep Dodge Ram Samaritan Albany General Hospital Samaritan Family Medical Services Samaritan Ministries International San Diego Association of Governments (SANDAG) Saputo Inc. Savvy Info Systems Inc. SC2 - Supply Chain Services & Solutions

SCADAware Schaumburg Community Consolidated School District 54 School District of Oconee County Sciaba Construction Corporation SEC Design Technologies, Inc. Select Physical Therapy Serenity Forge SGS Life Sciences Sharp Info Tech Inc. Sherman Mechanical, Inc. Sherwin-Williams Company Shure Incorporated Sigma Chi Fraternity Sikich LLP Simpson Gumpertz & Heger, Inc. Skender Construction Smartwatt Softvision LLC Softworld. Inc. Sogeti USA Solomo.io Soulside Healing Arts SP Tech Resources Inc. SP+ Parking Springfield Clinic SSM Health Rehabilitation Hospital SSM Health Saint Louis University Hospital St. Anthony's Memorial Hospital St. Louis Area Foodbank St. Luke's Hospital St. Mark Catholic School St. Vrain Valley School District Staffigo Technical Services Stainless Foundry and Engineering, Inc. State Farm Insurance State Farm Insurance - Andrew Poston Agency State of Illinois State of Illinois - Office of the Governor State of North Carolina State of Ohio State Street Bank & Trust Company Steven D. Greim & Company, P.C. Stout BC Strand Associates, Inc. Structural Enginuity, Inc. SUB-ZERO, INC. Sun-IT Solutions Inc. Superior Talent Resources, Inc. Symptomatic Productions Synata Bio

T. Davis Electric Tada Cognitive Solutions Target Corporation Tea Source Teach Away Inc. Teach For America Technology Services Group TechSwitch Teksky LLC **TEKsystems** Televero Health Inc. Telnet Inc. **Texas Physical Therapy Specialists** The Academy of Forrest Crossing The Chase Park Plaza The Dudes' Brewing Company The Federal Alliance for Safe Homes (FLASH) The Great Basin Institute The GSI Group, Inc. The Kepple Team / Keller Williams **Premier Realty** The Mill The Mx Group The Raymond Corporation (Division of Toyota) The Walt Disney Company The Westin Chicago North Shore The Wonder Playschool Thornburg Investment Management Thrivent Financial **Trans States Airlines** Trinity Consulting Inc. Trisync Technologies Trunk Club **Twain Financial Partners** U.S. Army/U.S. Army Reserves U.S. Department of Defense U.S. Department of Veterans Affairs U.S. Government U.S. Marine Corps U.S. Peace Corps

U.S. Representative Rodney Davis U.S. Senator Tammy Duckworth ULINE Union League Boys & Girls Club United Computer Solutions United Conveyor Corporation United Parcel Service (UPS) United States Alliance Fire Protection. Inc. (USA Fire Protection, Inc.) UnityPoint Health UnityPoint Health - Methodist UnityPoint Health - Pekin UnityPoint Health Outpatient Clinics Universal Orlando Resorts Universal Windows Direct University of Chicago Medical Center University of Chicago Medicine University of Illinois College of Medicine at Peoria University of Illinois Foundation University of Illinois Springfield, Graduate Intern Programs University of Iowa Hospitals and Clinics University of Kentucky Children's Hospital University of Oklahoma UT Southwestern Medical Center UTC Aerospace Systems Vactor Manufacturing Valley View School District 365U Vastek Inc. VelocityEHS Ventura Soft LLC Veolia Transportation Veoneer Veridus Group Verona Area School District Vertex Wireless LLC.

Veterans Contracting (Construction) Group, Inc. Vyzer Solutions Inc. W.D. Boyce Council, Boy Scouts of America Walgreens Walmart Stores, Inc. Wandro & Associates Washington University in St. Louis Watershed Foods, LLC Waukegan Public School District 60 Weber Made USA WEEK-TV 25 News / Heart of Illinois ABC Wells Fargo West Monroe Partners LLC West Suburban Bank West Suburban Medical Center and Westlake Hospital Western Illinois Agency on Aging Inc. Williamsfield Community Unit School District 210 Windy City ThunderBolts Wisconsin Oven Witron World Products Inc. Worth School District 127 WTMJ-TV NBC Affiliate WTVP - TV WVU Hospitals Wyman Roofing & Sheet Metal, Inc. YMCA of Metropolitan Chicago Yorkville CUSD 115 Zeno Group Zion Elementary School District 6 Zwanzigs Inc.

### **EXPERIENTIAL ACTIVITIES HIGHLIGHTS OF BACCALAUREATE GRADUATES**

The Springer Center for Internships administers Bradley's centralized Cooperative Education and Internship Program and tracks students' participation in experiential activities, such as internships, coops, practica, faculty-led research, capstone projects and study abroad. Highlights include:

- 98% (969) of all baccalaureate graduates participated in an experiential activity.
- 85% (843) of all baccalaureate graduates had a reported career-related work experience such as an internship or practicum.
- Baccalaureate graduates reported 1,172 internships in the Peoria area. This represents 63% of those internships reported to the Smith Career Center. The Peoria area is defined as all the cities in Marshall, Peoria, Stark, Tazewell, & Woodford Counties.
- Baccalaureate graduates reported 294 internships in Chicago and the surrounding suburbs. This represents 16% of those internships reported to the Smith Career Center. Chicago and the surrounding suburbs are defined as all the cities in Cook, DuPage, Lake IL, Lake IN, and Will Counties.
- Baccalaureate graduates conducted internships with 633 different employers.
- Baccalaureate graduates interned in 24 different states (see below).
- Baccalaureate graduates interned in 11 countries outside the U.S. (see below).

#### **States Where Graduates Conducted Internships**

(states in which 5 or more internships were reported are bolded)

| California (43)          | Minnesota (9)      |
|--------------------------|--------------------|
| Colorado (3)             | Missouri (36)      |
| Connecticut (9)          | Nevada (1)         |
| District of Columbia (5) | New Mexico (1)     |
| Florida (6)              | New York (5)       |
| Georgia (1)              | North Carolina (2) |
| Illinois (1,585)         | <b>Ohio</b> (12)   |
| Indiana (18)             | Pennsylvania (1)   |
| Iowa (16)                | Tennessee (2)      |
| Kentucky (2)             | Texas (8)          |
| Massachusetts (1)        | Virginia (3)       |
| Michigan (6)             | Wisconsin (47)     |

#### **Global Locations Where Graduates Conducted Internships**

| Australia          | Peru        |
|--------------------|-------------|
| Canada             | Philippines |
| Dominican Republic | South Korea |
| India              | Spain       |
| Nicaragua          | Turkey      |
| Panama             |             |

7Summits Alpha Media LLC Alzheimer's Association, Central Illinois Chapter American Pest Control Inc. American Red Cross Apostolic Christian Home for the Handicapped Archer Daniels Midland Company Axiscades **Belcan** Corporation Blackshor Services BorgWarner Inc. Bradley University Caterpillar Inc. CEFCU CGN Global **Chapin Davis Investments** Chicago Auto Show City of Peoria CliftonLarsonAllen LLP **Clothes Mentor CNH** Industrial College Fashionista **COUNTRY** Financial Cullinan Properties, Ltd. Cumulus Media, Inc. CVS Cyient Deere & Company EASi, LLC Engineering Design and Development, Inc. Enterprise Rent-A-Car Company Everyday Discoveries Preschool & Daycare Exelon Corporation F84 Games/Floor 84 Studio Facet Technologies, Inc. Farnsworth Group Fastenal Company Fermi National Accelerator Laboratory First Mid-Illinois Bank & Trust

Float Gardner Denver, Inc. **Global Medical Training** Gorenz & Associates Ltd. Greater Peoria Economic **Development Council** Heart of Illinois Special **Recreation Association** Hendrickson International HNI | HON | Allsteel Illinois Business Financial Services Illinois Constructors Corporation Illinois Department of Transportation Illinois Manufacturing Excellence Center Illinois Mutual Life Insurance Illinois State Black Chamber of Commerce **IMS Engineered Products** ITC, Inc. J. Kaiser. Inc. Journal Star Jump Trading Simulation and Education Center Keshet Kohler Company Komatsu America Corp. Kress Corporation Kwikee, an sgsco company Learfield/Bradley Sports Properties LendLease Corporation Maui Jim, Inc. MDA Summer Camp Midwest Orthopedic Center Midwest Young Artists Conservatory Morton Industries, LLC MultiAd NBC Universal Inc./The Olympics Northwestern Mutual

O'Brien Steel Service Co. **OneMain** Financial OSF HealthCare System **OSF Saint Francis Medical Center** Panduit Pekin Insurance Peoria Area Chamber of Commerce Peoria Cancer Center Peoria Chiefs Baseball Club Peoria Civic Center Peoria Rivermen Peoria Symphony Orchestra Philippi-Hagenbuch Inc. PhysAssist Scribes, Inc. Power Construction PricewaterhouseCoopers LLP Residence Inn by Marriott RiverPlex Recreation and Wellness Center **RLI** Corporation Ronald L. Henderson, CPA Running Central SC2 - Supply Chain Services & Solutions ScribeAmerica Simply Organized & Staged State Farm Insurance - Aaron Freitag Agency State Representative Jehan Gordon-Booth Target Corporation The Center for Youth & Family Solutions U.S. Dept. of Agriculture NCAUR UnityPoint Health - Methodist UnityPoint Health - Pekin University Tees Volt Workforce Solutions W.D. Boyce Council, Boy Scouts of America WEEK-TV 25 News/ Heart of Illinois ABC West Peoria Fire Department

\*includes organizations that hired 4 or more interns

#### REPORTED INTERNSHIPS TOP EMPLOYERS BY COLLEGE and GRADUATE SCHOOL

#### Foster College of

#### **Business**

Baccalaureate graduates interned at 184 different companies.

Companies employing 7 or more interns:

- American Pest Control Inc.
- Bradley University
- Caterpillar Inc.
- CliftonLarsonAllen LLP
- Enterprise Rent-A-Car Company
- Fastenal Company
- Northwestern Mutual
- PricewaterhouseCoopers LLP
- Ronald L. Henderson, CPA
- State Farm Insurance Aaron Freitag Agency

# Slane College of **Communications & Fine Arts**

Baccalaureate graduates interned at 153 different companies.

Companies employing 5 or more interns:

• 7Summits

- Alpha Media LLC
- Bradley University
- Caterpillar Inc.
- Chicago Auto Show
- College Fashionista
- Greater Peoria Economic Development Council
- Maui Jim, Inc.
- NBC Universal Inc./The Olympics
- Northwestern Mutual
- Peoria Area Chamber of Commerce
- University Tees
- W.D. Boyce Council, Boy Scouts of America
- WEEK-TV 25 News/ Heart of Illinois ABC

# College of Education & Health Sciences

Baccalaureate graduates interned at 99 different companies.

Companies employing 4 or more interns:

- Bradley University
- Everyday Discoveries Preschool & Daycare
- Global Medical Training
- Heart of Illinois Special Recreation Association

- Keshet
- Learfield/Bradley Sports Properties
- MDA Summer Camp
- OSF Saint Francis Medical Center
- Peoria Cancer Center
- ScribeAmerica
- UnityPoint Health Methodist

#### Caterpillar College of Engineering & Technology

Baccalaureate graduates interned at 161 different companies.

Companies employing 5 or more interns:

- Belcan Corporation
- BorgWarner Inc.
- Bradley University
- Caterpillar Inc.
- Cyient
- Farnsworth Group
- Fermi National Accelerator Laboratory
- Gardner Denver, Inc.
- Illinois Department of Transportation
- Kohler Company
- Morton Industries, LLC
- Power Construction
- SC2 Supply Chain Services & Solutions
- Volt Workforce Solutions

# College of Liberal Arts & Sciences

Baccalaureate graduates interned at 113 different companies.

Companies employing 5 or more interns:

- Blackshor Services
- Bradley University
- Caterpillar Inc.
- CVS
- Global Medical Training
- Midwest Orthopedic Center
- OSF HealthCare System
- OSF Saint Francis Medical Center
- PhysAssist Scribes, Inc.
- ScribeAmerica
- State Representative Jehan Gordon-Booth
- West Peoria Fire Department

#### REPORTED INTERNSHIPS TOP EMPLOYERS BY COLLEGE and GRADUATE SCHOOL

#### **Graduate School**

Graduate School graduates interned at 44 different companies. Companies employing 2 or more interns:

- Apostolic Christian Home for the Handicapped
- Axiscades
- Belcan Corporation
- Bradley University
- Caterpillar Inc.
- CGN Global
- Cobblestone Corner
- Cullinan Properties, Ltd.
- Cyient
- EASi, LLC
- Epitec, Inc.
- PhysAssist Scribes, Inc.
- PricewaterhouseCoopers LLP
- Professional Therapy Services, Inc.
- SC2 Supply Chain Services & Solutions

"She's in Portland" (Feature Film) 18th Congressional District 360 Yield Center 3B Co. Ltd. **3M** Corporation AArete LLC Abbott Laboratories ABC Counseling & Family Services Ability Building Center Abraham Lincoln Presidential Library & Museum Accelerated Rehabilitation Center **Access Strategies** Ace Hardware Corporation Ad-Builder Adore Bridal & Specialty Advanced Correctional Healthcare Advanced Media Partners Advanced Technology Services (ATS) Advocate BroMenn Medical Center Advocate Good Shepherd Hospital AFLAC AFN. LLC Albany Steel & Brass Corporation Alcatel-Lucent Alden Estates of Shorewood Aldridge Electric, Inc. Allcom Products Allegion - LCN Closers Almost Family, Inc. Alpha Media LLC ALSAC-St. Jude Children's **Research Hospital** Alwan and Sons Meat Company Alzheimer's Association, Central Illinois Chapter Am Shalom Amdocs Ameren Corporation American Conference of Cantors American Ordnance LLC American Red Cross AMP Media Anam Care Andrews Engineering Inc. Ann & Robert H. Lurie Children's Hospital of Chicago Anthem. Inc. AntidoteSTL Apple Inc. Applied GeoScience, Inc.

Archer Daniels Midland Company Architectural Design Guild Argonne National Laboratory ARi (Automotive Robotics Inc.) Arlington International Racecourse Arrowhead Country Club Arthritis Foundation, Greater Illinois Chapter Arthur J. Gallagher Astbury Water Technology, Inc. Astec Mobile Screens Athena GTX Athletico Atlas Financial Holdings, Inc. AV Performance Innovations Avatar Studios Bainbridge Beverage Company Baker Tilly Virchow Krause, LLP Baker University - REU **Bancroft Architects & Engineers** Barnhart Crane & Rigging Co. **Barrington Orthopedics Specialists** Batavia Park District **Belcan** Corporation Bell Flavor & Fragrances **Bell-Phillip Television** Productions. Inc. **Beloit Memorial Hospital Bemis North America Bennett Metal Products** Bergner's - Grand Prairie Bimba Manufacturing Company BKD, LLP Blackshor Services Blue Drop Group Blue Lake Fine Arts Camp Blue Ridge Forge, Inc. Bluecoats Drum & Bugle Corps **Bluff City Materials** Bodtke & Stewart, CPA's Boley Tool & Machine Works, Inc. Bowersock Mills & Power Company Boys & Girls Club of Greater Peoria, Inc. Bradley University Breaking Games Bright Horizons Family Solutions Broadcast Company of the Americas Brooktower Insurance Group Brownson, Rehmus & Foxworth

**Bump Boxes** Burns Entertainment & Sports Marketing Butterfly House, Missouri **Botanical Garden** Byrne & Jones Marine, LLC C.P. Environmental, Inc. Cabot Microelectronics Corp. Cactus Communications Pvt. Ltd. Camelot Care Centers, Inc. Camp Big Sky Camp Chipinaw Camp Kidz Camp of Champions USA Campus Outreach Caterpillar Inc. Catholic Diocese of Peoria **CBC** Steel Buildings **CCK** Automations CDW CEFCU Central Illinois FRIENDS Central Illinois Youth Symphony CGC Daily CGN Global Charles Industries. Inc. Charter Transportation Inc. Cherwell Software Chestnut Health Systems Chicago Auto Show **Chicago Bandits** Chicago Institute for Health & Wellness Chicago Park District Chick-fil-A East Peoria Children's Home Association of Illinois Children's Oncology Services, Inc. Chiron-Werke GmbH & Co. KG **Choice Office Equipment** Christian Child Cares Church & Chapel Metal Arts Inc. **Cintas Corporation** Cision Citizens for Conservation, Inc. City of Bloomington City of Peoria City of Rockford, Community & Economic Development CityLink Civiltech Engineering, Inc. Clark Construction Group

**Classic Carpet Cove** Clayco, Inc. CliftonLarsonAllen LLP **Cloudpoint Geographics CNH** Industrial Coca-Cola Bottling Company Coding Initiative Coe College - REU Coldwell Banker Devonshire Realty Coldwell Banker Honig-Bell College Lifestyles Magazine Columbus Radio Group **Comfort Keepers** Commerce Bank Commonwealth Edison Communication Science, Inc. Community Consolidated School District 54 Competition Electronics Inc. **Comprehensive Bleeding Disorders** Center Congregation Shaare Emeth -Camp Micah Congressman Aaron Schock Congressman Danny K. Davis Congresswoman Cheri Bustos **Conifer Health Solutions Continental Automotive Systems** Cooperative Home Care **Corbins Electric CORE** Construction CoreCentric Solutions, Inc. Corporate Learning Institute COUNTRY Financial Country Views Senior Living County Acre Apartments Courtvard Estates of Peoria Crawford, Murphy & Tilly, Inc. Creations by Cooley **Crittenton Centers** Culver's Franchising System, Inc. Cummins Allison Corporation Cumulus Media. Inc. Custom Culinary Cutco/Vector Marketing Corporation **Cutting Edge Connect** CVS Cyient D.B. Tax & Financial Services, Inc. Daniel Manufacturing Daubert Chemical Co.

Dave Magrogan Group Daycare Resources, Inc. Dean Foods Deere & Company Delmar Gardens South Deloitte & Touche LLP Delta Industries Inc. Design Mechanical, Inc. **Deublin Company** Development Solutions, Inc. DeVry Education Group **Dierbergs Markets** Dire Wolf Digital Dollywood Theme Park Downers Grove Park District DreamWorks Animation DrugSource Inc. Dust Control Technology Dynamic Manufacturing, Inc. Easter Seals Central Illinois **EFCO** Corporation Elementary School District 159 Elevate Energy Eli Lilly and Company Elite Level Prospects Elkay Manufacturing Company ELM LLC EN Engineering, LLC Engineering People (ACCS) Enterprise Rent-A-Car Company **Entertainment Cruises Envision Media Arts** EP!C Epic **Epitaph Records** ETA hand2mind **Evergreen Assisted Living** Evergreen Senior Living Everyday Discoveries Preschool and Daycare Center, Inc. Executive Construction Inc. **Exelon** Corporation EyeCare Partners F.H. Paschen, S.N. Nielsen, Inc. F84 Games/Floor 84 Studio Farmington Public Works Fastenal Company FiberFin. Inc. FieldSolutions First Baptist Church of Peoria Fishers YMCA Fiskars Brands, Inc. Flexitech

Float FMR Systems, Inc. Fostering Transitions AmeriCorps Fox Valley Special Recreation Association Freeman Planning & Design Freestyle Releasing Fresenius Medical Care North America Friendly Consultants, Inc. Froedtert Memorial Lutheran Hospital Fullerton Joint Union High School District G&M Apartments GAC Summer Speech Institute Gallagher Asphalt Corporation Gallagher Bassett Galva Public Works Game Stop Gamespresso Gardner Denver, Inc. Gasoline Alley Tune-up & Auto Repair Gates Corporation GE Healthcare **General Growth Properties** Genesis Systems Group, LLC Gentex Corporation George Allen Construction Girl Scouts of Central Illinois Givsco Construction Glass Solutions. Inc. Glassman Media Glenview Mitsubishi **Global Medical Training** Globe Union **GOAL** Productions Gorenz & Associates Ltd. Grand View Alzheimer's Special Care Center Graycor Construction Company Greater Peoria Economic **Development Council** Greater Peoria Family YMCA Greenlee Textron Gremp Steel Guitar Center Gus Macker Peoria **Guy Bauer Productions** Gypsy Soul Habitat for Humanity of Greater Peoria Area

Haight Brand Hawk Technology, Ltd. Haymarket Center Health-o-Meter Heart of America Group Heart of Illinois Special Recreation Association Heartland Business Systems Heartland Christian Village Heavy Iron Studios Heinold Banwart, Ltd. Helix Electric Henry Technologies Heroes & Villains Entertainment Heyl Royster Voelker & Allen HGS (Hinduja Global Solutions) Hieronymus Mueller Museum HighTower Financial Advisors Hillcrest Event Center Hilton Head Monthly HNI | HON | Allsteel Holcim US Inc. Hollister Co. Holy Cross Lutheran Child Care Home Mortgage Specialists, Inc. Honda of America Mfg., Inc. Honda R&D Americas. Inc. Honey Good LLC Hoop House Creative HUB International Ltd. Hult Center for Healthy Living Hult Marketing Human Service Center Huner Law Offices HydraForce, Inc. Hy-Vee, Inc. I Do Events **ICURO** iD Tech Camps Ideal Industries, Inc. iHeart Media IlliniCare Health Illinois American Water Company Illinois Business Financial Services Illinois Department of Transportation Illinois Eye Center Illinois Guardianship & Advocacy Commission Illinois Holocaust Museum & **Education Center** Illinois Manufacturing Excellence Center

Illinois Mutual Life Insurance Illinois Philharmonic Orchestra Illinois SBDC International Trade Center Imagine Nation InContext Solutions Indianapolis Motor Speedway Industrial Automated Systems Inspired Arts Academy Institute for Principled Leadership in Public Service INTEGRIS, LLC Intellihot Green Technologies International School of Vietnam IPC Irwin Entertainment isportsweb.com ITC, Inc. iTV-3 ITW Hi-Cone J&C Engineering Jake's Inc. Jamerson & Bauwens Electric James McHugh Construction Co. Jay Goldberg Events & Entertainment Jaya Apparel Group JCC Apachi Camp Jeffrey Davis Farms Jewel-Osco Jewish United Fund of Metropolitan Chicago Jimbos Pizza Jimmy John's Journal Star J-tec Industries, Inc. Judlau Contracting, Inc. Jump Trading Simulation and **Education Center** Junior Achievement of Central Illinois, Inc. Junior Achievement of Greater St. Louis Karga Seven Pictures Kelly & Co Advertising Agency Kelly Glass Company Inc. **Keystone Consolidated Industries KFMB** Stations KinderCare Learning Center Kirkby, Phelan & Associates **KJWW** Engineering **Knowles** Corporation Kohler Company

Kooch Heating and Cooling **K-Plus Engineering** KSI Conveyors KSM Electronics Inc. Kuk Sool Won of Peoria Kwikee, an sgsco company Kyle's Care at Home L&T Technology Services La Voz Latina Lafarge North America Inc. Lakeview Pantry Land O'Frost Landmarc Environmental Systems LLC Lane Construction Corporation Lawrence Central High School Leading Real Estate Companies of the World Liberty Village Lifan Group Automobile Engine Co. Ltd. LifeStart Wellness Network Lifetime Eyecare Lily V Designs Limelight Eventplex Lincoln Media Link Engineering Company Lionsgate Little Company of Mary Hospital Local Search Association Lockheed Martin Los Angeles Dodgers Baseball Club Lovely Dove Productions Lutheran Social Services of Illinois LyondellBasell Mabbly Macv's Mad Chance Productions Magnum Homes Main Street Commons Marketplace Selections Marriott International, Inc. Mason County Highway Department Maui Jim, Inc. McCarthy Building Companies, Inc. McCarthy Improvement Company Mcomm Group, Inc. MDA Summer Camp MediaMath Mediaplacement Entertainment

Memorial Medical Center Menards, Inc. Meta Tec, Inc. Metro Infectious Disease Consultants Mexichem Specialty Resins, Inc. MGMT. Entertainment Michael Anne Russel JCC Mike Lavin General Contracting Millenial Age Consulting Millenial Dreams Millennia Professional Services Milwaukee Electric Tool Corporation Mindful Distributors Mindstream Media Mission Discovery Missouri Baptist Medical Center Modern Thrive Moellring and Ambler, LLC Molex Monsanto Muir Omni Graphics MultiAd Nalco Company NASA - Ames Research Center NASA - Johnson Space Center National Association of College & University Food Service National Oilwell Varco National Republican Congressional Committee NBC Universal Inc./The Olympics Neighborhood House Neuco Inc. New Horizons Counseling New Indy Containerboard - Ivex Specialty Paper Nixon Insurance Agency Norridge Police Department Nortek, Inc. Northeast DuPage Special **Recreation Association** Northerly, Inc. Northern Builders, Inc. Northrop Grumman Corporation Northwest Suburban Special **Recreation Association** Northwestern Mutual Notionovus Nuveen Investments O'Brien Steel Service Co. OceanAire, Inc.

Office Depot Ogletree Deakins Omega & Associates, Inc. **Omron Automotive Electronics** One Hat Design Studio, LLC **OQI** Solutions **OSF** Healthcare Foundation **OSF** HealthCare System **OSF Saint Francis Medical Center OSF Saint Joseph Medical Center** Palos Community Hospital Panduit Corporation PAWS Chicago PCCEO, Inc. PCI Pharma Services Pearl Companies Pekin Insurance Penske Truck Rental Pentair Technical Solutions Peoria Academy Peoria Area Chamber of Commerce Peoria Area Convention & Visitors Bureau Peoria Art Guild Peoria Chiefs Baseball Club Peoria Civic Center Peoria County Highway Department Peoria County Probation Office Peoria County Republicans Peoria Elections Commission Peoria Friendship House Peoria Housing Authority Peoria Marriott Pere Marquette Peoria Park District Peoria Psychological Associates, P.C. Peoria Public Library Peoria Public Schools District 150 Peoria Riverfront Museum Peoria Rivermen Hockey Club Peoria Symphony Orchestra Peoria Zoo Pepper Construction Co. Petersen Healthcare, Inc. Pharos Innovations Phillips, Salmi & Associates, LLC Phoenix Ink and Coatings PhysAssist Scribes, Inc. Pierce Manufacturing Plainfield Public Works Polyfountain Media, LLC Porchlight Music Theatre

Portillo's Position Music Power Construction PR Plus Prairie Engineers of Illinois, P.C. Prairie Park Nature Center Precision Castings Inc. **Precision Planting** Preckshot Professional Pharmacy Presence Marketing/Dynamic Presence PricewaterhouseCoopers LLP PrivateBancorp Inc. PROBAR **Processing Technologies** International, LLC Professional Therapy Services, Inc. Project 1612 PromoWest Live Prosolia, Inc. Prospect Heights Park District **Provisur Technologies** PTC, Inc. **R&B** Productions Radio Flyer Rainbow Resource Center Ramada Limited & Suites Ramsay & Associates PC Rat Worx USA Rebecca Minkoff Recovery on Water Red Pine Camp for Girls **Re-Fire Solutions** Retzer, Gerber and Associates Richardson Electronics, Ltd. **Right At Home Right At School** River City Construction, LLC **RiverFront Events** Riverside Tool & Die **RLI** Corporation Roake & Associates, Inc. Robert B. Williams Law Firm Robert Breuhaus, CPA Robert Half Rochester Art Center Rockford Products, LLC **Rockit Ranch Productions** Rodriguez for Congress **Rolls Royce Power Systems** Ronald L. Henderson, CPA Rosati's Restaurant Group Roserock Films

**RSM** International Rubrik LLC **Running Central** Rutherford County General Sessions Judge's Office S&C Distribution Company S&C Electric Company Salvatore Ferragamo San Diego Habitat for Humanity Save the Children Action Network SC Johnson & Son Inc. SC2 - Supply Chain Services & Solutions **SCADA**ware Schaumburg Boomers Schmitt Engineering Screen Actors Guild Award Show **ScribeAmerica** Seacrest Studios-Cincinnati Children's Hospital Sebastian Construction Group Segal Consulting SEO Brand Shambaugh & Son, L.P. Sherwin-Williams Company Shop Local Shunda Automobile Trading Co., Ltd. Siegel Gallagher Management Company Siemens Corporation Sierra Club Signal Gear LLC Signode Industrial Group Silvon Software, Inc. Six Flags Great America Skill Sprout Smalley Steel Ring Company SMW Autoblok Social Security Administration Society 2201 Sony Pictures Animation Special Education Association of Peoria County Special Events Management Spectrum Brands, Inc. St. Jude Catholic School Stanley Pump Starcats State Bank of Speer State Farm Insurance Company State Farm Insurance Company -Agent

State Farm Insurance Company -Terry Gross Agency State Representative Jehan Gordon-Booth State Representative Ryan Spain Steelhorse Law Firm Stevens & Tate Marketing Structural Group Studio Technologies, Inc. Sulzer Pumps Ltd. Sumer Incorporated SuperInterns.com Superior Ambulance Service Superior Industries, Inc. Supertutor TV Supply Chain Services International - SCSI Susan G. Komen for the Cure Swedish American Hospital Synergy Construction Group Sysco Central Illinois, Inc. Tabitha Ventures, Inc. Tamarak Day Camp Target Corporation Tarlton Corporation TASC Inc. Taste This Sandwich and Coffee Bar Technology Mobilized Technology Services Group Teverbaugh, Croland & Mueller OB/Gyn & Associates The Antioch Group, Inc. The Campus Kitchens Project The Center for Youth & Family Solutions The Climate Corporation The Clubs at River City The GSI Group, Inc. The Little Gym The Mahomet Citizen The Masterson Company The Northstar Group Inc. The Plastics Group The PrivateBank The Raymond Corporation The Robb Company The Staley & Mueller Museum The Walt Disney Company TheCardinalNation.com Thomas Engineering Group, LLC Three Sisters Park Thrill Jockey Records

TMI Hospitality Tomenson Machine Works Townsquare Media Trane Trimiracle Trinity Industries, Inc. Trinity Lutheran School TTX Company Turf Solutions Group, L.L.C. Turner Construction Company U.S. Army Corps of Engineers U.S. Attorney's Office U.S. Congressman Darin LaHood U.S. Dept. of Agriculture NCAUR U.S. Senator Mark Kirk UCD Conference and Events UL LLC (Underwriters Laboratories, Inc.) ULINE UniGroup Inc. United Airlines, Inc. United Home Loans Inc. United States Olympic Committee UnityPoint Health UnityPoint Health - Methodist UnityPoint Health - Pekin UnityPoint Health - St. Luke's University of Chicago University of Illinois Chicago -Library of the Health Sciences University of Illinois College of Medicine Urban Fetes Vactor Manufacturing Valparaiso Parks Department Varsity Tutors Ventana Design Build Systems VentureChoice Verizon Vermont Academy Vernon Hills Police Department Vertical Networks Veteran PR Victory Gardens Theatre Village of Algonquin Village of Downers Grove - Public Works Village of Orland Park Village of Palatine Vision Source Geneseo, LLC Vista Camps Vista Verde Guest Ranch Volt Workforce Solutions

W.D. Boyce Council, Boy Scouts of America
Wahl Clipper
Walgreens
Walsh Group (The) Ltd.
WCIC
Weaver Boos Consultants
Web Techniques, Inc.
WEEK-TV WHOI-19
WenzhouDongOu, Certified Public Accountants
West Peoria Fire Department
West Suburban Business Solutions, Inc. West Suburban Special Recreation Association Westervelt, Johnson, Nicoll & Keller, LLC Wheel Art Pottery Studios White House Black Market White Oak Armament Whittier Primary School WICS Willms and Yakel Insurance Agency Winnebago County CASA Winnebago County Highway Department WJFW News Channel 12 WMBD-TV/WYZZ-TV Nexstar Broadcasting, Inc. Wolf, Tesar & Co., P.C. WomensForum Woodforest National Bank Woodward, Inc. WTVP - TV Xcellent Masonry Xylem Inc. Youth and Opportunity United YouthWorks Zimmer Biomet Inc. zuChem, Inc. Zuora Inc. Zurich Financial Services

| Activity                                    | Number of Employers |
|---|---------------------|
| AJF = After Job Fair Interview              | 49                  |
| FJF = Fall Job & Internship Fair            | 195                 |
| IS = Information Session                    | 16                  |
| NF = Nursing & Physical Therapy Career Fair | 41                  |
| OCI = On Campus Interview                   | 16                  |
| PF = Part-Time Employment Expo              | 67                  |
| SJF = Spring Job & Internship Fair          | 170                 |

The following list includes employers who visited campus and participated in events.

| Employer  | Activity      |
|---|---------------|
| ABF Freight System, Inc.  | AJF, SJF      |
| Adkisson Search Consultants   | NF            |
| Adtalem Global Education (formerly DeVry Education Group)             | AJF, FJF      |
| Advanced Correctional Healthcare                                      | PF            |
| Advanced Media Partners   | FJF           |
| Advanced Medical Transport of Central Illinois                        | FJF           |
| Advanced Technology Services (ATS)                                    | FJF, SJF      |
| Advocate Health Care  | NF            |
| Advocates for Access (Formerly Central IL Ctr for Independent Living) | SJF           |
| Aegis Therapies   | SJF           |
| Aerotek   | SJF           |
| AFN, LLC  | AJF, FJF, SJF |
| Alberici  | AJF, FJF, IS  |
| All American Exterior Solutions                                       | SJF           |
| Allegion - LCN Closers (formerly affiliated with Ingersoll Rand)      | FJF           |
| Allendale Association   | FJF, SJF      |
| Alpha Media LLC   | FJF, PF       |
| AM Mechanical   | SJF           |
| Amdocs  | FJF, SJF      |
| Ameren Corporation  | FJF           |
| American Red Cross - Blood Services                                   | FJF           |
| Anytime Fitness   | PF            |
| ARC Design Resources, Inc.  | FJF, SJF      |
| Archer Daniels Midland Company (ADM)                                  | AJF, FJF      |
| ARi (Automotive Robotics Inc.)  | FJF, SJF      |
| Astec Mobile Screens  | AJF, FJF      |
| Athletic & Therapeutic Institute (ATI Physical Therapy)               | NF            |
| Athletico   | NF            |

| Employer   | Activity                   |
|--|----------------------------|
| Aureus Medical Group                                 | NF                         |
| Auto-Owners Insurance                                | FJF, SJF                   |
| Avanti's Ristorantes                                 | PF                         |
| AXA Advisors, LLC                                    | FJF, OCI, SJF              |
| Baby Fold (The)                                      | SJF                        |
| Baker Tilly Virchow Krause, LLP                      | FJF, OCI                   |
| Barnhart Crane & Rigging Co.                         | FJF, SJF                   |
| Bass Pro Shops                                       | PF                         |
| wBelcan, LLC   | FJF, SJF                   |
| Berger Excavating Contractors, Inc.                  | SJF                        |
| Bergner's  | PF                         |
| BJC HealthCare                                       | NF                         |
| Blackshor Services                                   | PF                         |
| Blattner Energy, Inc.                                | AJF, FJF, SJF              |
| BMM Logistics, Inc.                                  | SJF                        |
| BorgWarner Inc.                                      | AJF, SJF                   |
| BossTek (formerly Dust Boss)                         | PF, SJF                    |
| Bradley University                                   | PF                         |
| Bridgeway Inc.                                       | OCI                        |
| Brighton Collectibles                                | PF                         |
| bswift   | FJF                        |
| Builtech Services, LLC                               | FJF, SJF                   |
| Bump Boxes   | AJF, SJF                   |
| Burwood Group, Inc.                                  | IS                         |
| Byrne & Jones - Midwest Foundation                   | FJF, SJF                   |
| C.H. Robinson  | FJF                        |
| California Department of Tax and Fee Administration  | FJF                        |
| Camp of Champions USA                                | SJF                        |
| CAMtek, Inc  | FJF, SJF                   |
| Carus Corporation                                    | FJF, SJF                   |
| Caterpillar College of Engineering Practicum Program | PF                         |
| Caterpillar Inc.                                     | AJF, FJF, IS, OCI, PF, SJF |
| CDW  | FJF                        |
| CEFCU  | FJF, SJF                   |
| CGN Global   | FJF                        |
| Chestnut Health Systems                              | FJF, SJF                   |
| Chick-fil-A East Peoria                              | AJF, PF                    |
| Chick-fil-A Peoria                                   | PF                         |
| Children's Home Association of Illinois              | FJF, SJF                   |
| Christopher Glass & Aluminum                         | SJF                        |

| EMPLOYERS RECRUITING ON CAMPUS 2017-2018 |
|--|
|--|

| Employer                                   | Activity      |
|--|---------------|
| Circle 8 Logistics                         | FJF, SJF      |
| City of Lockport                           | SJF           |
| City of Madison Police Department          | FJF           |
| City of Peoria                             | SJF           |
| City of Saint Charles (Missouri)           | FJF           |
| City Year                                  | FJF, SJF      |
| Clayco, Inc.                               | AJF, FJF, IS  |
| CliftonLarsonAllen LLP                     | AJF, FJF      |
| CNH Industrial (formerly Case New Holland) | FJF           |
| Collabera                                  | FJF           |
| College Nannies + Sitters + Tutors         | PF            |
| Comfort Keepers                            | PF, NF        |
| Comprehensive Rehab, Inc.                  | NF            |
| CORE Construction                          | FJF, OCI      |
| Coro Fellowship in Public Affairs/ FOCUS   | FJF           |
| Costco Wholesale                           | PF            |
| Cottingham & Butler                        | FJF           |
| COUNTRY Financial                          | FJF, OCI, SJF |
| Coyote Logistics                           | AJF, FJF      |
| Cracked Pepper Catering & Bakery, Inc.     | PF            |
| Crawford, Murphy & Tilly, Inc.             | FJF, SJF      |
| Creative Sites Media, Inc                  | SJF           |
| CVS  | PF            |
| Cyient                                     | FJF, PF, SJF  |
| D. Joseph Construction                     | SJF           |
| D.R. Horton Homes                          | AJF, SJF      |
| David Vaughan Investments, Inc.            | FJF           |
| Dayton Freight Lines, Inc.                 | FJF, SJF      |
| DBI Construction Consultants               | SJF           |
| Decatur Public School District 61          | SJF           |
| Deere & Company                            | AJF, FJF      |
| Designtek Engineering and Surveying, Inc.  | FJF           |
| Deublin Company                            | AJF, FJF      |
| Dewberry Architects Inc.                   | FJF           |
| DHL International                          | SJF           |
| Discover Financial Services                | FJF           |
| DISTek Integration, Inc.                   | AJF, FJF      |
| Dolton-Riverdale School District 148       | SJF           |
| Dot Foods, Inc.                            | FJF           |
| DSN (Diversified Services Network)         | SJF           |

| Employer  | Activity           |
|---|--------------------|
| Eaton Corporation                               | IS                 |
| Edwin Hancock Engineering                       | SJF                |
| EHS Solutions LLC                               | SJF                |
| Eli Lilly and Company                           | AJF, FJF           |
| Embassy Suites                                  | PF, SJF            |
| Emerson Electric Company                        | SJF                |
| EN Engineering, LLC                             | FJF, SJF           |
| Enterprise Rent-A-Car Company                   | AJF, FJF, OCI, SJF |
| EP!C (Empowering People Inspiring Capabilities) | FJF, PF, SJF       |
| Epic  | FJF, SJF           |
| Epitec, Inc                                     | NF                 |
| Executive Construction Inc.                     | FJF                |
| Express Employment Professionals                | PF                 |
| Eyeglass World                                  | PF                 |
| F.E. Moran                                      | FJF                |
| F.H. Paschen, S.N. Nielsen, Inc.                | FJF, SJF           |
| Family Video                                    | PF                 |
| Fastenal Company                                | FJF, PF, SJF       |
| FedEx Corporation                               | PF                 |
| Fehr-Graham & Associates                        | FJF, SJF           |
| Ferguson Enterprises Inc                        | FJF, SJF           |
| FHN   | NF                 |
| First United Methodist Church - Peoria          | PF                 |
| Flexera Software                                | AJF, FJF, SJF      |
| Float   | FJF, SJF           |
| FOX Rehabilitation                              | NF                 |
| Gallagher Asphalt Corporation                   | SJF                |
| Gardner Denver, Inc.                            | FJF, SJF           |
| Gates Corporation                               | FJF                |
| General Kinematics Corporation                  | FJF, SJF           |
| George Allen Construction                       | FJF                |
| Gilbane Building Company                        | FJF                |
| Girl Scouts of Central Illinois                 | NF                 |
| Girls Light Our Way (GLOW)                      | AJF, FJF           |
| Glass Solutions, Inc.                           | FJF, SJF           |
| Goodwill Industries of Central Illinois, Inc.   | SJF                |
| Graycor Inc.                                    | AJF, FJF, IS, SJF  |
| Greater Des Moines Partnership                  | SJF                |
| Greater Peoria Family YMCA                      | SJF                |
| GROWMARK Inc.                                   | FJF                |

| Employer   | Activity      |
|--|---------------|
| H&R Block  | FJF, PF       |
| Habitat for Humanity of Greater Peoria Area              | SJF           |
| Hanley, Flight & Zimmerman LLC                           | FJF, SJF      |
| Hanson Professional Services, Inc.                       | FJF           |
| Harmon, Inc.   | FJF, OCI      |
| HARTING, Inc. of N.A.                                    | FJF           |
| HCR ManorCare  | NF            |
| Health Care Service Corporation (HCSC)                   | AJF, FJF      |
| HealthSouth Corporation                                  | NF            |
| Heinold Banwart, Ltd.                                    | FJF           |
| HGS (Hinduja Global Solutions)                           | SJF           |
| Hirose Electric U.S.A                                    | SJF           |
| HNI   HON   Allsteel                                     | AJF, FJF, SJF |
| Honda R&D Americas, Inc.                                 | FJF           |
| Hospital Sisters Health System (HSHS)                    | NF            |
| hth companies  | FJF, SJF      |
| Hy-Vee, Inc.   | FJF           |
| IAS Technology (formerly Integrated Audio Systems, Inc.) | PF            |
| IDEX Corporation   | AJF, FJF      |
| Illinois Air National Guard                              | PF            |
| Illinois Army National Guard                             | PF            |
| Illinois Business Financial Services                     | SJF           |
| Illinois Constructors Corporation                        | FJF, SJF      |
| Illinois Department of Children & Family Services (DCFS) | FJF, SJF      |
| Illinois Department of Human Services                    | NF            |
| Illinois Department of Juvenile Justice                  | IS            |
| Illinois Department of Natural Resources                 | SJF           |
| Illinois Department of Revenue                           | SJF           |
| Illinois Department of Transportation (IDOT)             | FJF, SJF      |
| Illinois Mutual Life Insurance                           | FJF, SJF      |
| IMEG Corp  | FJF, SJF      |
| Impact Networking, LLC                                   | FJF           |
| Independent Mechanical Industries, Inc.                  | FJF, SJF      |
| INTREN   | FJF, SJF      |
| ISACorp/Illinois Student Assistance Commission           | SJF           |
| ITC, Inc.  | OCI           |
| Jackson Hewitt Tax Service                               | PF            |
| Jewel-Osco   | AJF, FJF, SJF |
| Jimmy John's   | PF            |
| Johnson Controls Inc.                                    | SJF           |

| Employer  | Activity      |
|---|---------------|
| Jump Start Gymnastics & Kid's Activity Center           | PF            |
| K.R. Miller Contractors, Inc.                           | SJF           |
| Kankakee School District #111                           | SJF           |
| Kenny Construction Company                              | AJF, FJF      |
| K-Five Construction                                     | FJF, SJF      |
| Kiewit  | AJF, FJF      |
| KinderCare Learning Centers                             | PF            |
| Kohler Company  | AJF, FJF, SJF |
| K-Plus Engineering                                      | FJF           |
| Kroger Co. (The)  | FJF, PF, SJF  |
| Kumon Math and Reading of Peoria                        | PF            |
| L&T Technology Services.                                | SJF           |
| Land O'Frost  | AJF, SJF      |
| LendLease Corporation                                   | AJF, FJF, IS  |
| Levi, Ray & Shoup, Inc.                                 | FJF           |
| Liberty Mutual Insurance                                | FJF           |
| Little Company of Mary Hospital and Health Care Centers | NF            |
| Lowe's  | PF            |
| LSS-Lutheran Hillside Village                           | PF            |
| Marcfirst   | SJF           |
| Marco's Pizza   | PF            |
| Maui Jim, Inc.  | FJF, SJF      |
| Maurices  | PF            |
| McCarthy Building Companies, Inc.                       | AJF, FJF, SJF |
| McLean County Administrator's Office                    | FJF, NF       |
| McLean County Unit School District 5                    | SJF           |
| Mediacom Communications Corporation                     | PF, SJF       |
| Memorial Health System - Springfield, IL                | IS, NF        |
| Mercy Medical Center - Clinton, IA                      | SJF           |
| Mercyhealth   | NF            |
| Mexichem Specialty Resins, Inc.                         | FJF           |
| Michuda Construction, Inc.                              | FJF, SJF      |
| Midwestern Securities Trading Co. LLC                   | FJF, SJF      |
| Milwaukee Electric Tool Corporation                     | AJF, FJF      |
| Missouri Department of Transportation (MoDOT)           | FJF           |
| Modern Process Equipment Corporation                    | IS            |
| Morton Buildings, Inc.                                  | FJF, IS       |
| MSA Professional Services                               | FJF           |
| Mueller Company   | SJF           |
| New Hudson Facades                                      | SJF           |

| EMPLOYERS RECRUITING ON CAMPUS 2017-2 | 018 |
|---------------------------------------|-----|
|---------------------------------------|-----|

| Employer  | Activity           |
|---|--------------------|
| Nexant, Inc.  | AJF, SJF           |
| Nexus - Indian Oaks Academy                         | SJF                |
| Nidec Motor Corporation                             | FJF, SJF           |
| Noble Network of Charter Schools                    | SJF                |
| North American Lighting                             | FJF, SJF           |
| Northminster Presbyterian Church & Learning Center  | PF                 |
| Northrop Grumman Corporation                        | IS                 |
| Northwestern Mutual                                 | FJF, SJF           |
| NPL Construction Company                            | AJF, FJF           |
| NTN Bearing Corporation                             | FJF, OCI, SJF      |
| Nucor Buildings Group                               | FJF                |
| Office of the Comptroller of the Currency (OCC)     | FJF                |
| Omron Automation and Safety                         | SJF                |
| One World Cafe and Catering                         | PF                 |
| OSF HealthCare System                               | FJF, PF, NF, SJF   |
| O'Shea Builders                                     | SJF                |
| Pearl Companies                                     | FJF, PF, SJF       |
| Pekin Insurance                                     | FJF, SJF           |
| Pella Corporation                                   | SJF                |
| Penske Truck Leasing                                | PF                 |
| Peoria Civic Center                                 | PF                 |
| Peoria County - Heddington Oaks Elder Care Facility | FJF                |
| Peoria County Juvenile Detention Center             | FJF, SJF           |
| Peoria Public Schools District 150                  | FJF, PF, SJF       |
| Permasteelisa North America                         | FJF                |
| Petersen Health Care (Petersen Companies)           | NF                 |
| PetSmart, Inc.                                      | SJF                |
| Phillips, Salmi & Associates, LLC                   | FJF                |
| Pinnacle Actuarial Resources, Inc.                  | FJF                |
| Plato's Closet                                      | PF                 |
| Play All Day Daycare, Hotel, & Market               | PF                 |
| Plote Construction Inc.                             | FJF, SJF           |
| Porte Brown LLC                                     | FJF                |
| Pottstown Meat & Deli                               | PF                 |
| Power Construction                                  | AJF, FJF, IS       |
| Precision Planting                                  | FJF                |
| Preferred Home Health Care                          | NF                 |
| Prestige Care                                       | NF                 |
| Produce Pro Software                                | AJF, FJF, OCI, SJF |
| Productive Resources                                | SJF                |

#### Employer Activity NF Professional Therapy Services, Inc. PT Solutions Physical Therapy NF NF **Quantum Health Professionals** SJF Quest Charter Academy NF Quincy Medical Group Radio Flyer AJF, FJF PF Randstad FJF Renewal by Andersen NF ResCare, Inc. **River City Construction, LLC** FJF NF **Riverside Medical Center RK** Dixon AJF, FJF, SJF FJF, SJF **RLI** Corporation RSM FJF, SJF NF Rush University Medical Center FJF SAGA Innovations Sam's Club OCI Sanford Health NF PF Schnucks ScribeAmerica PF, NF SE3, LLC SJF Shambaugh & Son, L.P. FJF Sherwin-Williams Company FJF, SJF Shive-Hattery, Inc. FJF SJF Six Flags Great America Skill Sprout PF Southern Illinois Healthcare NF SJF SPEC Engineering Springfield Electric Supply Company FJF, SJF Springfield Public Schools #186 SJF AJF, FJF, SJF State Farm Insurance FJF State of Illinois FJF State of Illinois Comptroller FJF, SJF **Stephen Ministries** OCI Strand Associates, Inc. FJF Structural Group AJF, FJF Surya Technologies, Inc. FJF, SJF Swank Motion Pictures, Inc. SWD Inc. SJF

#### **EMPLOYERS RECRUITING ON CAMPUS 2017-2018**

 $AJF = After Job Fair Interview \bullet FJF = Fall Job Fair \bullet IS = Information Session \bullet NF = Nursing and Physical Therapy Job Fair OCI = On Campus Interview \bullet PF = Part-Time Employment Expo <math>\bullet$  SJF = Spring Job Fair

NF

SwedishAmerican Health System

| Employer   | Activity      |
|--|---------------|
| Sylvan Learning Center   | PF            |
| Target Corporation   | AJF, FJF, SJF |
| Tarlton Corporation  | FJF           |
| Tazwood Center for Wellness  | SJF           |
| Teach for America  | IS            |
| Technology Resource Group  | FJF           |
| Technology Services Group  | OCI           |
| Terra Engineering, Ltd.  | SJF           |
| The Burke Group  | FJF           |
| The Center for Youth & Family Solutions                                  | FJF           |
| The GSI Group, Inc.  | FJF, SJF      |
| The Olive Garden   | PF            |
| The Raymond Corporation (Division of Toyota)                             | SJF           |
| The Salvation Army Eagle Crest Camp                                      | SJF           |
| The Salvation Army Heartland Division                                    | PF            |
| Thomas Engineering Group, LLC  | FJF           |
| Total Spectrum LLC   | FJF, PF       |
| Town of Normal   | SJF           |
| TranSystems  | FJF           |
| Tribco Construction Services   | AJF, FJF, SJF |
| Trinity Services   | SJF           |
| Turner Construction Company  | AJF, FJF, IS  |
| U.S. Army Corps of Engineers   | FJF           |
| U.S. Army/U.S. Army Reserves   | SJF           |
| U.S. Customs and Border Protection (CBP)                                 | SJF           |
| U.S. Department of State   | IS, SJF       |
| U.S. Department of Veterans Affairs                                      | FJF           |
| U.S. Dept of Justice / Federal Bureau of Prisons FCI Pekin               | FJF, SJF      |
| U.S. Marine Corps  | FJF, OCI, SJF |
| U.S. Navy  | FJF, NF       |
| U.S. Peace Corps   | FJF, SJF      |
| ULINE  | FJF           |
| United Insulated Structures Corp.  | FJF, SJF      |
| United Parcel Service (UPS)  | FJF, SJF      |
| United States Alliance Fire Protection, Inc. (USA Fire Protection, Inc.) | SJF           |
| UnityPoint Clinics/UnityPoint at Home                                    | NF            |
| UnityPoint Health  | NF            |
| UnityPoint Health - Pekin  | NF            |
| Univar   | FJF           |
| University of Illinois Springfield, Graduate Intern Programs             | FJF, SJF      |

| Employer  | Activity     |
|---|--------------|
| University of Iowa Hospitals and Clinics                  | NF           |
| V3 Companies of Illinois Ltd.                             | SJF          |
| Vactor Manufacturing (div. of Federal Signal Corporation) | SJF          |
| VelocityEHS   | FJF          |
| Vermeer Corporation                                       | AJF, FJF     |
| Victoria's Secret / PINK                                  | PF           |
| Village of Schaumburg                                     | AJF, SJF     |
| Volt Workforce Solutions (DTS)                            | FJF, PF, SJF |
| W.B. Olson, Inc.  | FJF          |
| W.D. Boyce Council, Boy Scouts of America                 | PF, SJF      |
| Wahl Clipper  | FJF          |
| Walgreens   | PF           |
| Waugh Foods   | FJF, SJF     |
| WBK Engineering, LLC                                      | FJF          |
| WCIC  | FJF, SJF     |
| WeaverRidge Golf Club                                     | PF           |
| WEEK-TV 25 News / Heart of Illinois ABC                   | OCI          |
| WestPoint Financial Group - MassMutual Midwest            | FJF, SJF     |
| Wexford Health Sources, Inc.                              | NF           |
| WH Trading LLC  | FJF          |
| Whiting-Turner Contracting Company                        | AJF, FJF     |
| Wight & Company   | SJF          |
| WMBD/WYZZ TV - Nexstar Broadcasting, Inc.                 | FJF, SJF     |
| YASH Technologies   | AJF, SJF     |
| Yetter Manufacturing Inc.                                 | FJF          |
| zuChem, Inc.  | PF           |

#### **COLLEGES AND UNIVERSITIES OF ALL GRADUATES CONTINUING EDUCATION**

Aurora University **Ball State University** Baylor College of Medicine **Bradley University** Bryant University Chamberlain College of Nursing Chicago Kent College of Law **DePaul University** Dominican University Drake University **Duke University** Elmhurst College Florida International University Governors State University Grand Valley State University Illinois Central College Indiana University Robert H. McKinney School of Law Johns Hopkins University Loyola University Chicago Marquette University McNeese State University Morehead State University Mount St. Mary's University North Dakota State University Northern Illinois University **OSF Saint Francis Medical Center** Palmer College of Chiropractic Purdue University Rosalind Franklin University Saint Francis Medical Center College of Nursing Saint Louis University Southeast Missouri State Southern Illinois University Southern Illinois University School of Law St. Ambrose University Texas A&M University Texas Woman's University The John Marshall Law School The Language House U.S. Army Medical Department Center & School University of Alabama University of Central Florida University of Colorado University of Florida University of Illinois at Chicago University of Illinois College of Medicine at Peoria University of Illinois Urbana-Champaign

University of Iowa Hospitals and Clinics University of Michigan University of Missouri-St. Louis University of Nebraska Medical Center, College of Pharmacy University of North Carolina - Chapel Hill University of Northern Iowa University of Pennsylvania University of Pennsylvania University of Puerto Rico, Medical Sciences Campus University of Saint Joseph University of the West Indies - Trinidad University of Wisconsin-Madison Washington University in St. Louis West Virginia University