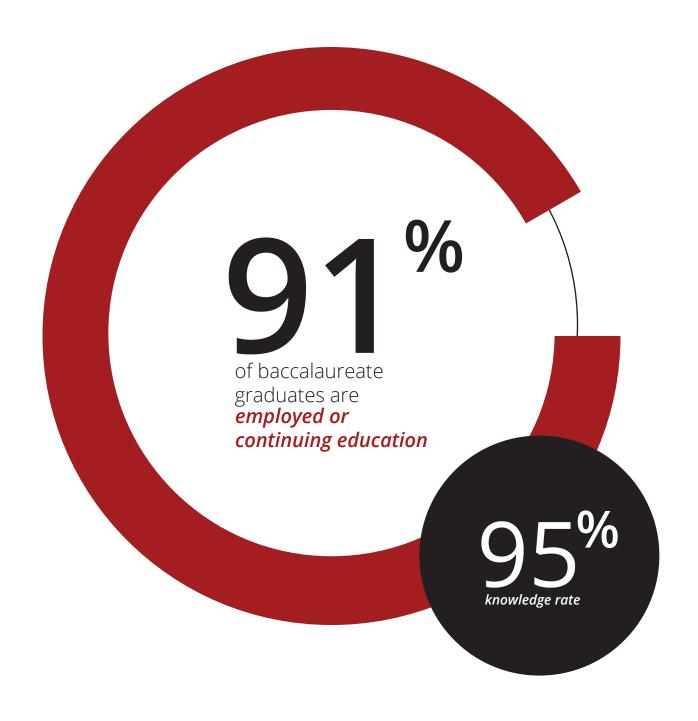
## 2021-2022

# FIRST DESTINATION STUDY

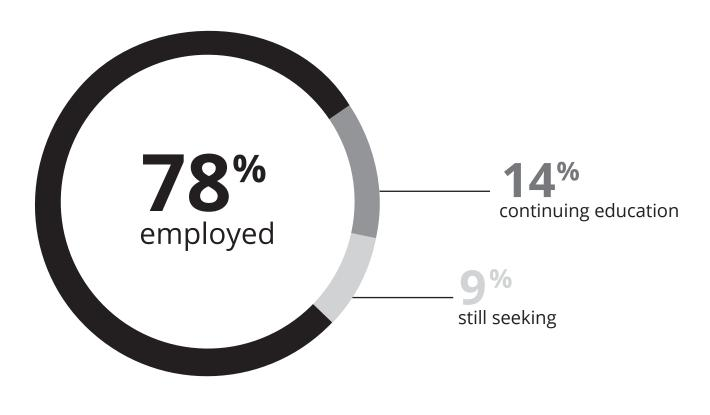




ELANA ARBUCKLE- Administrative Support
JEAN BERRY- Administrative Support
MORGAN CASEY- Career Peer Advisor
KIM DUNN- Associate Director
HALEIGH FLAHERTY- Student Assistant
KEN HARDING- Director of Employer Testing
LISA HINTHORN- Administrative Support
DAVE KOKANDY- Assistant Director
M. McKEEVER- Career Peer Advisor
KRISTINA MONTELONGO- Assistant Director

JON NEIDY, Ph.D- Executive Director until October 2022
ALEXIS OLIVER- Career Peer Advisor
SARAH PETERS- Assistant Director,
Springer Center for Internships
ASHLEY PRINTZ- Graphic Designer
KENNEDY RUYLE- Career Peer Advisor
DAVID SCHWARTZ-Director,
Springer Center for Internships
RICK SMITH, Ph.D.- Interim Executive Director
CARMEN UMBERGER- Associate Director
ANNALIES WETTSTEIN- Student Assistant

# 2021 - 2022 BACCALAUREATE GRADUATES FIRST DESTINATION STUDY EXECUTIVE SUMMARY



baccalaureate graduates knowledge of 1006

25% registered internships

used the services of Smith Career Center

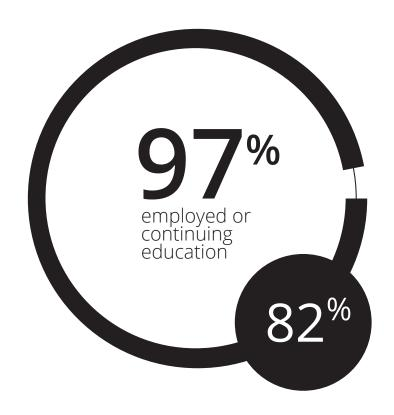
**522** EMPLOYERS hired our '21 - '22 baccalaureate graduates

across **33** states



# 2021 - 2022

# **MASTERS & DOCTORAL GRADUATES**



95% 2% 3%

Graduates with data. Due to rounding, the % Career Outcomes does not always equal 100%

\$31,200 - \$114,000 salary offers range 15% salaries reported

**GRADUATE SCHOOL** 

**244** EMPLOYERS hired our '21 - '22 masters & doctoral graduates



- Knowledge Rate
- Employed
- Continuing Education
  Still Seeking

## 2021-2022 **BACCALAUREATE GRADUATES**



82% 10%

Foster College undergraduates reported accepting employment offers to work at 131 different organizations in the 2021-2022 recruiting season. Eight undergraduate majors reached a career outcomes rate of 100%. Organizations employing 3 or more graduates were: Caterpillar Inc., PricewaterhouseCoopers (PwC), RLI Corporation, Enterprise Rent-A-Car, and Kohl's Inc.

\$24.000 - \$94.000 salary offers range 57% salaries reported

**FOSTER COLLEGE OF BUSINESS** 



79% 7% 13%

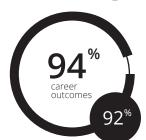
Collectively the 2021-2022 Slane College of Communications & Fine Arts baccalaureate graduates are employed at 133 different organizations in 21 states. Notable employers include: Amazon.com, Inc., Deep Silver Volition LLC, Deere & Company, Kane County Cougars, RLI Corporation, and Simantel Group. Some graduate school destinations include: Arkansas, Clemson, South Carolina, Arizona State, Purdue and

Bradley.

Kim Dunn, Career Advisor

\$24.960 - \$125.000 salary offers range salaries reported

**SLANE COLLEGE OF COMMUNICATIONS** & FINE ARTS



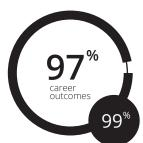
72% 23% 6%

There were 199 students who earned baccalaureate degrees from the College of There were 199 students who earned baccalaureate degrees from the College of Education and Health Sciences. Data were gathered from 183 students who responded to our outreach, producing a 92% Knowledge Rate. We learned 172 (94% Outcome Rate) of responders are employed or continuing their education. Recent undergraduates are employed at 88 different organizations. Some employers include: Advocate Aurora Health, Barnes-Jewish Hospital, Northwestern Medicine, OSF St. Francis, Peoria Public Schools District 150, Peoria Area Convention & Visitors Bureau, The Walt Disney Company, and UnityPoint Health. Of the 39 respondents who are continuing education, some notable schools include: Bradley, DePaul, Florida State, Saint Duite, Chicago Wiscopcing, Madicine and Washipton St Louis. Louis, Chicago, Illinois-Chicago, Wisconsin – Madison and Washington-St.Louis. Kristina Montelongo, Career Advisor

\$14,400 - \$85,000 salary offers range 58%

salaries reported

**COLLEGE OF EDUCATION & HEALTH SCIENCES** 



2% 3% 95%

Information was obtained from 99% of the undergraduate class (168 graduates, 167 responded); 95% (160) are employed and Graduate School was the destination of choice for 2% (4) of the class – 97% outcome rate. The 97% outcome rate is consistent with national trends and equals the highest rates achieved in the past 10 years. Engineering graduates continued to share salary data (72%) at a far higher rate than the other colleges. Graduates are employed at 113 different organizations in 17 crates and one country (court Nora). Engineering graduates graduates include states and one country (South Korea). Employers hiring multiple graduates include Caterpillar Inc. (21 hires); four each with Boeing and Milwaukee Tool; and three each with Aerotek, ARi, Deere & Company, and Manhard Consulting, Ltd. Rick Smith, Ph.D., Career Advisor

\$40,000 - \$149,968 salary offers range

72% salaries reported **CATERPILLAR COLLEGE OF ENGINEERING & TECHNOLOGY** 



67% 24% 9%

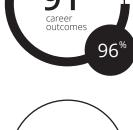
The College of Liberal Arts and Sciences continued to produce the most baccalaureate graduates (304), and the knowledge rate for these graduates was a strong 96% (5% higher than previous year). More graduates directly entered the workforce this year (67% - up 14% over the past two years), yet LAS continues to send the greatest percentage (24%) of graduates on to graduate school. Some notable graduate school destinations included: Chicago, Northwestern, Penn, Washington-St. Louis, NYU, Purdue, Texas, Indiana and Illinois.

Ken Harding, Smith Career Center

\$23,000 - \$117,395

salary offers range 51% salaries reported

**COLLEGE OF LIBERAL ARTS** & SCIENCES



%

outcomes

100%

100%

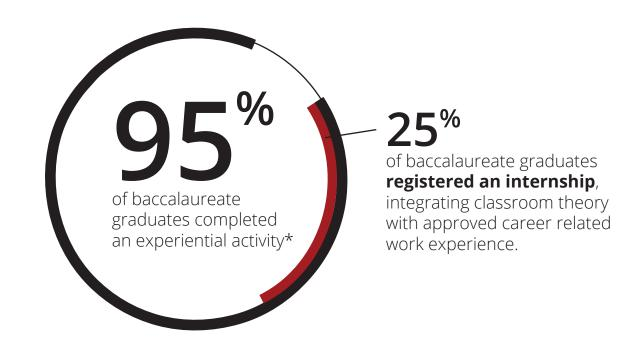
This is the first year for reporting data related to the new Turner School of Entrepreneurship and Innovation. With small numbers of graduates, year to year results may be highly variable. Ken Harding, Smith Career Center

- salary offers range
- salaries reported

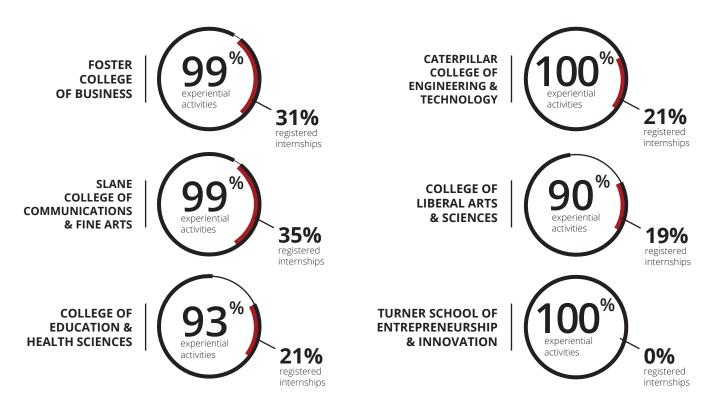
**TURNER SCHOOL OF ENTREPRENEURSHIP** & INNOVATION

- O Career Outcome Rate
- Knowledge Rate
- **■** Employed
- Continuing Education
- Still Seeking

# 2021-22 BACCALAUREATE GRADUATES EXPERIENTIAL ACTIVITIES & REGISTERED INTERNSHIPS



#### BY COLLEGE



<sup>\*</sup> Experiential Activities include Registered Internships & Co-ops, practica, faculty-lead research, capstone projects, service-learning and study abroad. Individual Experiential Activities completion/eligibility status was provided by the Office of Institutional Effectiveness. Some baccalaureate graduates in this class matriculated before the Experiential Learning requirement was enacted, or are exempt as transfer students covered by the Illinois Articulation Initiative.

#### **TABLE OF CONTENTS**

EXECUTIVE SUMMARY	2
BACCALAUREATE DEGREE CAREER OUTCOMES 2021-2022	4
BACCALAUREATE DEGREE CAREER OUTCOMES 2013-2022	5
BACCALAUREATE AVERAGE OUTCOMES RATES BY COLLEGE	5
BACCALAUREATE CAREER OUTCOMES BY MAJOR	<i>6</i>
Business	6
Communications & Fine Arts	7
Education & Health Sciences	8
Engineering & Technology	9
Liberal Arts & Sciences	10
Entrepreneurship & Innovation	12
GRADUATE PROGRAMS CAREER OUTCOMES 2021-2022	13
GRADUATE PROGRAMS CAREER OUTCOMES 2013-2022	13
GRADUATE PROGRAMS CAREER OUTCOMES BY MAJOR 2021-2022	14
SALARY OFFERS 2021-2022	16
Business	16
Communications & Fine Arts	17
Education & Health Sciences	18
Engineering & Technology	19
Liberal Arts & Sciences	20
Entrepreneurship & Innovation.	22
Graduate Programs	23
BACCALAUREATE DEGREE CAREER OUTCOMES BY ETHNICITY & GENDER 2021-2022	25
GRADUATE PROGRAM CAREER OUTCOMES BY ETHNICITY & GENDER 2021-2022	26
EMPLOYMENT HIGHLIGHTS OF BACCALAUREATE GRADUATES	27
TOP EMPLOYERS OF 2021-2022	28
Baccalaureate Degree Recipients	28
Graduate Degree Recipients	28
TOP EMPLOYERS BY COLLEGE and GRADUATE PROGRAMS	29
EMPLOYERS OF ALL Baccalaureate and Graduate Degree Recipients	31
REGISTERED INTERNSHIPS OF BACCALAUREATE GRADUATES	36
EMPLOYERS OF BACCALAUREATE GRADUATE REGISTERED INTERNS	36
REGISTERED INTERNSHIPS TOP EMPLOYERS BY COLLEGE	38
EMPLOYERS RECRUITING VIRTUALLY & ON CAMPUS 2021-2022	39
COLLEGES AND UNIVERSITIES OF ALL GRADUATES CONTINUING EDUCATION	49
Smith Career Center careers@bradley.edu (309) 677-2510	1

#### **EXECUTIVE SUMMARY**

#### **New This Year**

This report has three significant changes from previous reports.

The Turner School of Entrepreneurship and Innovation is included in this report, and this school had a single graduate in the 2021-2022 class. As there are likely to be a small number of graduates annually, outcome rates may be expected to vary substantially year to year.

The First Destination Study has traditionally reported on the internship and experiential learning history of each graduating class. For several years, the FDS has used a broad definition of experiential learning, here called Experiential Activity, which included but was not limited to registered internships. Beginning with this FDS report, the percentage of students completing a Registered Internship is reported. Registered internships are approved by representatives of each College, and require students to enroll in a co-op/internship course, which integrates classroom theory with career-related work experience. Many of the graduates in this report matriculated prior to the inclusion of Experiential Learning as a Core Practice of the Bradley University Core Curriculum.

This First Destination Study reports the Career Outcome Rate along with graduates' ethnicity and gender for the first time.

#### **Scope and Methodology**

This report includes data about the August 2021, December 2021, and May 2022 Bradley University baccalaureate and graduate degree recipients. The study utilizes data from 95% of all baccalaureate degree recipients and 82% of all advanced degree recipients. Data were collected from students via graduation fair surveys, online surveys, telephone and email solicitations, alumni records, social media research, and input from faculty, staff, and employers. Data collection concluded in December 2022.

#### **Career Outcomes and Knowledge Rate**

The Bradley University career outcomes rate for the 2021-2022 baccalaureate graduating class is 91%, which is the same as the previous year (91%) and aligns with the five-year average (91%). The graduating class experienced the COVID-19 Pandemic, which continues to influence outcomes and averages.

The career outcomes rate is calculated by dividing the number of students who are employed or continuing their education by the total number of students about whom we have information. We successfully contacted, surveyed, and/or researched 1,006 of our baccalaureate graduates, which resulted in a 95% knowledge rate. The term "knowledge rate" defines the percentage of graduates for whom we have reasonable and verifiable information concerning the graduates' post-graduation career activities. Our knowledge rate is considerably higher than the national recommended minimum knowledge rate of 65%.

#### **Registered Internships**

The Bradley University registered internship rate for the 2021-2022 baccalaureate graduating class is 25%. Of the 1,064 graduates, 25% (269) had a *registered* internship. Baccalaureate graduates conducted *registered* internships with 226 different employers. The rated of registered internships increased from 19% in 2020-2021 to 25% in 2021-2022.

#### **Employers**

Baccalaureate degree graduates were employed with 522 different employers in 33 states and 6 countries. The diversity found within this group is a benefit for our students.

#### **Smith Career Center**

92% of baccalaureate graduates used the services of the Smith Career Center while attending Bradley University. In 2021-2022, we provided 33 workshops for ALL students and 112 presentations to classes or groups. 2,823 students utilized the services of the Smith Career Center. Smith Career Center staff provided 4,149 one-on-one appointments. We remained a top source of job leads for accepted positions when students utilized resources such as internships, job fairs, and Bradley netWORK.

#### **Standards and Protocols**

The terminology, standards, and protocols of the National Association of Colleges and Employers (NACE) are utilized throughout this study. NACE is the preeminent national organization focused on the employment of the college educated.

#### **BACCALAUREATE DEGREE CAREER OUTCOMES 2021-2022**

College	Graduates	# With Data	Knowledge Rate	Employed	Continuing Education	With Career Outcomes
Foster College of Business	178	164	92%	82%	8%	90%
Slane College of Communications & Fine Arts	214	200	93%	79%	7%	86%
College of Education & Health Sciences	199	183	92%	72%	23%	94%
Caterpillar College of Engineering & Technology	168	167	99%	95%	2%	97%
College of Liberal Arts & Sciences	304	291	96%	67%	24%	91%
Turner School of Entrepreneurship & Innovation	1	1	100%	0%	0%	0%
ALL Baccalaureate Degrees	1064	1006	95%	78%	14%	91%

**Graduates** = total number of graduates in the college

With Data = the number of graduates about whom we have data

Knowledge Rate = the percentage of the graduates about whom we have career outcomes information

Employed = employed, military service, service organization, artistic pursuits, performing arts auditions, fellowship, or own venture

Continuing Education = enrolled in graduate programs, professional school, specialized training programs, teacher certification, or second Bachelor's degree Career Outcomes = the sum of % Employed and % Continuing Education

(Due to rounding, the % Career Outcomes does not always equal the sum of % Employed and % Continuing Education)

#### **BACCALAUREATE DEGREE CAREER OUTCOMES 2013-2022**

College	2012-13	2013-14	2014-15	2015-16	2016-17	2017-18	2018-19	2019-20	2020-21	2021-22
Foster College of Business	95%	92%	92%	94%	92%	95%	96%	84%	92%	90%
Slane College of Communications & Fine Arts	88%	92%	90%	92%	84%	85%	92%	71%	87%	86%
College of Education & Health Sciences	90%	98%	95%	93%	93%	96%	95%	97%	94%	94%
Caterpillar College of Engineering & Technology	96%	95%	93%	93%	96%	97%	96%	84%	95%	97%
College of Liberal Arts & Sciences	91%	88%	88%	91%	92%	92%	93%	88%	89%	91%
Turner School of Entrepreneurship & Innovation *	N/A	0%								
ALL Baccalaureate Degrees	92%	93%	92%	93%	92%	93%	94%	85%	91%	91%

<sup>\* 2021-22</sup> was the first graduating class for the Turner School of Entrepreneurship & Innovation.

The Bradley University career outcomes rate for the 2021-2022 baccalaureate graduating class is 91%, which is the same as the previous year (91%) and aligns with the five-year average (91%). The graduating class experienced the COVID-19 Pandemic, which continues to influence outcomes and averages.

#### **BACCALAUREATE AVERAGE OUTCOMES RATES BY COLLEGE**

College	Five Year Average 2018-2022	Ten Year Average 2013-2022
Foster College of Business	91%	92%
Slane College of Communications & Fine Arts	84%	87%
College of Education & Health Sciences	95%	95%
Caterpillar College of Engineering & Technology	94%	94%
College of Liberal Arts & Sciences	91%	90%
Turner School of Entrepreneurship & Innovation *	0%	0%
ALL Baccalaureate Degrees	91%	94%

Foster College of Business	Graduates	# With Data	Knowledge Rate	Employed	Continuing Education	With Career Outcomes
Accounting	9	7	78%	57%	29%	86%
Accounting 3/2	27	26	96%	88%	0%	88%
Actuarial Science - Business	4	4	100%	75%	25%	100%
Business Administration	1	1	100%	100%	0%	100%
Business-Economics	5	5	100%	80%	20%	100%
Entrepreneurship	7	7	100%	86%	0%	86%
Finance	21	18	86%	89%	0%	89%
International Business	6	6	100%	60%	40%	100%
Management and Leadership	24	21	88%	81%	14%	95%
Management and Leadership Business Law	5	5	100%	50%	25%	75%
Management and Leadership Human Resource Management	16	15	94%	80%	7%	87%
Management Information Systems	2	2	100%	100%	0%	100%
Management Information Systems Business Analytics	2	2	100%	100%	0%	100%
Management Information Systems Cybersecurity	8	8	100%	75%	13%	88%
Marketing	30	27	90%	81%	4%	85%
Marketing Global Supply Chain Management	2	1	50%	100%	0%	100%
Marketing Professional Selling	4	4	100%	100%	0%	100%
Total	178					

Slane College of  Communications & Fine Arts	Graduates	# With Data	Knowledge Rate	Employed	Continuing Education	With Career Outcomes
Animation & Game Design	3	3	100%	50%	0%	50%
Communication Advertising	1	1	100%	100%	0%	100%
Communication Advertising & Public Relations	21	20	95%	95%	0%	95%
Communication Journalism	9	9	100%	100%	0%	100%
Communication Organizational Communication	11	10	91%	70%	20%	90%
Communication Public Relations	4	4	100%	100%	0%	100%
Communication Sports Communication	25	24	96%	67%	25%	92%
Communication Television Arts	11	10	91%	80%	0%	80%
Interactive Media	10	9	90%	56%	22%	78%
Interactive Media Animation	22	22	100%	71%	5%	76%
Interactive Media Game Design	19	19	100%	76%	0%	76%
Music	4	3	75%	67%	33%	100%
Music & Entertainment Industry	11	10	91%	80%	10%	90%
Music Business	9	7	78%	100%	0%	100%
Music Education Instrumental	4	4	100%	100%	0%	100%
Music Education Vocal	2	2	100%	100%	0%	100%
Music Performance Band/Orch Inst	2	2	100%	100%	0%	100%
Music Performance Voice	1	1	100%	100%	0%	100%
Studio Art Graphic Design	16	15	94%	64%	7%	71%
Studio Art Photography	5	5	100%	100%	0%	100%
Studio Art Printmaking	1	0	0%	0%	0%	0%
Theatre Arts	3	2	67%	100%	0%	100%
Theatre Arts Performance	6	5	83%	80%	0%	80%
Theatre Arts Production	2	1	50%	100%	0%	100%
User Experience Design	12	12	100%	83%	0%	83%
Total	214					

College of Education & Health Sciences	Graduates	# With Data	Knowledge Rate	Employed	Continuing Education	With Career Outcomes
Early Childhood Education ESL Endorsement	7	7	100%	100%	0%	100%
Elementary Education ESL Endorsement	23	23	100%	96%	0%	96%
Family & Consumer Sciences	3	3	100%	0%	67%	67%
FCS Dietetics	9	8	89%	14%	86%	100%
FCS Hospitality Leadership	7	7	100%	100%	0%	100%
FCS Hospitality Management	2	2	100%	100%	0%	100%
FCS Retail Merchandising	1	1	100%	0%	100%	100%
Health Science	38	37	97%	31%	63%	94%
Kinesiology and Health Science	3	3	100%	33%	67%	100%
Learning Behavior Specialist I ESL Endorsement	8	8	100%	100%	0%	100%
Middle School Education English/Language Arts	1	0	0%	0%	0%	0%
Middle School Education Mathematics	1	1	100%	100%	0%	100%
Middle School Education Science	2	2	100%	50%	50%	100%
Nursing	73	66	90%	92%	2%	94%
Nursing Accelerated	6	1	17%	100%	0%	100%
Nutrition and Dietetics	4	4	100%	67%	33%	100%
Public Health Education	10	9	90%	22%	56%	78%
Total	198					

Caterpillar College of Engineering & Technology	Graduates	# With Data	Knowledge Rate	Employed	Continuing Education	With Career Outcomes
Civil Engineering	26	26	100%	88%	4%	92%
Construction	16	16	100%	100%	0%	100%
Electrical Engineering	25	25	100%	96%	4%	100%
Electrical Engineering Computer Option	10	10	100%	90%	10%	100%
Industrial Engineering	19	19	100%	100%	0%	100%
Manufacturing Engineering	2	2	100%	100%	0%	100%
Manufacturing Engineering Lean Manufacturing	8	8	100%	100%	0%	100%
Manufacturing Engr Technology	6	6	100%	100%	0%	100%
Mechanical Engineering	49	48	98%	91%	2%	94%
Mechanical Engineering Bio-Medical Engineering	7	7	100%	100%	0%	100%
Total	168					

College of Liberal Arts & Sciences	Graduates	# With Data	Knowledge Rate	Employed	Continuing Education	With Career Outcomes
Actuarial Science-Mathematics	2	1	50%	0%	0%	0%
Biochemistry	9	9	100%	25%	50%	75%
Biology	13	13	100%	56%	22%	78%
Biomedical Science	9	9	100%	67%	33%	100%
Biomedical Science Pre-Med	14	14	100%	64%	27%	91%
Biomedical Science Research & Development	1	1	100%	100%	0%	100%
Biomedical Science Veterinary Science	1	1	100%	0%	100%	100%
Chemistry ACS Certified	4	4	100%	100%	0%	100%
Chemistry Business	1	1	100%	0%	100%	100%
Chemistry High School Teacher Education	1	1	100%	100%	0%	100%
Chemistry Pre-Health Professions	4	2	50%	100%	0%	100%
Chemistry Pre-Medical	1	1	100%	100%	0%	100%
Chemistry Pre-Pharmacy	1	1	100%	0%	100%	100%
Computer Information Systems	3	2	67%	50%	0%	50%
Computer Information Systems Data Science	1	1	100%	100%	0%	100%
Computer Information Systems Software	2	2	100%	100%	0%	100%
Computer Science	22	21	95%	75%	5%	80%
Computer Science Computer Game Technology	4	4	100%	100%	0%	100%
Computer Science Data Science	6	6	100%	67%	33%	100%
Computer Science Software/ Web & Comp Security	8	8	100%	100%	0%	100%
Computer Science Web Technologies & Systems	1	1	100%	100%	0%	100%
Criminology	17	16	94%	62%	23%	85%
English	1	1	100%	0%	0%	0%
English Creative Writing	7	7	100%	86%	0%	86%
English Education (9-12)	7	7	100%	86%	14%	100%
English Literary Studies	3	3	100%	100%	0%	100%

College of Liberal Arts & Sciences	Graduates	# With Data	Knowledge Rate	Employed	Continuing Education	With Career Outcomes
English Professional Writing	2	2	100%	100%	0%	100%
Environmental Science Biology	3	3	100%	100%	0%	100%
General - Liberal Arts and Sciences	4	4	100%	100%	0%	100%
Hist/Social Studies Ed (9-12)	7	7	100%	86%	0%	86%
History	7	6	86%	50%	25%	75%
International Studies	7	7	100%	80%	20%	100%
LAS-Economics	5	5	100%	40%	60%	100%
Mathematics	3	3	100%	33%	33%	67%
Mathematics Education (9-12)	2	2	100%	100%	0%	100%
Medical Laboratory Science	3	3	100%	100%	0%	100%
Medical Laboratory Science General	1	0	0%	0%	0%	0%
Philosophy	3	2	67%	50%	50%	100%
Physics	3	3	100%	67%	0%	67%
Political Science	16	16	100%	57%	36%	93%
Psychology	61	57	93%	56%	37%	92%
Religious Studies	2	2	100%	100%	0%	100%
Social Work	18	18	100%	59%	41%	100%
Sociology	7	7	100%	60%	20%	80%
Statistics	4	4	100%	100%	0%	100%
World Languages & Cultures French	1	1	100%	0%	0%	0%
World Languages & Cultures Spanish	1	1	100%	100%	0%	100%
Total	303					

Turner School of  Entrepreneurship & Innovation	Graduates	# With Data	Knowledge Rate	Employed	Continuing Education	With Career Outcomes
Interdisciplinary Innovation	1	1	100%	0%	0%	0%
Total	1					

#### **GRADUATE PROGRAMS CAREER OUTCOMES 2021-2022**

	Graduates	# With Data	Knowledge Rate	Employed	Continuing Education	With Career Outcomes
Foster College of Business	39	36	92%	91%	0%	91%
Slane College of Communications & Fine Arts	7	7	100%	67%	17%	83%
College of Education & Health Sciences	294	228	78%	97%	1%	98%
Caterpillar College of Engineering & Technology	24	24	100%	96%	0%	96%
College of Liberal Arts & Sciences	25	23	92%	82%	18%	100%
Graduate Programs	389	318	82%	95%	2%	97%

#### **GRADUATE PROGRAMS CAREER OUTCOMES 2013-2022**

	2012-13	2013-14	2014-15	2015-16	2016-17	2017-18	2018-19	2019-20	2020-21	2021-22
ALL Graduate Degrees	95%	99%	99%	95%	98%	98%	97%	97%	93%	97%

**Graduates** = total number of graduates in the college

With Data = the number of graduates about whom we have data

**Knowledge Rate** = the percentage of the graduates about whom we have career outcomes information

Employed = employed, military service, service organization, artistic pursuits, performing arts auditions, fellowship, or own venture

Continuing Education = enrolled in graduate programs, professional school, specialized training programs, teacher certification, or second Bachelor's degree **Career Outcomes** = the sum of % Employed and % Continuing Education

(Due to rounding, the % Career Outcomes does not always equal the sum of % Employed and % Continuing Education)

#### **GRADUATE PROGRAMS CAREER OUTCOMES BY MAJOR 2021-2022**

Graduate Programs	Graduates	# With Data	Knowledge Rate	Employed	Continuing Education	With Career Outcomes
Accounting	1	1	100%	100%	0%	100%
Accounting 3/2	27	26	96%	88%	0%	88%
Biochemistry	1	1	100%	0%	100%	100%
BS/MS Biology 4/1	4	4	100%	75%	25%	100%
BS/MS Chemistry 4/1	1	1	100%	100%	0%	100%
Business Administration	10	8	80%	100%	0%	100%
Certificate - Counseling Clinical Mental Health	1	1	100%	100%	0%	100%
Certificate – Family Nurse Practitioner	5	5	100%	100%	0%	100%
Certificate - Management	1	1	100%	100%	0%	100%
Chemistry	2	2	100%	0%	100%	100%
Civil Engineering	11	11	100%	100%	0%	100%
Computer Information Systems Intelligent Systems/Databases	2	2	100%	100%	0%	100%
Computer Information Systems Software Engineering	1	1	100%	100%	0%	100%
Computer Science Emerging Topics in CS	1	1	100%	0%	100%	100%
Computer Science Intelligent Systems/Databases	7	6	86%	100%	0%	100%
Computer Science Software Engineering	5	4	80%	100%	0%	100%
Counseling Clinical Mental Health	64	48	75%	94%	4%	98%
Counseling Professional School	17	13	76%	100%	0%	100%
Doctor of Education - Higher Education	6	5	83%	100%	0%	100%
Doctor of Nursing Practice Family Nurse Practitioner	35	26	74%	100%	0%	100%
Doctor of Nursing Practice Leadership	7	6	86%	100%	0%	100%
Doctor of Physical Therapy	27	21	78%	86%	0%	86%
Educational Leadership - Higher Education Admin	2	2	100%	100%	0%	100%
Electrical Engineering	3	3	100%	100%	0%	100%
English	1	1	100%	100%	0%	100%
Game Design and Development	5	5	100%	60%	20%	80%

#### **GRADUATE PROGRAMS CAREER OUTCOMES BY MAJOR 2021-2022**

Graduate Programs	Graduates	# With Data	Knowledge Rate	Employed	Continuing Education	With Career Outcomes
Industrial Engineering	4	4	100%	75%	0%	75%
Leadership in Ed Admin	3	2	67%	100%	0%	100%
Mechanical Engineering	6	6	100%	100%	0%	100%
MFA in Studio Art Painting	1	1	100%	0%	0%	0%
MFA in Studio Art Visual Communications/Design	1	1	100%	100%	0%	100%
MS Nursing Administration	4	2	50%	100%	0%	100%
MSN Family Nurse Practitioner	104	85	82%	100%	0%	100%
Nonprofit Leadership	10	10	100%	100%	0%	100%
Nutrition and Wellness	9	9	100%	88%	0%	88%
Total	389					

Foster College of Business	# Employed	# Reporting Salary	% Reporting Salary	Low	High	Bradley Average	National Average
Accounting	4	3	75%	\$41,600	\$70,000	\$53,867	\$56,103
Accounting 3/2	22	19	86%	\$45,000	\$86,000	\$64,316	\$58,703
Actuarial Science - Business	3	2	67%	N/A	N/A	N/A	\$65,843
Business Administration	1	0	0%	N/A	N/A	N/A	\$56,391
Business-Economics	4	3	75%	\$26,000	\$60,000	\$47,500	\$56,034
Entrepreneurship	6	2	33%	N/A	N/A	N/A	\$50,821
Finance	16	7	44%	\$24,000	\$94,000	\$62,571	\$62,163
International Business	3	1	33%	N/A	N/A	N/A	\$54,578
Management and Leadership	17	9	53%	\$31,200	\$79,500	\$47,109	\$56,391
Management and Leadership Business Law	2	1	50%	N/A	N/A	N/A	N/A
Management and Leadership Human Resource Management	12	8	67%	\$35,000	\$55,000	\$47,970	\$50,602
Management Information Systems	2	1	50%	N/A	N/A	N/A	\$64,734
Management Information Systems Business Analytics	1	1	100%	N/A	N/A	N/A	\$52,778
Management Information Systems Cybersecurity	6	3	50%	\$40,000	\$69,000	\$56,333	\$57,769
Marketing	22	9	41%	\$30,000	\$65,000	\$50,256	\$49,481
Marketing Global Supply Chain Management	1	1	100%	N/A	N/A	N/A	N/A
Marketing Professional Selling	4	2	50%	N/A	N/A	N/A	\$45,713
Marketing Social Media Marketing	5	3	60%	\$35,000	\$79,500	\$56,500	\$46,222
College Total	131	75	57%	\$24,000	\$94,000	\$56,294	

Slane College of Communications & Fine Arts	# Employed	# Reporting Salary	% Reporting Salary	Low	High	Bradley Average	National Average
Animation & Game Design	1	1	100%	N/A	N/A	N/A	N/A
Communication Advertising	1	1	100%	N/A	N/A	N/A	\$45,556
Communication Advertising & Public Relations	18	6	33%	\$39,520	\$73,000	\$54,420	\$45,556
Communication Journalism	8	4	50%	\$31,200	\$50,000	\$39,800	\$40,405
Communication Organizational Communication	7	2	29%	N/A	N/A	N/A	\$49,179
Communication Public Relations	4	0	0%	N/A	N/A	N/A	\$45,556
Communication Sports Communication	16	6	38%	\$31,200	\$50,000	\$39,200	\$43,919
Communication Television Arts	8	1	13%	N/A	N/A	N/A	\$46,222
Interactive Media	5	2	40%	N/A	N/A	N/A	N/A
Interactive Media Animation	15	3	20%	\$40,000	\$46,800	\$44,187	N/A
Interactive Media Game Design	13	5	38%	\$34,320	\$115,000	\$57,784	N/A
Music	2	0	0%	N/A	N/A	N/A	\$45,420
Music & Entertainment Industry	8	3	38%	\$30,000	\$52,000	\$37,733	\$39,993
Music Business	6	2	33%	N/A	N/A	N/A	\$39,993
Music Education Instrumental	4	2	50%	N/A	N/A	N/A	\$41,012
Music Education Vocal	2	2	100%	N/A	N/A	N/A	\$41,012
Music Performance Band/Orch Inst	2	1	50%	N/A	N/A	N/A	\$41,476
Music Performance Voice	1	1	100%	N/A	N/A	N/A	\$41,476
Studio Art Graphic Design	9	5	56%	\$29,120	\$56,000	\$42,812	\$44,078
Studio Art Photography	5	1	20%	N/A	N/A	N/A	\$44,347
Theatre Arts	2	1	50%	N/A	N/A	N/A	\$36,109
Theatre Arts Performance	4	2	50%	N/A	N/A	N/A	\$36,109
Theatre Arts Production	1	1	100%	N/A	N/A	N/A	\$36,109
User Experience Design	10	5	50%	\$52,000	\$125,000	\$84,660	N/A
College Total	153	57	37%	\$24,960	\$125,000	\$46,455	

The National Average (Mean) is from the *National Association of College and Employers Salary Survey*, Summer 2022 that compiles final starting salaries for the class of 2021. Majors with only one or two reported salaries are not shown but included in college average.

Smith Career Center careers@bradley.edu (309) 677-2510

College of Education & Health Sciences	# Employed	# Reporting Salary	% Reporting Salary	Low	High	Bradley Average	National Average
Early Childhood Education ESL Endorsement	6	1	17%	N/A	N/A	N/A	\$39,174
Elementary Education ESL Endorsement	22	10	45%	\$20,000	\$58,250	\$40,431	\$39,174
FCS Dietetics	1	1	100%	N/A	N/A	N/A	\$38,538
FCS Hospitality Leadership	7	5	71%	\$29,120	\$60,000	\$39,376	\$38,989
FCS Hospitality Management	2	2	100%	N/A	N/A	N/A	\$38,989
Health Science	10	3	30%	\$14,400	\$35,000	\$26,867	N/A
Kinesiology and Health Science	1	1	100%	N/A	N/A	N/A	N/A
Learning Behavior Specialist I ESL Endorsement	8	4	50%	\$29,850	\$42,000	\$37,963	\$41,636
Middle School Education Mathematics	1	0	0%	N/A	N/A	N/A	\$39,174
Middle School Education Science	1	0	0%	N/A	N/A	N/A	\$39,174
Nursing	59	42	71%	\$35,360	\$85,000	\$65,420	\$59,532
Nursing Accelerated	1	0	0%	N/A	N/A	N/A	\$59,532
Nutrition and Dietetics	2	1	50%	N/A	N/A	N/A	\$38,538
Public Health Education	2	1	50%	N/A	N/A	N/A	\$44,856
College Total	123	71	58%	\$14,400	\$85,000	\$53,931	

Caterpillar College of Engineering & Technology	# Employed	# Reporting Salary	% Reporting Salary	Low	High	Bradley Average	National Average
Civil Engineering	23	16	70%	\$58,200	\$76,200	\$65,969	\$61,314
Construction	16	8	50%	\$60,000	\$75,000	\$67,875	\$62,491
Electrical Engineering	24	21	88%	\$62,000	\$86,688	\$74,408	\$78,148
Electrical Engineering Computer Option	9	7	78%	\$60,000	\$90,000	\$73,929	\$87,610
Industrial Engineering	19	14	74%	\$40,000	\$77,812	\$67,612	\$68,439
Manufacturing Engineering	2	0	0%	N/A	N/A	N/A	\$70,405
Manufacturing Engineering Lean Manufacturing	7	6	86%	\$60,000	\$75,000	\$65,500	N/A
Manufacturing Engr Technology	6	3	50%	\$50,000	\$68,000	\$61,000	\$61,146
Mechanical Engineering	43	31	72%	\$50,000	\$149,968	\$71,284	\$67,744
Mechanical Engineering Bio-Medical Engineering	7	6	86%	\$41,600	\$75,000	\$62,197	\$65,384
College Total	156	112	72%	\$40,000	\$149,968	\$69,501	

College of Liberal Arts & Sciences	# Employed	# Reporting Salary	% Reporting Salary	Low	High	Bradley Average	National Average
Biochemistry	2	1	50%	N/A	N/A	N/A	\$44,209
Biology	5	2	40%	N/A	N/A	N/A	\$38,782
Biomedical Science	4	2	50%	N/A	N/A	N/A	\$46,391
Biomedical Science Pre-Med	7	3	43%	\$35,360	\$65,000	\$53,453	\$49,033
Biomedical Science Research & Development	1	0	0%	N/A	N/A	N/A	\$38,782
Chemistry ACS Certified	4	2	50%	N/A	N/A	N/A	\$45,430
Chemistry High School Teacher Education	1	0	0%	N/A	N/A	N/A	\$41,012
Chemistry Pre-Health Professions	2	1	50%	N/A	N/A	N/A	\$49,033
Chemistry Pre-Medical	1	1	100%	N/A	N/A	N/A	\$49,033
Computer Information Systems	1	1	100%	N/A	N/A	N/A	\$79,267
Computer Information Systems Data Science	1	0	0%	N/A	N/A	N/A	N/A
Computer Information Systems Software	1	0	0%	N/A	N/A	N/A	N/A
Computer Science	15	8	53%	\$58,000	\$90,000	\$76,050	\$86,281
Computer Science Computer Game Technology	4	3	75%	\$58,000	\$94,000	\$75,667	N/A
Computer Science Data Science	4	2	50%	N/A	N/A	N/A	N/A
Computer Science Software/ Web & Comp Security	6	6	100%	\$70,000	\$110,000	\$83,000	N/A
Computer Science Web Technologies & Systems	1	0	0%	N/A	N/A	N/A	N/A
Criminology	8	3	38%	\$30,000	\$44,000	\$37,147	\$37,572
English Creative Writing	6	3	50%	\$36,400	\$58,500	\$44,807	\$40,476
English Education (9-12)	6	0	0%	N/A	N/A	N/A	\$41,012
English Literary Studies	2	2	100%	N/A	N/A	N/A	\$40,348
English Professional Writing	2	1	50%	N/A	N/A	N/A	\$40,476
Environmental Science Biology	3	2	67%	N/A	N/A	N/A	\$38,782
General - Liberal Arts and Sciences	2	0	0%	N/A	N/A	N/A	\$45,845

The National Average (Mean) is from the *National Association of College and Employers Salary Survey*, Summer 2022 that compiles final starting salaries for the class of 2021. Majors with only one or two reported salaries are not shown but included in college average.

Smith Career Center careers@bradley.edu (309) 677-2510

College of Liberal Arts & Sciences	# Employed	# Reporting Salary	% Reporting Salary	Low	High	Bradley Average	National Average
Hist/Social Studies Ed (9-12)	6	3	50%	\$43,921	\$48,000	\$45,307	\$41,012
History	2	1	50%	N/A	N/A	N/A	\$44,178
International Studies	4	1	25%	N/A	N/A	N/A	\$50,335
LAS-Economics	2	1	50%	N/A	N/A	N/A	\$62,832
Mathematics	1	1	100%	N/A	N/A	N/A	\$66,657
Mathematics Education (9-12)	2	0	0%	N/A	N/A	N/A	\$41,012
Medical Laboratory Science	3	3	100%	\$33,800	\$55,307	\$47,313	\$52,306
Philosophy	1	1	100%	N/A	N/A	N/A	\$45,605
Physics	2	1	50%	N/A	N/A	N/A	\$69,420
Political Science	8	5	63%	\$23,000	\$105,000	\$47,960	\$48,380
Psychology	29	14	48%	\$26,000	\$79,132	\$40,150	\$39,882
Religious Studies	2	1	50%	N/A	N/A	N/A	\$40,331
Social Work	10	6	60%	\$35,360	\$50,000	\$43,305	\$36,375
Sociology	3	2	67%	N/A	N/A	N/A	\$42,664
Statistics	3	2	67%	N/A	N/A	N/A	\$75,457
World Languages & Cultures Spanish	1	1	100%	N/A	N/A	N/A	\$44,127
College Total	169	87	51%	\$23,000	\$117,395	\$53,540	

Turner School of Entrepreneurship & Innovation	# Employed	# Reporting Salary	% Reporting Salary	Low	High	Bradley Average	National Average
Interdisciplinary Innovation	0	0	0%	N/A	N/A	N/A	\$43,416
School Total	0	0	0%	N/A	N/A	N/A	

<b>Graduate Programs</b>	# Employed	# Reporting Salary	% Reporting Salary	Low	High	Bradley Average	National Average
Accounting	1	1	100%	N/A	N/A	N/A	\$58,703
Accounting 3/2	27	19	70%	\$45,000	\$86,000	\$64,316	\$58,703
Biochemistry	1	0	0%	N/A	N/A	N/A	\$56,545
BS/MS Biology 4/1	4	1	25%	N/A	N/A	N/A	\$52,758
BS/MS Chemistry 4/1	1	0	0%	N/A	N/A	N/A	\$60,036
Business Administration	10	1	10%	N/A	N/A	N/A	\$82,253
Certificate - Counseling Clinical Mental Health	1	0	0%	N/A	N/A	N/A	N/A
Certificate – Family Nurse Practitioner	5	0	0%	N/A	N/A	N/A	N/A
Certificate - Management	1	0	0%	N/A	N/A	N/A	N/A
Chemistry	2	0	0%	N/A	N/A	N/A	\$60,036
Civil Engineering	11	8	73%	\$52,000	\$100,000	\$65,505	\$70,696
Computer Information Systems Intelligent Systems/Databases	2	1	50%	N/A	N/A	N/A	\$91,548
Computer Information Systems Software Engineering	1	1	100%	N/A	N/A	N/A	\$91,548
Computer Science Emerging Topics in CS	1	0	0%	N/A	N/A	N/A	\$111,165
Computer Science Intelligent Systems/Databases	7	1	14%	N/A	N/A	N/A	\$111,165
Computer Science Software Engineering	5	0	0%	N/A	N/A	N/A	\$111,165
Counseling Clinical Mental Health	64	4	6%	\$45,000	\$56,160	\$50,290	\$55,336
Counseling Professional School	17	3	18%	\$49,000	\$60,000	\$54,333	\$49,506
Doctor of Education - Higher Education	6	0	0%	N/A	N/A	N/A	\$90,941
Doctor of Nursing Practice Family Nurse Practitioner	35	1	3%	N/A	N/A	N/A	\$105,764
Doctor of Nursing Practice Leadership	7	1	14%	N/A	N/A	N/A	\$105,764
Doctor of Physical Therapy	27	5	19%	\$40,000	\$75,000	\$64,320	\$70,891
Educational Leadership - Higher Education Admin	2	0	0%	N/A	N/A	N/A	\$52,906
Electrical Engineering	3	3	100%	\$68,000	\$93,600	\$84,937	\$97,808

Graduate Programs	# Employed	# Reporting Salary	% Reporting Salary	Low	High	Bradley Average	National Average
English	1	1	100%	N/A	N/A	N/A	\$50,844
Game Design and Development	5	2	40%	N/A	N/A	N/A	N/A
Industrial Engineering	4	2	50%	N/A	N/A	N/A	\$80,283
Leadership in Ed Admin	3	0	0%	N/A	N/A	N/A	\$52,906
Mechanical Engineering	6	2	33%	N/A	N/A	N/A	\$83,370
MFA in Studio Art Painting	1	0	0%	N/A	N/A	N/A	\$38,444
MFA in Studio Art Visual Communications/Design	1	0	0%	N/A	N/A	N/A	\$68,552
MS Nursing Administration	4	0	0%	N/A	N/A	N/A	\$85,875
MSN Family Nurse Practitioner	104	0	0%	N/A	N/A	N/A	\$85,875
Nonprofit Leadership	10	3	30%	\$31,200	\$40,000	\$36,733	\$65,706
Nutrition and Wellness	9	0	0%	N/A	N/A	N/A	\$47,041
Grand Total	389	60	15%	\$31,200	\$114,000	\$65,093	

#### **BACCALAUREATE DEGREE CAREER OUTCOMES BY ETHNICITY & GENDER 2021-2022**

	Graduates	# With Data	Knowledge Rate	Employed	Continuing Education	With Career Outcomes				
Ethnicity										
Asian	47	42	89%	82%	15%	97%				
Black or African American	72	66	92%	72%	14%	86%				
Latinx	75	71	95%	68%	17%	86%				
Multiracial	61	57	93%	81%	10%	90%				
White/Caucasian	790	754	95%	78%	14%	92%				
Unknown Ethnicity	19	16	84%	79%	7%	86%				
Gender										
Female	538	510	95%	75%	17%	92%				
Male	523	493	94%	81%	10%	91%				
Additional Gender Category	3	3	100%	67%	0%	67%				
ALL Baccalaureate Degrees	1064	1006	95%	78%	14%	91%				

Graduates = total number of graduates

With Data = the number of graduates about whom we have data

Knowledge Rate = the percentage of the graduates about whom we have career outcomes information

Employed = employed, military service, service organization, artistic pursuits, performing arts auditions, fellowship, or own venture

Continuing Education = enrolled in graduate programs, professional school, specialized training programs, teacher certification, or second Bachelor's degree

Career Outcomes = the sum of % Employed and % Continuing Education (Due to rounding, the % Career Outcomes does not always equal the sum of % Employed and % Continuing Education)

**Female =** Responded as Female or as Transwoman Male= Responded as Male or Transman

Additional Gender Category = Responded as Prefer Not to Disclose, Non-Binary/Third Gender, or Choose to Self-Identify with an Identity Not Listed Above

#### **GRADUATE PROGRAM CAREER OUTCOMES BY ETHNICITY & GENDER 2021-2022**

	Graduates	# With Data	Knowledge Rate	Employed	Continuing Education	With Career Outcomes				
Ethnicity										
Asian	25	19	76%	95%	5%	100%				
Black or African American	51	35	69%	97%	3%	100%				
Latinx	21	16	76%	94%	0%	94%				
Multiracial	6	6	100%	83%	17%	100%				
Native American or Alaska Native	1	1	100%	100%	0%	100%				
White/Caucasian	244	207	85%	95%	1%	97%				
Unknown Ethnicity	41	34	83%	91%	3%	94%				
Gender										
Female	288	234	81%	94%	2%	96%				
Male	101	84	83%	93%	2%	95%				
Graduate Programs	389	318	82%	95%	2%	97%				

Graduates = total number of graduates

With Data = the number of graduates about whom we have data

Knowledge Rate = the percentage of the graduates about whom we have career outcomes information

Employed = employed, military service, service organization, artistic pursuits, performing arts auditions, fellowship, or own venture

Continuing Education = enrolled in graduate programs, professional school, specialized training programs, teacher certification, or second Bachelor's degree

Career Outcomes = the sum of % Employed and % Continuing Education (Due to rounding, the % Career Outcomes does not always equal the sum of % Employed and % Continuing Education)

**Female =** Responded as Female or as Transwoman Male= Responded as Male or Transman

Additional Gender Category = Responded as Prefer Not to Disclose, Non-Binary/Third Gender, or Choose to Self-Identify with an Identity Not Listed Above

#### **EMPLOYMENT HIGHLIGHTS OF BACCALAUREATE GRADUATES**

- 78% (732) of all reported baccalaureate graduates are documented as employed.
- 70% (515) of those employed are employed in Illinois.
- 5% (36) of those employed are employed in Missouri.
- 4% (26) of those employed are employed in Wisconsin.
- 2% are employed in each of the following states: Florida (16), Texas (13), Iowa (12), Indiana (12), Minnesota (12), and California (11).
- 286 graduates are employed in Chicago and the surrounding suburbs. This represents 39% of those reported as employed. Chicago and the surrounding suburbs are defined as all the cities in Cook, DuPage, Lake IL, Lake IN, and Will Counties.
- 217 graduates are employed in the Peoria area. This represents 30% of those reported as employed. The Peoria area is defined as all the cities in Marshall, Peoria, Stark, Tazewell, & Woodford Counties. Please note this represents a 3% increase in the Peoria area compared to 2020-2021.
- Baccalaureate graduates are employed with 522 different organizations.
- Baccalaureate graduates are employed in 33 different states or territories (see below).
- Baccalaureate graduates are employed in 6 countries outside the U.S. (see below).

#### **States Where Graduates Are Employed**

(states in which 5 or more graduates are employed are **bolded**)

Arkansas (1) Missouri (36)
Arizona (7) Mississippi (1)
California (11) North Carolina (2)
Colorado (3) New Hampshire (1)

Connecticut (1) Nevada (2) New York (6) Florida (16) Georgia (7) **Ohio (5)** Oregon (4) Hawaii (1) Pennsylvania (1) Iowa (12) Illinois (515) South Carolina (1) Indiana (12) Tennessee (4) Kansas (1) **Texas** (13) Kentucky (3) Utah (1) Louisiana (3) Virginia (2) Massachusetts (1) Washington (2) Wisconsin (26) Michigan (3)

Minnesota (12)

#### **Global Locations Where Graduates Are Employed**

Austria (1)

Costa Rica (1)

France (2)

Germany (1)

Japan (2)

South Korea (1)

#### TOP EMPLOYERS OF 2021-2022\*

#### **Baccalaureate Degree Recipients**

Advocate Lutheran General Hospital

Aerotek

Amazon.com, Inc.

ARi

Avionos

Belcan, LLC

Boeing

**Bradley University** 

Caterpillar Inc.

Children's Home Association of Illinois

Deep Silver Volition LLC

Deere & Company

Enterprise Rent-A-Car

Epic Systems Corporation

HNI | HON | Allsteel

Kohl's, Inc.

Manhard Consulting, Ltd.

Milwaukee Tool

**Motorola Solutions** 

Natural Fiber Welding

Northwestern Medicine

Northwestern Memorial Hospital

Orland School District 135

OSF HealthCare System

Pekin Public School District 108

Peoria Public Schools District 150

PricewaterhouseCoopers (PwC)

Produce Pro Software

**RLI** Corporation

Simantel Group

State Farm Insurance

**Target Corporation** 

The Walt Disney Company

UnityPoint Health

#### **Graduate Degree Recipients**

Athletico

**Bradley University** 

Caterpillar Inc.

PricewaterhouseCoopers (PwC)

Springfield Clinic

UnityPoint Health

<sup>\*</sup>Includes organizations employing 3 or more 2021-2022 graduates.

#### TOP EMPLOYERS BY COLLEGE and GRADUATE PROGRAMS

#### Foster College of

#### **Business**

Baccalaureate graduates are employed at 106 different organizations.

Organizations employing 2 or more students:

- Abstrakt Marketing Group
- Amazon.com, Inc.
- Baker Tilly US, LLP
- Caterpillar Inc.
- Crowe LLP
- Enterprise Rent-A-Car
- HNI | HON | Allsteel
- Kohl's, Inc.
- KPMG, LLP
- PricewaterhouseCoopers (PwC)
- RLI Corporation
- RSM US LLP
- ULINE

#### Slane College of

#### **Communications & Fine Arts**

Baccalaureate graduates are employed at 133 different organizations.

Organizations employing 2 or more students:

- ALDI
- Amazon.com, Inc.
- Bradley University
- Deep Silver Volition LLC
- Deere & Company
- Kane County Cougars
- RLI Corporation
- Simantel Group
- Target Corporation
- The Walt Disney Company

#### College of

#### **Education & Health Sciences**

Baccalaureate graduates are employed at 88 different organizations.

Organizations employing 2 or more students:

- Advocate Aurora Health
- Advocate Lutheran General Hospital
- Barnes-Jewish Hospital
- McNeese State University
- Northwestern Medicine
- Northwestern Memorial Hospital
- Orland School District 135
- OSF HealthCare System
- Pekin Public School District 108
- Peoria Area Convention & Visitors Bureau
- Peoria Public Schools District 150
- Silver Cross Hospital
- The Walt Disney Company
- UnityPoint Health

#### Caterpillar College of

#### **Engineering & Technology**

Baccalaureate graduates are employed at 113 different organizations.

Organizations employing 2 or more students:

- Aerotek
- ARi
- Belcan, LLC
- Boeing
- Caterpillar Inc.
- Clune Construction Company
- Deere & Company
- Eaton Corporation
- HNI | HON | Allsteel
- LendLease Corporation
- Manhard Consulting, Ltd.
- Maurer-Stutz, Inc.
- Milwaukee Tool
- Motorola Solutions
- Strand Associates, Inc.

#### College of

#### **Liberal Arts & Sciences**

Baccalaureate graduates are employed at 131 different organizations.

Organizations employing 2 or more students:

- Aptitive
- AT&T
- Bradley University
- Caterpillar Inc.
- Children's Home Association of Illinois
- Enterprise Rent-A-Car
- Epic Systems Corporation
- Johnson & Johnson
- OSF HealthCare System
- PAL Health Technologies and Reditus Laboratories
- Peoria Public Schools District 150
- Produce Pro Software
- State Farm Insurance
- The Center for Youth & Family Solutions
- UnityPoint Health
- University of Minnesota

#### Turner School of

#### **Entrepreneurship & Innovation**

No Baccalaureate graduates are employed. This is the first year reporting for the Turner School of Entrepreneurship & Innovation

#### TOP EMPLOYERS BY COLLEGE and GRADUATE PROGRAMS

#### **Graduate Programs**

Graduate Degree recipients are employed at 244 different organizations. Organizations employing 2 or more students:

- Athletico
- Baker Tilly US, LLP
- Bradley University
- Caterpillar Inc.
- CliftonLarsonAllen LLP
- Crowe LLP
- Deep Silver Volition LLC
- Illinois Central College
- KPMG, LLP
- LifeStance Health
- Ochsner Health
- Orthopedic Center of Illinois
- OSF HealthCare System
- PricewaterhouseCoopers (PwC)
- RSM US LLP
- Sasinfoinc
- Springfield Clinic
- UnityPoint Health

#### **EMPLOYERS OF ALL Baccalaureate and Graduate Degree Recipients**

309Marketing 360 Yield Center

Abstrakt Marketing Group

Accel Construction Services Group, LLC

Accenture

Accion Opportunity Fund Accugen Laboratories Actalent Services

Addison Police Department Advanced Industrial Computer Advanced Pain Intervention

Advanced Technology Services (ATS)

Advocate Aurora Health Advocate Children's Hospital Advocate Lutheran General Hospital

Aerotek

AFE Construction, LLC

Alamance County Health Department Alcoholic Rehabilitation Community

Home ALDI

All Points PR Almost Home Kids

ALSAC-St. Jude Children's Research

Hospital AltaMed

Amazon.com, Inc.

Amdocs Ameren

American Association of Insurance

Services

American Cancer Society

AmeriCorps

Anheuser-Busch, Inc.

Ann & Robert H. Lurie Children's

Hospital of Chicago Antioch Group, Inc. (The)

Aon Hewitt

Apostolic Christian LifePoints

Aptitive

Arbor Park School District 145

Arch Angel Services

Ardmore Roderick (formerly The

Roderick Group, Inc.)

ARi Aris PT

Arkadia - Austrian Basketball Team Arkansas Children's Hospital Arlington Heights School District 25 ArtsPartners of Central Illinois, Inc. ASAP Marketing Solutions

Ascension Medical Group Asian Human Services

Associated Home Health Care Services

Assurant AT&T Athletico

ATI Physical Therapy Atkore International Audacious Ink

Avalon Health Care

Avera Avionos AVI-SPL

Baker Tilly US, LLP Bank of America

Barbaroga

Barnes & Noble Education Barnes-Jewish Hospital Barnyard Marketing

Batavia Public School District 101

Bath & Body Works
Baxter Credit Union
Baxter International Inc.

BeFit Physical Therapy & Pilates

Belcan, LLC

Bella Baby Photography Bellin Health Systems Beloit Sky Carp Best Buddies BestMed Clinics BetterMynd

Big Picture Social Media Marketing

BJC HealthCare Blessing Health System Bloch Vision Care

Blue Chip Marketing Worldwide Blue Cross Blue Shield of Illinois

Blue Ridge Forge Inc.
BlueGrace Logistics
Blunier Builders Inc.

Body Gears Physical Therapy Body One Physical Therapy and University of Indianapolis

Boeing

Braden Counseling Center

Bradley School District 61 Bradley University Branded Custom Sportswear

Brandt Industries
Brightsharks Engineering
Broadcast Music Inc. (BMI)
Brown & Momen Incorporated

Bryant & Stratton College Building Together Builtech Services, LLC Bureau Veritas Group Burke Neurological Institute

Burns & McDonnell C&R Mechanical Company C.H. Robinson

Calamos Investments Calculated Hire Cambria Care Center Cambridge Associates Camping World

Campus Crusade for Christ (CRU)
Canes Baseball Illinois

CanyonView Physical Therapy

Care for Friends Cargill, Inc.

Caribou Medical Center Carle Foundation Hospital Cartland Kraus Engineering

Catalyst Charter Catalyst Schools Caterpillar Inc.

Catholic Charities of the Archdiocese of

Chicago CBRE Inc.

CBS4 | WHBF-TV - Nexstar

Center for Prevention of Abuse

Broadcasting Inc.

Central School District 51 Charles Industries Ltd. Cherry Lake Publishing Group Chestnut Health Systems Cheyenne County Hospital Chicago Fire Soccer Club

Chick-fil-A Peoria

Children's Home Association of Illinois Children's Hospital of Wisconsin Chino Valley Unified School District Chris Withers Photography

City Year
CL Enterprises
Cleaver-Brooks, Inc.

CliftonLarsonAllen LLP Cloud Space

CloudData Technology LLC Clune Construction Company

CMS-Cepcor

Cobb Nephrology Hypertension, PC

Codilis & Associates, P.C. Collins Aerospace Columbia Basin College

Comanche County Memorial Hospital

Comfort Keepers
Commercial Credit Group
Community Health Network
Community Resource & Counseling
Center

Community Unit School District 200 Community Unit School District 300

Concordia St. Paul

Connections Health Solutions

Constellation Energy

Cook County Health & Hospitals System

(CCHHS)

Cook County School District 130

Cope Plastics, Inc.
Core Growth Holdings Inc.
Corpo Bello Salon & Spa
Costco Wholesale
Cotter Consulting, Inc.

Crane Equipment & Service

Crawford, Murphy & Tilly, Inc. - CMT

Creative Healing Art Therapy

Crisis Nursery Crowe LLP CSE Software Inc. CSL Plasma CTS Health CVS Health

Cyosure Technology D Construction, Inc. D.H. Blattner & Sons Darvin Furniture & Mattress **Davidson Hospitality Group** Dayton Public Schools Deep Silver Volition LLC Deer Valley Resort Deere & Company

Deerfield Public School District 109

Deibel Laboratories

DeKalb County School District

Department of Public Health

Der Bergbauernwirt Didact Management DiMeo Brothers, Inc.

DLR Group DMC, Inc.

Dodge Park Residential Care Facility

Dovenmuehle Mortgage, Inc.

**Dover Corporation** 

DSN / Diversified Services Network, Inc

**Dubak Electrical Group** 

Duly Health and Care (formerly DuPage

Medical Group)

**Dunlap Community Unit School District** 

323

**Durex Industries** 

DuSable Black History Museum

DW Mechanical, Inc. East Alabama Mental Health East Aurora School District 131 East Moline School District 37 Easterseals Central Illinois

**Eaton Corporation** Echo Global Logistics EcoMetric Consulting LLC ECS Psychological Services

**Edge Counseling** 

Edward Hospital & Health Services

Einstein Healthcare Network Eli Lilly and Company

Elite Electronic Engineering, Inc.

Elmhurst Park District Elmwood C.U.S.D. 322

**Emerald City Emory Healthcare** Emos Ice Cream Shack Encompass Health

Encore Event Technologies

**Encore Global** 

Enterprise Rent-A-Car

Environmental Systems Design, Inc.

(ESD)

enVision Events Inc.

EP!C | Empowering People !nspiring

Capabilities Epic Games

**Epic Systems Corporation** 

Epsilon

Equitable Advisors Ernst & Young L.L.P. Evenson Counseling

Everi

Fabulous Frames & Art

Farmington Central CUSD #265

Farnsworth Group FastMed Urgent Care FEV North America, Inc.

Fifty & Five Finish Line, Inc.

First Mid-America Credit Union Flagstaff Medical Center

FMC Corporation

Foothills Sports Medicine Physical

Therapy

Forest Preserves of Cook County Police

Department

Fort Transfer Company Fortitude Systems Fortress Bank

Foth & Van Dyke, LLC

Fountain-Fort Carson School District 8

Franciscan Health Fulton 58 Public Schools Gartner, Inc

Gateway Foundation

Gateway Regional Medical Center

GE Healthcare General Dynamics

General George S. Patton School District

133

General Motors Genesis Health System George Butler Associates, Inc. Germantown Hills Fire Protection

District

Gibson Area Hospital & Health Services

Gilbane Building Company Glenview District 34 Global Payments

Golden Isles Convention & Visitors

Bureau Golden Surrogacy Goodings Grove GoodJava, Inc.

Grav Television

Gorenz & Associates Ltd. Government of France Grassi Retina

Great River Shakespeare Festival Greater Midwest Urgent Care

Green View Companies

Greenbrier Nursing and Rehabilitation

Center of Palestine **GSD** Construction Guaranteed Digital

Guardian Angel Community Services

Gundersen Health System

Gurnee Hvundai Half Price Books

Hampton, Lenzini and Renwick, Inc. Hanson Professional Services, Inc.

Hardin Industries LLC

Harmon, Inc.

Harney County School District 3

**HBK** Engineering HCA East Florida Division **HCL** Technologies Head For The Cure

Health Partners Specialty Center - Lung

& Sleep Health Heartland Health Services Helios Construction Services

HellermannTyton

Hershey Entertainment & Resorts

Company

Hexaware Technologies Ltd. Heyl Royster Voelker & Allen

Highland Park Hospital Hilgart Wilson HNI | HON | Allsteel

Hoblit Law

Home Partners of America

Hub Group Hunter Media, LLC Hutchison Engineering, Inc. ICF International Inc. IDOT | Illinois Department of

Transportation

**IHMA** 

Illini Bluffs School District #327 Illinois Air National Guard

Illinois Association of Free & Charitable

Clinics

Illinois Bone & Joint Institute Illinois CancerCare, P.C. Illinois Central College Illinois Mutual

Illinois Valley Central Unit (IVC)

District 321

Immacolata Catholic School Impact Networking, LLC InContext Solutions

Indiana State Correctional Facility

IndieCade

Infrastructure Engineering, Inc.

InnerVision

Inomagen Therapeutics Inova Physical Therapy Center

Intellihot Inc.

Intermountain Medical Center **International Quality Contracting** 

Irvin Bourne for Illinois

IU Health Ivy Rehab

Japan Exchange and Teaching (JET)

Program

Jessup Manufacturing Company Jest Murder Mystery Company

Jewel-Osco

John G. Shedd Institute for the Arts

Johnson & Johnson Jtec Industries, Inc.

Jump Trading Simulation and Education

Center

Justice Resource Institute Kane County Cougars

KBD Edge Keeley Rankin Keiser University

Keith Engineering Design, Inc.

Keller Postman LLC

Keller Williams Realty - Joanne Delpizzo

and Associates Kenall Manufacturing

Kerber, Eck & Braeckel | KEB Kerkstra Elementary School - Forest

Ridge District 142

Kids TLC

Kildeer Countryside School District 96 Kinnikinnick School District 131

Koch Consultants, Ltd.

Koei Veritas Middle and High School

Kohl's, Inc.

Komatsu America Corp.

KPMG, LLP

Kwame Building Group

L&T Technology Services Limited LA Downtown Medical Center Labcorp Drug Development Lake Forest Acute Care

Lantern Therapy

LCH Health and Community Services

LEARN Behavioral Lee & Associates Lee Memorial Hospital

Legal Aid Society of Middle Tennessee

Leica Biosystems

Leidos

LendLease Corporation Leo Cancer Care

Les Turner ALS Foundation Lettuce Entertain You Enterprises

Leverage Lewis Motors Liberty CUSD #2

Liberty Elementary School District No.

25

Life Solutions Counseling Associates

LifeStance Health Light & Wonder

Limberg & Associates Counseling

Limestone Community High School

District 310

Lincoln Land Community College

Live Nation Lochmueller Group Lombard Historical Society Long Painting Company

Lotsu Digestive Health and Nutrition Loyola University Medical Center

LSS - Lutheran Hillside Village

Luminos Labs

Lutheran Social Services of Illinois M. A. Mortenson Company MD Anderson Cancer Center

Macanda

MacLean-Fogg Company

Macy's, Inc.

Main Street Counseling Manhard Consulting, Ltd. Marc J. Bern & Partners LLP

Maria Parham GI

Marianjoy Rehabilitation Hospital Marshfield Clinic Health System Mason District Hospital

Material Testing Consultants Matrix Design, LLC

MATRIX Document Imaging, Inc.

Maui Jim, Inc. Maurer-Stutz, Inc.

Maxim Healthcare Services

Mayo Clinic

McCarthy Building Companies, Inc. McLaren Macomb Medical Center

McNeese State University

MD at Home

Medical Hills Internists

Medix

Memorial Health System - Springfield,

IL

Menards, Inc.

MercyCare HOPE Child & Family

Counseling, Inc. Merieux Nutrisciences

Metamora Township High School

District 122

Metropolitan Pain and Spine Institute PC

Microsoft Corp.

Mid-America Emergency Physicians

Midtown Athletic Club Midwest Express Clinic

Mildred Lane Kemper Art Museum

Miles Partnership Milwaukee Tool

Mississippi Valley Surgery Center Missouri Baptist Medical Center Mitsubishi Logisnext Americas

Corporation Mizuno USA

Mohr & Kerr Engineering & Land

Surveying

Mokena Elementary School District 159 Moline-Coal Valley School District No.

40

Molson Coors Beverage Company Monument Health Hospital

Morgan Stanley Morris Deluski Smith

Morris Hospital & Healthcare Centers

Morton Community Bank

Morton Community Unit School District

709

Motorola Solutions

Multicare Allenmore Hospital

Musco Sports Lighting and Penn Central

Mall

Naperville Community Unit School

District 203 Nasdag

Nate's Custom Boats and Accessories

Natural Fiber Welding NBC Chicago ND Paper

Neal Math and Science Academy

New York Life Insurance

News-Gazette Nikola Motors

Norfolk Southern Corporation

Norman Smile Center

North Central Behavioral Health Systems North Central Family Medical Center:

Full Spectrum Healthcare North Chicago District 187 Northeastern Illinois University Northern Navajo Medical Center Northern Trust Corporation Northrop Grumman Corporation NorthShore Orthopedic Institute Northwest Pulmonary and Sleep

Medicine

Northwestern Medicine

Northwestern Medicine Palos Hospital Northwestern Memorial Hospital

Northwestern Mutual Norton Healthcare

Novartis

NSS Avionics Systems Development

NTT Data Corporation
nVidia Corporation
Oakton Community College

Ochsner Health

Ombudsman West School Omron Automation and Safety ONE Counseling & Wellness

OnePeak Medical

Options Counseling and Family Services Optum, a UnitedHealth Group Company

Origami Risk

Orland Park Counselors Orland School District 135 Orthopedic Center of Illinois

OSF Children's Hospital of Illinois

OSF HealthCare System Oshkosh Defense

Outward Bound Costa Rica

Ozark Healthcare P.J. Hoerr, Inc.

PAL Health Technologies and Reditus

Laboratories
Path Inc.
Pearl Companies
Pekin Insurance

Pekin Public School District 108 Penobscot Community Health Care

Pensacola - Sacred Heart

Peoria Academy

Peoria Area Convention & Visitors

Bureau

Peoria County Juvenile Detention Center

Peoria Heights CUSD 325 Peoria Park District

Peoria Public Schools District 150

Peoria Riverfront Museum Peoria Vein Center Pet Food Express PGA Tour

Phoenix Rising Counseling & Guidance

Pillars Community Health Pinckneyville School District Pinellas County Schools

Pippin Dome Sports and Recreation Plano Independent School District

Pleasant Hill School District 69 Pleasant Valley Community School

District - Bettendorf, IA POINTCORE Construction Polygon Composites Technology

Company

Portneuf Medical Center

Post Acute Rehabilitation Physicians

Poultry Science Association Power Construction POWER Engineers, Inc. Praxis Wellness LLC

PricewaterhouseCoopers (PwC)

Prime AE Group, Inc.

Printpack

Produce Pro Software

Professional Therapy Services, Inc. | PTS

ProMedica

Providence St. Vincent Medical Center

PT Solutions Physical Therapy

Qualtrics Quinnox R. Carlson & Sons

Ravinia Festival Association

Real Staffing (US division of SThree plc)

RealityCheck Redwood Logistics Refire Solutions

REI

Renfew Center

rEvolution Marketing LLC

Rheo Engineering

RHM Staffing Solutions

River City Construction, LLC

Rivian Automotive RLI Corporation

Rock Island School District #49 Rock Valley Physical Therapy

Rogers-O'Brien Construction

Rolling Hills Hospital Rosaasen Family Medicine Rosecrance Health Network

Rossi Music

Rowe Elementary School

RSM US LLP RTC, Inc. RubinBrown, LLP

Rush University Medical Center

Ryan Specialty Group Safespeed LLC

Sahm's Hospitality Group Saint Luke's Health System Salt Lake Regional Medical Center Sarah Bush Lincoln Health Center

Sasinfoinc Savvas School of Rock SCL Health

Senator Susie Glowiak Hilton - Illinois General Assembly - DuPage County

Serenity SGS Consulting

Shadow Tech LAB Shelbyville CUSD 4 School District Shepard, Schwartz & Harris LLP

ShipBob

Siemens Corporation Signature MD Silver Cross Hospital Simantel Group

Singing River Health Systems Siteline Interior Carpentry

Skillstorm

Sky Lakes Medical Center Slalom Consulting, LLC

Society of Our Lady of the Trinity

Sound Investment

Spring Dance and Theatre Academy

Springfield Clinic

Springfield Memorial Hospital Springfield Public School District 186

Spruce Health Group SSM St. Mary's Hospital St Petronille Catholic School

St. Damian School

St. Elmo CUSD #202

Stanley Consultants, Inc.

St. Louis County Circuit Court St. Patrick's High School

Star Pediatrics

Starcom

State Farm Insurance

State Senator David Koehler

Stir It Up

Strand Associates, Inc. Stryker Corporation

Suburban Access Without Limits

Suncoast Center, Inc. Swag Golf Company

SWD Inc.

SwedishAmerican Health System

Sweetwater Syndigo

Target Corporation Tate & Lyle

Taylor Regional Hospital

Teaching Assistant Program In France

Team Rehabilitation
Tech USA, LLC
Techtronic Industries

Tempco Electric Heater Corporation

Ten Broeck Healthcare
Tenet Health Central Coast
Tenfold Counseling Group

Tesla Motors Tetra Pak

The Aerospace Corporation
The Center for Kidney Care
The Center for Self-Actualization

The Center for Youth & Family Solutions The Colony Public Safety Dispatch The ENT & Allergy Centers of Texas The Eye Center of Southern Indiana

The Grieve Corporation

The Muny

The Process Recovery Center

THE rAVe Agency
The Salem Group
The Sanneh Foundation

The School District of University City

The Shelby Group
The Silverman Group, Inc.
The Walt Disney Company
The Washington Center

Thresholds

To Write Love On Her Arms Total Quality Logistics | TQL TPC Sawgrass Golf Course Transtecs Corporation Travis County

Travis County
Tremont CUSD 702
TripActions
Trustaff
Turning Point Inc

U of L Health - Jewish Hospital

U.S. Army
U.S. Marine Corps

UF Health Shands Children's Hospital

ULINE

Underwriters Laboratories Inc. United Engineering Inc.

United Regional Health Care System

UnityPoint Health University of California - San Diego University of Chicago Medical Center University of Colorado - Anschutz School of Medicine

University of Illinois College of Medicine Peoria

University of Illinois Medical School University of Maryland Medical Center

University of Michigan Athletics University of Minnesota

University of Missouri Hospital University of Wisconsin - Madison

University of Wyoming Upward Call Counseling Center Usawa Wellness Services USDA Farm Service Agency

V3 Companies of Illinois Ltd. VA Black Hills Health Care

Vaughan Regional Medical Center Versa Press, Inc.

Virtual Energy Solutions

VirtuSense Technologies Vista Applied Solutions Group Visual Comfort & Co. Vonachen Group VoxPop Games

Wald Land Corporation Walgreens Boots Alliance, Inc.

Walmart, Inc.

Washington District 50 Schools Washington University in St. Louis

WCBU 89.9 We Hear You LLC

Weber Innovation Early College WEEK-TV 25 News / Heart of Illinois

ABC

West Central CUSD 235 West Cook YMCA

West Monroe Partners West Texas Medical Associates

WestPoint Financial Group - MassMutual

Midwest WGEM-TV WHAS-TV 11 Whiteraft Group White Willow Events WHRU-LP 101.5

Wichita Falls Youth Symphony

Orchestra

Wintrust Financial Corporation

WMA

WMBD/WYZZ TV - Nexstar

Broadcasting, Inc. Woodward, Inc. World Wide Technology

WT Group

Yinlun TDI LLC Youth Sports Plus

Zurich American Insurance Company

### REGISTERED INTERNSHIPS OF BACCALAUREATE GRADUATES

The Springer Center for Internships administers Bradley's centralized Cooperative Education and Internship Program and oversees students' registration in a co-op/internship course, which includes reflective learning to enhance career-related work experience.

In support of the Bradley University decision to require Experiential Learning for all students, the Smith Career Center and Springer Center for Internships are providing information on *registered* internships. Previously, we provided additional information on reported internships, participation in practica, faculty led research, capstone projects, and study abroad. With the inclusion of the Experiential Learning requirement, this broader classification is less informative as student participation approaches 100%.

### Highlights include:

- 25% (269) of all baccalaureate graduates had a registered internship.
- Baccalaureate graduates *registered* 428 internships with 226 different employers.

#### EMPLOYERS OF BACCALAUREATE GRADUATE REGISTERED INTERNS

309Marketing 360 Yield Center ABC Gabig Advanced CAD/CAM Service Advanced Media Partners **AECOM Hunt AGCO** Corporation AgReliant Genetics LLC Altair Amazon.com, Inc. Ameren Corporation

AmeriHome Mortgage Company, LLC

Amsted Rail, Inc. Antioch Group, Inc. (The) Artists ReEnvisioning Tomorrow

- ART, Inc.

ArtsPartners of Central Illinois, Inc.

Baker Tilly US, LLP Bell Helicopter Big Picture Initiative Blattner Energy, Inc.

Blue Ridge Community Farm Blue West Recording Studios

Boeing

**Bradley University** Cape Cod League Caterpillar Inc.

CBB Transportation Engineers +

Planners **CDW** Change Lab Chicago Dogs

Chicago Shakespeare Theatre

Children's Home Association of Illinois

Children's Home Association of Illinois - Kiefer School

Child's Nature Citigroup Inc. City of Kenosha CL Enterprises

CliftonLarsonAllen LLP Clune Construction Company Clutch Sports Media, LLC

Collins Aerospace Corn Stock Theatre COUNTRY Financial Countryside Barns Darling Authority Deer Valley Resort Dunkin Brands Inc.

East Peoria Tire & Vulcanizing Easterseals Central Illinois Easterseals Timber Pointe

Outdoor Center

Elements Media Networks **Broadcasting LLC** Elevate Trampoline Park Eli Lilly and Company

Ellisville Opera House Historical

Society

enVision Events Inc.

Equinix

Family Justice Resource Center

Finish Line, Inc.

Flahive's Advanced Strength

Training (FAST) Fort Transfer Company Fox Lake Country Club FOX Sports Radio Frank Lloyd Wright Trust Friends of Dave Koehler

Gardner Denver, Inc.

Generac Power Systems, Inc. General Kinematics Corporation

Generate Capital Inc. Gilbane Building Company

Girls Who Code

Gone in 60 Escape Games Goodwill Industries of Central

Illinois, Inc.

Gorenz & Associates Ltd. Greater Peoria Economic **Development Council** Green Zebra Music Greenwood Project GTZ Construction Co.

Habitat for Humanity of Greater

Peoria Area

Heart of Illinois Big Brothers Big

Sisters

Heart of Illinois Special Recreation Association HNI | HON | Allsteel

Hoblit Law

Hu-Friedy Mfg. Co., LLC Hult Center for Healthy Living Hutchison Engineering, Inc. ICF International Inc.

Illinois Mutual Life Insurance Illinois Valley Chamber of

Commerce & Economic

Development Illusion Industries

#### Bradley University First Destination Study 2021-2022 Graduates

Impact Fitness and Lifestyle Pekin Insurance Studio71 Center Peoria Area Chamber of Sunset Ridge Country Club Independence Village Commerce SuperPurposes Jay Goldberg Events & Peoria Area Convention & Sweetwater **TADA** Cognitive Solutions Entertainment Visitors Bureau Peoria Area World Affairs Tattoo Teller Media Group Jewel-Osco Joliet Public Schools District 86 Council Tazewell County Circuit Clerk Jolt Harm Reduction Foundation Peoria Art Guild Tazewell County Health JP Morgan Chase & Co. Peoria Chiefs Baseball Club Department Kathie Talbot Sound Design Tenth House Agency Peoria County Courthouse The Body Project Keith Engineering Design, Inc. Peoria County Juvenile Detention The Bureau of Magic Kidder Music Center Kohl's, Inc. Peoria Grown The Cardinal Nation KPMG, LLP Peoria Innovation Alliance THE rAVe Agency Lack's Beach Service The Walt Disney Company Peoria Mustangs Tri Sci Professions Lake Forest Police Department Peoria Park District Le Fleur Peoria Production Solutions U.S. Air Force Lee & Associates Peoria Public Schools District 150 U.S. Congressman Darin LaHood Lighthearted Entertainment Peoria Riverfront Museum U.S. Dept of Justice / Federal Loud Era Records Peoria Sunday Morning League Bureau of Investigation | FBI Major League Lacrosse Pink Lion Design LLC U.S. Dept. of Agriculture NCAUR Maui Jim, Inc. Pointcore Construction UnityPoint Health - Methodist Menards, Inc. Position Music Hospital Power 92.3 WPWX-FM Mesquite Captive University of Arizona University of Florida Football Michael Page Power Construction University of Illinois at Urbana-Michael's Italian Feast **Precision Planting** Molson Coors Beverage Company PricewaterhouseCoopers (PwC) Champaign Monyok Leadership Professional Therapy Services, University Tees Morris Hospital & Healthcare Inc. | PTS Villaz Dental Centers **OSC** VirtuSense Technologies Quad City Music Guild Vonachen Group Motion Picture Exchange Real Staffing (US division of Voyant Beauty MOXIE Nashville W.D. Boyce Council, Boy Scouts Music City Collective SThree plc) Red Light Management of America MusicMind Group Rheo Engineering NASA (National Aeronautics and Waltz Bros., Inc. River City Construction Space Administration Washington Injury Law **RLI** Corporation Washington University School of Nate's Custom Boats and Roserock Films Medicine Accessories Natural Fiber Welding Rossi Music WCIC Navistar Inc. (International Truck RSM US LLP Wellness House for Living with & Engine Corporation) Rush University Medical Center Cancer **NBCUniversal** Ryan Specialty Group WesleyLife Nine Dots Sargento Foods Wildlife Prairie Park Normal CornBelters Baseball ScribeAmerica Will County - Health Department Willow Knolls Family Dental Club Sherman's Northwestern Mutual Women in Technology Sikich LLP (Formerly Heinold O'Fallon Hoots Banwart, Ltd.) International Onesti Entertainment Corporation Silver Cross Hospital Women's Care Center OSF HealthCare System **SportsHosts** WPNV 106.3FM Radio **OSF Saint Francis Medical Center** State Farm Insurance Wvn-Win Communications **Xactly Corporation** PAL Health Technologies and State Farm Insurance - Smit Shah

Agency

Strategen

Strand Associates, Inc.

Reditus Laboratories

Pearson Automotive Tennis Club

**Pearl Companies** 

Your Total Image Productions

Youth Sports Plus

## REGISTERED INTERNSHIPS TOP EMPLOYERS BY COLLEGE

## Foster College of

#### **Business**

Baccalaureate graduates interned at 58 different employers.

Employers with 2 or more registered interns:

- **Bradley University**
- Caterpillar Inc.
- CliftonLarsonAllen LLP
- Fort Transfer Company
- Kohl's, Inc.
- MOXIE Nashville
- Northwestern Mutual
- Peoria Area Convention & Visitors Bureau
- Peoria Art Guild
- RSM US LLP
- Sikich LLP (Formerly Heinold Banwart, Ltd.)
- THE rAVe Agency

### Slane College of

#### **Communications & Fine Arts**

Baccalaureate graduates interned at 75 different employers.

Employers with 2 or more registered interns:

- 309Marketing
- Artists ReEnvisioning Tomorrow ART, Inc.
- Big Picture Initiative
- **Bradley University**
- Caterpillar Inc.
- **COUNTRY** Financial
- **Darling Authority**
- Greater Peoria Economic Development Council
- Kathie Talbot Sound Design
- Music City Collective
- OSF HealthCare System
- Peoria Area Chamber of Commerce
- **Peoria Production Solutions**
- Position Music
- Vonachen Group
- W.D. Boyce Council, Boy Scouts of America
- Your Total Image Productions

### College of

#### **Education & Health Sciences**

Baccalaureate graduates interned at 31 different employers.

Employers with 2 or more registered interns:

- **Bradley University**
- Hult Center for Healthy Living

- Impact Fitness and Lifestyle Center
- **OSF Saint Francis Medical Center**
- Peoria Area Convention & Visitors Bureau
- Peoria Area World Affairs Council
- Peoria Grown
- The Body Project
- U.S. Air Force
- University of Florida Football

### Caterpillar College of

## **Engineering & Technology**

Baccalaureate graduates interned at 33 different employers.

Employers with 2 or more registered interns:

- Ameren Corporation
- Caterpillar Inc.
- Collins Aerospace
- Gardner Denver, Inc.
- Hu-Friedy Mfg. Co., LLC
- Hutchison Engineering, Inc.
- **Precision Planting**
- Strand Associates, Inc.

#### Liberal Arts & Sciences

Baccalaureate graduates interned at 54 different employers.

Employers with 2 or more registered interns:

- **Bradley University**
- Caterpillar Inc.
- Children's Home Association of Illinois
- Children's Home Association of Illinois Kiefer School
- Goodwill Industries of Central Illinois. Inc.
- Greater Peoria Economic Development Council
- Heart of Illinois Big Brothers Big Sisters
- Illinois Mutual Life Insurance
- Joliet Public Schools District 86
- Mesquite Captive
- Michael Page
- OSF HealthCare System
- PAL Health Technologies and Reditus Laboratories
- **RLI** Corporation
- ScribeAmerica
- Sherman's
- The Body Project
- U.S. Dept. of Agriculture NCAUR

## **EMPLOYERS RECRUITING VIRTUALLY & ON CAMPUS 2021-2022**

Activity	Number of Employers
AJF = After Job Fair Interviews	9
CE = Career Event	73
FJF = Fall Job & Internship Fair	176
HPF = Health Professions Career Fair	30
IP = Industry Panel	1
IS = Information Session	6
OCI = On Campus Interviews	6
OH = Office Hours	2
PF = Part-Time Employment Expo	78
SJF = Spring Job & Internship Fair	160
Total Ur	duplicated 371

The following list includes employers who recruited virtually and participated in events.

Employer	Activity
309 Marketing	CE
Actalent	SJF
ADM	FJF
Advanced Medical Transport of Central Illinois	FJF HPF
Advanced Technology Services	SJF
Aldridge	CE, FJF
All American Exterior Solutions	FJF
All Points Public Relations	SJF
Allegion	FJF
Allendale Association	FJF
Andersen	FJF, SJF
Apostolic Christian Skylines	PF
Aptitive	FJF
Aramark	PF, SJF
Arc Design Resources, Inc.	FJF
ARi	FJF, SJF
Artists ReEnvisioning Tomorrow (ART, Inc.)	PF
Athletico	CE, HPF
ATI Physical Therapy	HPF
Atkore	FJF
AutonomouStuff/Hexagon	CE
Auto-Owners Insurance Company	CE, FJF, SJF
AutoZone	PF
Avanti's Ristorantes	PF
Avionos, LLC	AJFI, FJF

Employer	Activity
Baker Tilly Virchow Krause, LLP	CE, FJF, OCI
Bankers Life & Casualty	CE
Bass Pro Shops	PF
Bastian Solutions	SJF
Bath Planet	PF
Belcan, LLC	SJF
BJC HealthCare	FJF, SJF
BKD	CE
BLA, Inc.	FJF
Black & Veatch	CE
Blattner Energy	FJF
Blue Cross and Blue Shield Plans in Illinois, Montana, New Mexico, Oklahoma, & Texas	CE, SJF
BlueGrace Logistics	SJF
Boost Mobile	PF
BorgWarner	SJF
Bradley University - America Reads	PF
Bradley University - Athletics	PF
Bradley University - Bradley Fund	PF
Bradley University - Campus Recreation Facilities - Renaissance Coliseum	PF
Bradley University - Campus Recreation: Programs	PF
Bradley University - Center for Legal Studies	PF
Bradley University - College of Education and Health Sciences	PF
Bradley University - Continuing Education	PF
Bradley University - Cullom-Davis Library	PF
Bradley University - Cultural Events Box Office	PF
Bradley University - Custodial Services	PF
Bradley University - Department of Information Security	PF
Bradley University - Department of Music	PF
Bradley University - Division of Diversity, Equity and Inclusion	PF
Bradley University - Event Services	PF
Bradley University - Health Professions Advising Center	PF
Bradley University - Office of Marketing and Communications	PF
Bradley University - Office of Residential Living	PF
Bradley University - Parking Department	PF
Bradley University - Police Department	PF
Bradley University - Smith Career Center	PF
Bradley University - Student Activities Office	PF
Bradley University - Student Support Services: Academic Success Center	PF
Bradley University - Student Support Services: International Student Services	PF
Bradley University - Student Support Services: Office of Orientation & Advisement	PF
Bradley University - Student Support Services: Wellness	PF

Employer	Activity
Bradley University - The Scout	PF
Bridgeway	FJF
BTD Manufacturing	SJF
Busey	FJF, SJF
Bushwhacker	PF
C.O.R.E. Fitness and Boxing Club	PF
California Department of Tax & Fee Administration	SJF
Camp of Champions USA (COCUSA)	FJF, SJF
Camping World	CE
Caterpillar Inc.	CE, FJF, OCI, SJF
CEFCU	CE, FJF, SJF
Center for Prevention of Abuse	CE, HPF
Central School District #51	CE
Chastain & Associates LLC	FJF, SJF
Chestnut Health Systems	HPF, SJF
Chicago Police Department	FJF
Chick-fil-A East Peoria	PF
Chick-fil-A Peoria	PF
Chico's FAS, Inc.	PF
Children's Home + Aid	FJF, SJF
Children's Home Association of Illinois	FJF, SJF
Christopher B. Burke Engineering, Ltd.	FJF, SJF
Christopher Glass & Aluminum, Inc.	FJF
CIT Trucks	FJF, SJF
City of Bloomington	FJF, SJF
City of Peoria	FJF
City Year	FJF, SJF
CliftonLarsonAllen LLP	AJFI, FJF
Clune Construction Company	FJF
Code Ninjas	PF
Colin Powell Middle School	CE
College Nannies + Sitters + Tutors	PF
Comfort Keepers	HPF, PF
Comprehensive Rehab, Inc.	HPF
Cotter Consulting	FJF, SJF
Country Financial	FJF, SJF
Crawford, Murphy & Tilly, Inc. (CMT)	FJF, SJF
Cutco/Vector Marketing Corporation	PF
D.R. Horton, Inc.	FJF, SJF
David Vaughan Investments, LLC	FJF
Daymon	SJF

Employer	Activity
Dayton Freight Lines, Inc.	FJF, PF, SJF
Decatur Police Department	FJF
Development Solutions, Inc.	SJF
Dewberry	SJF
Dot Foods	CE, FJF
Dr. Gillian Battino for State Treasurer	FJF
Dubak Electrical Group	AJFI, SJF
Dunlap Community Unit School District 323	CE
DuPage County Sheriff's Office	FJF
DXC Technology	FJF
Eaton Corporation	CE, FJF, SJF
Echo Global Logistics	FJF, SJF
El Zarape	PF
Eli Lilly and Company	FJF
Engineering Resource Associates, Inc.	CE
ENTEC Services, Inc.	FJF, SJF
Enterprise Rent-A-Car	AJFI, CE, FJF, SJF
EP!C   Empowering People !nspiring Capabilities	FJF, PF, SJF
Epic	FJF, SJF
Equinix	SJF
Equitable Advisors	FJF, IP, SJF
Eriksson Engineering Associates, Ltd.	FJF
Executive Construction Inc.	FJF, SJF
Express Employment Professionals	PF
F.E. Moran Group of Companies	CE, FJF, SJF
F.H. Paschen	FJF, SJF
FamilyCore	FJF
Farnsworth Group, Inc.	FJF, SJF
Fastenal Company	CE, FJF, PF, SJF
FedEx Ground	PF
Fehr Graham Engineering & Environmental	FJF, SJF
FHN	HPF
Fidelity On-Call, Ltd.	HPF
Fisher Investments	IS
Float	FJF
Fortress Bank	PF
FORVIS	FJF
FOX Rehabilitation	HPF
Fresenius Kidney Care	CE, HPF
GAM Enterprises, Inc.	SJF
General Kinematics Corporation	FJF

Employer	Activity
Generation Esports	CE
George Allen Construction Co.	FJF
Gilbane Building Company	FJF
Girl Scouts of Central Illinois	HPF, SJF
Glass Solutions, Inc.	SJF
GoodJava	SJF
Goodwill Industries of Central Illinois, Inc.	FJF, PF
Gorbold Behavioral Consulting	FJF
Gordon, Stockman & Waugh.P.C.	SJF
Gorenz and Associates, Ltd.	FJF
Granite	FJF
Graycor Inc.	FJF, SJF
Greater Peoria Economic Development Council	SJF
Greater Peoria Family YMCA	FJF, PF, SJF
Greenfield Contractors LLC	SJF
Habitat for Humanity Greater Peoria Area	FJF
Hanson Professional Services Inc.	FJF
Harmon Inc.	FJF, OCI, SJF
HDR, Inc.	CE
Heartland Bank & Trust Company	PF
Heartland Health Services	FJF, HPF
Helios Construction Services	FJF
Heritage Operations Group	HPF
HGS	FJF, SJF
Hire A Housewife	PF
HMG Engineers, Inc.	SJF
HNI   HON   Allsteeel	AJFI, CE, FJF, SJF
Hospital Sisters Health System (HSHS)	HPF, SJF
Huen Electric, Inc.	FJF
Hughes Media Group	CE
Hunter Engineering Company	SJF
Hy-Vee, Inc.	PF
i3 Broadband	SJF
ICC Group	FJF, SJF
Illinois Department of Children & Family Services (DCFS)	FJF, HPF, SJF
Illinois Department of Corrections	FJF, SJF
Illinois Department of Human Services	FJF
Illinois Department of Natural Resources / Office of Water Resources	FJF, SJF
Illinois Department of Revenue	SJF
Illinois Department of Transportation	FJF, SJF
Illinois Environmental Protection Agency	FJF

Employer	Activity
Illinois Mutual	SJF
Illinois Student Assistance Commission	FJF, SJF
Illinois Valley Central Unit (IVC) District 321	CE
IMEG Corp	CE, FJF, SJF
Ingersoll Rand	FJF
Internal Revenue Service (IRS)	FJF
International Health Management Associates	CE
Ivy Rehab	HPF
J.A. Watts	SJF
James McHugh Construction, Co.	SJF
Jeff Burtis State Farm	FJF
Jewel-Osco	FJF, SJF
Jimmy John's	PF
Jockey International, Inc.	SJF
John Keno & Company, Inc.	FJF, SJF
JP Morgan Chase & Co.	IS
Jtec Industries, Inc.	FJF, SJF
Junior Achievement of Central Illinois	SJF
Kelly Glass, Inc.	FJF, SJF
Kerber, Eck & Braeckel  KEB	CE, FJF
Kindred Healthcare, Inc.	HPF
Kirby Risk Corporation	SJF
Komatsu	CE
Konecranes	SJF
Kumon Math and Reading of Peoria	PF
L&T Technology Services	CE, FJF, SJF
Lawrence Hall	FJF, SJF
Lendlease	FJF
Lettuce Entertain You Enterprises (LEYE Restaurants)	CE
Liberty Steel USA	FJF
Lochmueller Group	FJF, SJF
Lorig Construction Company	CE, SJF
LSS - Lutheran Hillside Village	PF
LumiSource, LLC	FJF
Lutheran Social Services of Illinois	FJF
MacLean-Fogg	FJF
Manhard Consulting, Ltd.	FJF
Marine Corps Officer Programs - Illinois	FJF, SJF
Martin Hood	FJF
Maui Jim, Inc.	CE, SJF
Maurer-Stutz, Inc	CE, FJF

Employer	Activity
Maurices	PF
McCarthy Building Companies, Inc.	FJF
Memorial Health System - Springfield, IL	CE, HPF, SJF
mHub Chicago	FJF
Michuda Construction Inc.	CE, FJF, SJF
Microsoft Corp.	CE
Midwest Communications, Inc.	PF, SJF
Milliman	IS
Milwaukee Tool	CE, FJF, IS, SJF
Missouri Department of Transportation	FJF, SJF
Modern Woodmen of America	FJF
Morton Buildings, Inc.	FJF, SJF
Morton Industries	SJF
Mowery & Schoenfeld	FJF
MSA Professional Services	FJF
Mueller Water Products	FJF, SJF
Music City Collective	SJF
National Youth Advocate Program	FJF
Natural Fiber Welding	AJFI, CE, FJF, SJF
Nestle PURINA PetCare Company	CE
New Hudson Facades, LLC	FJF, SJF
NorthStar Medical Radioisotopes	FJF
Northwestern Medicine	CE, HPF
Northwestern Mutual - Greater Peoria	FJF, SJF
Northwestern Mutual-Chicagoland	CE, FJF, SJF
NTN Bearing	OCI
Oak Grove School District 68	CE
Office of the Comptroller of the Currency	FJF, SJF
Office of the U S Attorneys-Illinois, Central	PF
OSF Healthcare Jump Trading Simulation and Education Center	CE
OSF HealthCare System	CE, FJF, HPF, PF, SJF
O'Shea Builders	CE, FJF, SJF
PAL Health Technologies and Reditus Laboratories	PF
Path Inc.	ОН
Paylocity	SJF
Peace Corps	CE, FJF, IS
Pekin Area Chamber of Commerce	SJF
Pekin Community High School District #303	CE
Pekin Insurance	CE, FJF, SJF
Peoria Academy	PF
Peoria Area Chamber Of Commerce	CE, FJF, SJF

Employer	Activity
Peoria Art Guild	PF
Peoria County Government	FJF, SJF
Peoria Park District	FJF, SJF
Peoria Public School District 150	CE
Peoria Riverfront Museum	PF, SJF
Philippi-Hagenbuch, Inc	SJF
Pinnacle Actuarial Resources, Inc.	FJF
Plote Construction Inc.	SJF
POINTCORE Construction	FJF, SJF
Porte Brown LLC	CE, FJF
Power Construction Company, LLC	AJFI, FJF
Precision Planting	FJF
Produce Pro Software	AJFI, CE, FJF, SJF
Professional Therapy Services, Inc.   PTS	HPF
Radio Flyer	CE, FJF
Red Hat Enterprises (Gone in 60 Escape Games & Gone Axe Throwing)	PF
RehabVisions	HPF
Rheo Engineering	CE, FJF
River City Construction, L.L.C.	FJF, SJF
Riverside Medical Center	CE, FJF
RLI Corp.	CE, FJF, SJF
ROHN Products, LLC	FJF, SJF
Ronald McDonald House Charities of Central Illinois	PF
Ross University School of Medicine	HPF
Roundy Middle School	CE
RSM US LLP	CE, FJF, SJF
RubinBrown LLP	FJF
ScribeAmerica	PF
SE3 LLC	SJF
Shambaugh & Son	FJF
Shepard Schwartz & Harris LLP	FJF
Sherwin-Williams Company	FJF, SJF
Shirley Ryan Ability Lab	CE
Shive-Hattery	SJF
Sikich LLP	FJF, SJF
Spice Hospitality	FJF, PF
Springfield Electric Supply Company	SJF
Stark County School District 100	CE
State Farm Insurance	CE, FJF
Stephen Ministries	FJF, SJF
Strand Associates	OCI

Employer	Activity
SWD Inc	SJF
Sylvan Learning Center	PF
Target	FJF, FSJF
Teach for America	IS
Team Rehabilitation	HPF
TERRA Engineering	SJF
That Guy's Secret	FJF
The Center for Youth & Family Solutions	FJF, HPF, SJF
The Hill Group	SJF
The Unique Twist	PF
The Weitz Company	FJF
Thomas Engineering Group, LLC	FJF
Timber Pointe Outdoor Center (of Easterseals Central Illinois)	SJF
T-Mobile	PF
Topel Forman	CE. FJF, SJF
TRANSLAND ENGINEERING GROUP, LLC	SJF
TranSystems	CE, FJF
Tri-County Urban League	SJF
Turner Construction Company	SJF
Two Men and a Truck	SJF
U.S. Army Reserve	ОН
U.S. Navy	FJF, PF, SJF
Uftring Auto Group	SJF
Uline	CE, SJF
UNITED INSULATED STRUCTURES CORP.	AJFI, FJF
UnityPoint Health	HPF
University of Illinois Springfield	FJF, SJF
UpField Group	SJF
Upstream Rehabilitation	HPF
US Army Corps of Engineers - Rock Island District	FJF, SJF
US Army Recruiting Center Peoria Illinois	SJF
US Foods	CE
Vactor Mfg. Inc.	SJF
Vector Marketing	SJF
Vequity	FJF
Versa Press	FJF
Vestolit	CE, FJF
VirtuSense Technologies	CE, PF, SJF
Visiting Angels of Peoria IL	HPF
Vivint	SJF
VIVO	SJF

Employer	Activity
Vonachen Group	PF
W.B. Olson, Inc.	FJF
W.D. Boyce Council - Boy Scouts of America	SJF
W.E. O'Neil Construction Co.	FJF
Walter Granger - Independent Consultant	CE
WCBU 89.9	PF
Wells and Wells Construction	FJF, SJF
Western Specialty Contractors	SJF
Wexford Health Sources, Inc.	HPF
WHBF TV/KLJB TV	FJF, SJF
Wight & Company	FJF
Wildlife Prairie Park	SJF
Willett, Hofmann & Associates, Inc.	OCI, SJF
William Charles	FJF
Wisconsin Department of Transportation	FJF, SJF
WMBD/WYZZ TV - Nexstar Broadcasting, Inc.	FJF, SJF
Yezek & Sons LLC	SJF
Zintellect   ORAU and Oak Ridge Institute for Science and Education (ORISE)	IS

#### COLLEGES AND UNIVERSITIES OF ALL GRADUATES CONTINUING EDUCATION

Arizona State University

Aurora University

**Bradley University** 

Capella University

Chamberlain College of Nursing

Clemson University

Dallas Theological Seminary

DePaul University

DesignLab

Erikson Institute

Florida State University

Focal Point School

George Washington University

Georgia Institute of Technology

Illinois State University

Indiana University Maurer School of Law

Indiana University--Bloomington

Indiana University-Purdue University--

Indianapolis

Kent State University

Lewis University

Loyola University Chicago

Maryville University of St. Louis

Miami University--Oxford

Michigan State University

Midwest Technical Institute--Springfield

Midwestern University

New England College of Optometry

New York University

Northeastern University

Northern Arizona University

Northern Illinois University

Northwestern University

Ohio University

Purdue University--West Lafayette

Rosalind Franklin University of Medicine and

Science

Saint Louis University

Southern Illinois University--Carbondale

Southern Illinois University--Edwardsville

Southern Methodist University

St. Xavier University

The Chicago School of Professional Psychology

University of Arkansas

University of Central Missouri

University of Chicago

University of Denver

University of Detroit Mercy

University of Illinois School of Medicine at

Rockford

University of Illinois--Chicago

University of Illinois--Springfield

University of Illinois--Urbana-Champaign

University of Missouri--St. Louis

University of Pennsylvania

University of South Carolina

University of Texas--Austin

University of the Cumberlands

University of Virginia

University of Wisconsin--Green Bay

University of Wisconsin--Madison

Valparaiso University

Washington University in St. Louis

Western Governors University

Western Illinois University--Quad Cities

Western Michigan University

William Carey University